

# MATHEMATICAL & PHYSICAL DATA, EQUATIONS & RULES OF THUMB

- COMPREHENSIVE COVERAGE OF TOPICS, FROM GENERAL MATHEMATICS TO APPLIED ENGINEERING
- SIMPLE, EASY-TO-FOLLOW ORGANIZATION
- AN IDEAL RESEARCH COMPANION

STAN GIBILISCO

Mathematical and Physical Data, Equations, and Rules of Thumb

# Mathematical and Physical Data, Equations, and Rules of Thumb

Stan Gibilisco

#### McGraw-Hill



#### A Division of The **McGraw·Hill** Companies

Copyright © 2001 by The McGraw-Hill Companies. All rights reserved. Manufactured in the United States of America. Except as permitted under the United States Copyright Act of 1976, no part of this publication may be reproduced or distributed in any form or by any means, or stored in a database or retrieval system, without the prior written permission of the publisher.

0-07-139539-3

The material in this eBook also appears in the print version of this title: 0-07-136148-0.

All trademarks are trademarks of their respective owners. Rather than put a trademark symbol after every occurrence of a trademarked name, we use names in an editorial fashion only, and to the benefit of the trademark owner, with no intention of infringement of the trademark. Where such designations appear in this book, they have been printed with initial caps.

McGraw-Hill eBooks are available at special quantity discounts to use as premiums and sales promotions, or for use in corporate training programs. For more information, please contact George Hoare, Special Sales, at george\_hoare@mcgraw-hill.com or (212) 904-4069.

#### TERMS OF USE

This is a copyrighted work and The McGraw-Hill Companies, Inc. ("McGraw-Hill") and its licensors reserve all rights in and to the work. Use of this work is subject to these terms. Except as permitted under the Copyright Act of 1976 and the right to store and retrieve one copy of the work, you may not decompile, disassemble, reverse engineer, reproduce, modify, create derivative works based upon, transmit, distribute, disseminate, sell, publish or sublicense the work or any part of it without McGraw-Hill's prior consent. You may use the work for your own noncommercial and personal use; any other use of the work is strictly prohibited. Your right to use the work may be terminated if you fail to comply with these terms.

THE WORK IS PROVIDED "AS IS". McGRAW-HILL AND ITS LICENSORS MAKE NO GUAR-ANTEES OR WARRANTIES AS TO THE ACCURACY, ADEQUACY OR COMPLETENESS OF OR RESULTS TO BE OBTAINED FROM USING THE WORK, INCLUDING ANY INFORMA-TION THAT CAN BE ACCESSED THROUGH THE WORK VIA HYPERLINK OR OTHERWISE, AND EXPRESSLY DISCLAIM ANY WARRANTY, EXPRESS OR IMPLIED, INCLUDING BUT NOT LIMITED TO IMPLIED WARRANTIES OF MERCHANTABILITY OR FITNESS FOR A PARTICULAR PURPOSE. McGraw-Hill and its licensors do not warrant or guarantee that the functions contained in the work will meet your requirements or that its operation will be uninterrupted or error free. Neither McGraw-Hill nor its licensors shall be liable to you or anyone else for any inaccuracy, error or omission, regardless of cause, in the work or for any damages resulting therefrom. McGraw-Hill has no responsibility for the content of any information accessed through the work. Under no circumstances shall McGraw-Hill and/or its licensors be liable for any indirect, incidental, special, punitive, consequential or similar damages that result from the use of or inability to use the work, even if any of them has been advised of the possibility of such damages. This limitation of liability shall apply to any claim or cause whatsoever whether such claim or cause arises in contract, tort or otherwise.

DOI: 10.1036/0071395393

To Tony, and Samuel, and Tim from Uncle Stan

# **Contents**

Preface	хi	
Acknowle	edaments	xiii

Chapter 1. Algebra, Functions, Graphs, and Vectors	1
Sets	3
Denumerable Number Sets	6
Non-denumerable Number Sets	12
Properties of Operations	21
Miscellaneous Principles	23
Inequalities	32
Simple Equations	35
Simultaneous Linear Equations	38
The Cartesian Plane	44
The Polar Plane	57
Other Coordinate Systems	64
Vector Algebra	78
Chapter 2. Geometry, Trigonometry, Logarithms, and Exponential Functions	99
	101
Principles of Geometry Formulas for Plane Figures	118
Formulas for Solids	130
Circular Functions	139
Circular I directions  Circular Identities	149
Hyperbolic Functions	161
Hyperbolic Identities	169
Logarithms	174
Exponential Functions	180
Chapter 3. Applied Mathematics, Calculus, and Differential Equations	187
Scientific Notation	189
Boolean Algebra	195

#### viii Contents

Propositional Logic	200
Sequences and Series	204
Scalar Differentiation	218
Vector Differentiation	230
Scalar Integration	234
Vector Integration	240
Differential Equations	244
Probability	249
Chapter 4. Electricity, Electronics, and Communications	261
Direct Current	263
Alternating Current	273
Magnetism, Inductors, and Transformers	286
Resonance, Filters, and Noise	292
Semiconductor Diodes	306
Bipolar Transistors	308
Field-effect Transistors	315
Electron Tubes	318
Electromagnetic Fields	326
RF Transmission Lines	327
Antennas	335 339
Bridge Circuits Null Networks	339
Chapter 5. Physical and Chemical Data	347
•	
Units	349
Classical Mechanics	358
Fluidics and Thermodynamics	376
Waves and Optics	387
Relativistic and Atomic Physics	403
Chemical Elements Chemical Compounds and Mixtures	410 460
Chemical Compounds and Mixtures	400
Chapter 6. Data Tables	471
Prefix Multipliers	478
SI Unit Conversions	479
Electrical Unit Conversions	480
Magnetic Unit Conversions	482
Miscellaneous Unit Conversions	483
Constants	485
Chemical Symbols and Atomic Numbers	486
Derivatives	489
Indefinite Integrals	490
Fourier Transforms	496
Fourier Transforms	497

	Contents	ix
Orthogonal Polynomials		499
Laplace Transforms		500
Lowercase Greek Alphabet		503
Uppercase Greek Alphabet		505
General Mathematical Symbols		506
Number Conversion		511
Flip-flops		516
Logic Gates		517
Wire Gauge		518
Current-carrying Capacity		520
Resistivity		521
Permeability		521
Solder Data		522
Radio Spectrum		522
Schematic Symbols		523
TV Broadcast Channels		536
Q Signals		538
Ten-code Signals		541
Morse Code		549
Phonetic Alphabet		550
Time Conversion		551
Suggested Additional References		553
Index		555

### **Preface**

This is a comprehensive sourcebook of definitions, formulas, units, constants, symbols, conversion factors, and miscellaneous data for use by engineers, technicians, hobbyists, and students. Some information is provided in the fields of mathematics, physics, and chemistry. Lists of symbols are included.

Every effort has been made to arrange the material in a logical manner, and to portray the information in concise but fairly rigorous terms. Special attention has been given to the index. It was composed with the goal of making it as easy as possible for you to locate specific definitions, formulas, and data.

Feedback concerning this edition is welcome, and suggestions for future editions are encouraged.

Stan Gibilisco

# **Acknowledgments**

I extend thanks to Dr. Emma Previato, Professor of Mathematics and Statistics at Boston University, for her help in proofreading the pure mathematics sections.

Illustrations were generated with *CorelDRAW*. Some clip art is courtesy of Corel Corporation, 1600 Carling Avenue, Ottawa, Ontario, Canada K1Z 8R7.

Mathematical and Physical Data, Equations, and Rules of Thumb

Chapter

1

# Algebra, Functions, Graphs, and Vectors

This chapter contains data pertaining to sets, functions, arithmetic, real-number algebra, complex-number algebra, coordinate systems, graphs, and vector algebra.

#### Sets

A *set* is a collection or group of definable unique *elements* or *members*. Set elements commonly include:

- Points on a line
- Instants in time
- Coordinates in a plane
- Coordinates in space
- Coordinates on a display
- Curves on a graph or display
- Physical objects
- Chemical elements
- Digital logic states
- Locations in memory or storage
- Data bits, bytes, or characters
- Subscribers to a network

#### 4 Chapter One

If an element a is contained in a set A, then this fact is written as:

$$a \in A$$

#### Set intersection

The *intersection* of two sets A and B, written  $A \cap B$ , is the set C such that the following statement is true for every element x:

$$x \in \mathbf{C} \leftrightarrow x \in \mathbf{A}$$
 and  $x \in \mathbf{B}$ 

#### Set union

The *union* of two sets A and B, written  $A \cup B$ , is the set C such that the following statement is true for every element x:

$$x \in \mathbf{C} \leftrightarrow x \in \mathbf{A} \text{ or } x \in \mathbf{B}$$

#### Subsets

A set A is a *subset* of a set B, written  $A \subseteq B$ , if and only if the following holds true:

$$x \in A \rightarrow x \in B$$

#### **Proper subsets**

A set A is a *proper subset* of a set B, written  $A \subset B$ , if and only if both the following hold true:

$$x \in \mathbf{A} \to x \in \mathbf{B}$$

$$A \neq B$$

#### Disjoint sets

Two sets A and B are *disjoint* if and only if all three of the following conditions are met:

$$\mathbf{A} \neq \emptyset$$

$$\mathbf{B} \neq \emptyset$$

$$\mathbf{A} \cap \mathbf{B} = \emptyset$$

where  $\emptyset$  denotes the *empty set*, also called the *null set*.

#### Coincident sets

Two non-empty sets A and B are *coincident* if and only if, for all elements x:

$$x \in \mathbf{A} \leftrightarrow x \in \mathbf{B}$$

#### Cardinality

The *cardinality* of a set is defined as the number of elements in the set. The null set has cardinality zero. The set of people in a city, stars in a galaxy, or atoms in the observable universe has finite cardinality.

Most commonly used number sets have infinite cardinality. Some number sets have cardinality that is denumerable; such a set can be completely defined in terms of a sequence, even though there might be infinitely many elements in the set. Some infinite number sets have non-denumerable cardinality; such a set cannot be completely defined in terms of a sequence.

#### One-one function

Let A and B be two non-empty sets. Suppose that for every member of A, a function f assigns some member of B. Let  $a_1$  and  $a_2$  be members of A. Let  $b_1$  and  $b_2$  be members of B, such that f assigns  $f(a_1) = b_1$  and  $f(a_2) = b_2$ . Then f is a *one-one function* if and only if:

$$a_1 \neq a_2 \rightarrow b_1 \neq b_2$$

#### **Onto function**

A function f from set A to set B is an *onto function* if and only if:

$$b \in \mathbf{B} \to f(a) = b$$
 for some  $a \in \mathbf{A}$ 

#### One-to-one correspondence

A function f from set A to set B is a *one-to-one correspondence*, also known as a *bijection*, if and only if f is both one-one and onto.

#### Domain and range

Let f be a function from set A to set B. Let A' be the set of all elements a in A for which there is a corresponding element b in B. Then A' is called the *domain* of f.

Let f be a function from set A to set B. Let B' be the set of all elements b in B for which there is a corresponding element a in A. Then B' is called the range of f.

#### Continuity

A function f is *continuous* if and only if, for every point a in the domain A' and for every point b = f(a) in the range B', f(x) approaches b as x approaches a. If this requirement is not met for every point a in A', then the function f is discontinuous, and each point or value  $a_d$  in A' for which the requirement is not met is called a discontinuity.

#### **Denumerable Number Sets**

*Numbers* are abstract expressions of physical or mathematical quantity, extent, or magnitude. Mathematicians define numbers in terms of set cardinality. *Numerals* are the written symbols that are mutually agreed upon to represent numbers.

#### Natural numbers

The *natural numbers*, also called the *whole numbers* or *counting numbers*, are built up from a starting point of zero. Zero is defined as the null set  $\emptyset$ . On this basis:

$$0 = \emptyset$$

$$1 = \{\emptyset\}$$

$$2 = \{0, 1\} = \{\emptyset, \{\emptyset\}\}$$

$$3 = \{0, 1, 2\} = \{\emptyset, \{\emptyset\}, \{\emptyset\}, \{\emptyset\}\}\}$$

$$\downarrow$$
Etc.

The set of natural numbers is denoted N, and is commonly expressed as:

$$N = \{0, 1, 2, 3, ..., n, ...\}$$

In some instances, zero is not included, so the set of natural numbers is defined as:

$$N = \{1, 2, 3, 4, ..., n, ...\}$$

Natural numbers can be expressed as points along a geometric ray or half-line, where quantity is directly proportional to displacement (Fig. 1.1).

#### **Decimal numbers**

The decimal number system is also called modulo 10, base 10, or radix 10. Digits are representable by the set  $\{0, 1, 2, 3, 4, 5, 6, 7, 8, 9\}$ . The digit immediately to the left of the radix point is multiplied by  $10^0$ , or 1. The next digit to the left is multiplied by  $10^1$ , or 10. The power of 10 increases as you move further to the left. The first digit to the right of the radix point is multiplied by a factor of  $10^{-1}$ , or 1/10. The next digit to the right is multiplied by  $10^{-2}$ , or 1/100. This continues as you go further to the right. Once the process of multiplying each digit is completed, the resulting values are added. This is what is represented when you write a decimal number. For example,

$$2704.53816 = 2 \times 10^{3} + 7 \times 10^{2} + 0 \times 10^{1} + 4 \times 10^{0}$$

$$+ 5 \times 10^{-1} + 3 \times 10^{-2} + 8 \times 10^{-3} + 1 \times 10^{-4} + 6 \times 10^{-5}$$

$$0 + 1 + 2 + 3 + 4 + 5 + 6 + 7 + 8 + 9$$

Figure 1.1 The natural numbers can be depicted as points on a ray.

#### **Binary numbers**

The binary number system is a method of expressing numbers using only the digits 0 and 1. It is sometimes called base 2, radix 2, or modulo 2. The digit immediately to the left of the radix point is the "ones" digit. The next digit to the left is a "twos" digit; after that comes the "fours" digit. Moving further to the left, the digits represent 8, 16, 32, 64, etc., doubling every time. To the right of the radix point, the value of each digit is cut in half again and again, that is, 1/2, 1/4, 1/8, 1/16, 1/32, 1/64, etc.

Consider an example using the decimal number 94:

$$94 = (4 \times 10^0) + (9 \times 10^1)$$

In the binary number system the breakdown is:

$$10111110 = 0 \times 2^{0} + 1 \times 2^{1} + 1 \times 2^{2}$$
  
+ 1 \times 2^{3} + 1 \times 2^{4} + 0 \times 2^{5} + 1 \times 2^{6}

When you work with a computer or calculator, you give it a decimal number that is converted into binary form. The computer or calculator does its operations with zeros and ones. When the process is complete, the machine converts the result back into decimal form for display.

#### Octal and hexadecimal numbers

Another numbering scheme is the *octal number system*, which has eight symbols, or  $2^3$ . Every digit is an element of the set  $\{0, 1, 2, 3, 4, 5, 6, 7\}$ . Counting thus proceeds from 7 directly to 10, from 77 directly to 100, etc.

Yet another scheme, commonly used in computer practice, is the *hexadecimal number system*, so named because it has 16 symbols, or 2<sup>4</sup>. These digits are the usual 0 through 9 plus six more, represented by A through F, the first six letters of the alphabet. The digit set is {0, 1, 2, 3, 4, 5, 6, 7, 8, 9, A, B, C, D, E, F}.

#### Integers

The set of natural numbers can be duplicated and inverted to form an identical, mirror-image set:

$$-N = \{0, -1, -2, -3, ..., -n, ...\}$$

The union of this set with the set of natural numbers produces the set of integers, commonly denoted Z:

$$m{Z} = m{N} \cup -m{N}$$

$$= \{..., -n, ..., -2, -1, 0, 1, 2, ..., n, ...\}$$

Integers can be expressed as points along a line, where quantity is directly proportional to displacement (Fig. 1.2). In the illustration, integers correspond to points where hash marks cross the line. The set of natural numbers is a proper subset of the set of integers:

$$N \subset Z$$

For any number a, if  $a \in \mathbb{N}$ , then  $a \in \mathbb{Z}$ . This is formally written:

$$\forall a: a \in \mathbf{N} \rightarrow a \in \mathbf{Z}$$

The converse of this is not true. There are elements of Z (namely, the negative integers) that are not elements of N.

#### **Operations with integers**

Several arithmetic operations are defined for pairs of integers. The basic operations include *addition*, *subtraction*, *multiplication*, *division*, and *exponentiation*.

Addition is symbolized by a cross or plus sign (+). The result of this operation is a sum. On the number line of Fig. 1.2, sums are depicted by moving to the right. For example, to illustrate the fact that -2 + 5 = 3, start at the point corresponding to -2, then move to the right 5 units, ending up at the point corresponding to 3. In general, to illustrate a + b = c, start at the point corresponding to a, then move to the right b units, ending up at the point corresponding to c.

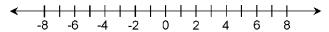


Figure 1.2 The integers can be depicted as points on a horizontal line.

Subtraction is symbolized by a dash (-). The result of this operation is a *difference*. On the number line of Fig. 1.2, differences are depicted by moving to the left. For example, to illustrate the fact that 3-5=-2, start at the point corresponding to 3, then move to the left 5 units, ending up at the point corresponding to -2. In general, to illustrate a-b=c, start at the point corresponding to a, then move to the left b units, ending up at the point corresponding to c.

Multiplication is symbolized by a tilted cross  $(\times)$ , a small dot  $(\cdot)$ , or sometimes in the case of variables, by listing the numbers one after the other (for example, ab). Occasionally an asterisk (\*) is used. The result of this operation is a product. On the number line of Fig. 1.2, products are depicted by moving away from the zero point, or origin, either toward the left or toward the right depending on the signs of the numbers involved. To illustrate  $a \times b = c$ , start at the origin, then move away from the origin a units b times. If a and b are both positive or both negative, move toward the right; if a and b have opposite sign, move toward the left. The finishing point corresponds to c.

The preceding three operations are closed over the set of integers. This means that if a and b are integers, then a + b, a - b, and  $a \times b$  are integers.

Division, also called the *ratio operation*, is symbolized by a forward slash (/) or a dash with dots above and below ( $\div$ ). Occasionally it is symbolized by a colon (:). The result of this operation is a *quotient* or *ratio*. On the number line of Fig. 1.2, quotients are depicted by moving in toward the zero point, or *origin*, either toward the left or toward the right depending on the signs of the numbers involved. To illustrate a/b = c, it is easiest to envision the product  $b \times c = a$  performed "backwards." But division, unlike addition, subtraction, or multiplication, is not closed over the set of integers. If a and b are integers, then a/b might be an integer, but this is not necessarily the case. The ratio operation gives rise to a more inclusive, but still denumerable, set of numbers. The quotient a/b is not defined if b = 0.

Exponentiation, also called *raising to a power*, is symbolized by a superscript numeral. The result of this operation is known as a *power*. If a is an integer and b is a positive integer, then  $a^b$  is the result of multiplying a by itself b times.

#### Rational numbers

A *rational number* (the term derives from the word ratio) is a quotient of two integers, where the denominator is positive. The standard form for a rational number r is:

$$r = a/b$$

Any such quotient is a rational number. The set of all possible such quotients encompasses the entire set of rational numbers, denoted Q. Thus,

$$\mathbf{Q} = \{x | x = a/b\}$$

where  $a \in \mathbf{Z}$ ,  $b \in \mathbf{Z}$ , and b > 0. The set of integers is a proper subset of the set of rational numbers. Thus natural numbers, integers, and rational numbers have the following relationship:

$$N \subset Z \subset Q$$

#### **Decimal expansions**

Rational numbers can be denoted in decimal form as an integer followed by a period (radix point) followed by a sequence of digits. (See **Decimal numbers** above for more details concerning this notation.) The digits following the radix point always exist in either of two forms:

- A finite string of digits beyond which all digits are zero
- An infinite string of digits that repeat in cycles

Examples of the first type of rational number, known as *terminating decimals*, are:

$$3/4 = 0.750000 \dots$$
  
 $-9/8 = -1.1250000 \dots$ 

Examples of the second type of rational number, known as *non-terminating*, *repeating decimals*, are:

$$1/3 = 0.33333 \dots$$
  
 $-123/999 = -0.123123123 \dots$ 

#### Non-denumerable Number Sets

The elements of non-denumerable number sets cannot be listed. In fact, it is impossible to even define the elements of such a set by writing down a list or sequence.

#### Irrational numbers

An *irrational number* is a number that cannot be expressed as the ratio of two integers. Examples of irrational numbers include:

- The length of the diagonal of a square that is one unit on each edge
- The circumference-to-diameter ratio of a circle

All irrational numbers share the property of being inexpressible in decimal form. When an attempt is made to express such a number in this form, the result is a *nonterminating*, *nonrepeating* decimal. No matter how many digits are specified to the right of the radix point, the expression is only an approximation of the actual value of the number. The set of irrational numbers can be denoted S. This set is entirely disjoint from the set of rational numbers:

$$S \cap Q = \emptyset$$

#### Real numbers

The set of real numbers, denoted R, is the union of the sets of rational and irrational numbers:

$$R = Q \cup S$$

For practical purposes, **R** can be depicted as the set of points on a continuous geometric line, as shown in Fig. 1.2. In theoretical mathematics, the assertion that the points on a geometric line correspond one-to-one with the real numbers is known as the *Continuum Hypothesis*. The real numbers are related to rational numbers, integers, and natural numbers as follows:

$$N \subset Z \subset Q \subset R$$

The operations addition, subtraction, multiplication, division,

and exponentiation can be defined over the set of real numbers. If # represents any one of these operations and x and y are elements of R with  $y \neq 0$ , then:

$$x # y \in \mathbf{R}$$

The symbol  $\aleph_0$  (aleph-null or aleph-nought) denotes the cardinality of the sets of natural numbers, integers, and rational numbers. The cardinality of the real numbers is denoted  $\aleph_1$  (aleph-one). These "numbers" are called *infinite cardinals* or transfinite cardinals. Around the year 1900, the German mathematician Georg Cantor proved that these two "numbers" are not the same:

$$\aleph_1 > \aleph_0$$

This reflects the fact that the elements of N can be paired off one-to-one with the elements of Z or Q, but not with the elements of S or R. Any attempt to pair off the elements of N and S or N and R results in some elements of S or R being left over without corresponding elements in N.

#### **Imaginary numbers**

The set of real numbers, and the operations defined above for the integers, give rise to some expressions that do not behave as real numbers. The best known example is the number i such that  $i \times i = -1$ . No real number satisfies this equation. This entity i is known as the *unit imaginary number*. Sometimes it is denoted j. If i is used to represent the unit imaginary number common in mathematics, then the real number x is written before i. Examples: 3i, -5i, 2.787i. If j is used to represent the unit imaginary number common in engineering, then x is written after j if  $x \ge 0$ , and x is written after -j if x < 0. Examples: j3, -j5, j2.787.

The set J of all real-number multiples of i or j is the set of imaginary numbers:

$$J = \{k|k = jx\} = \{k|k = xi\}$$

For practical purposes, the set J can be depicted along a number line corresponding one-to-one with the real number line. However, by convention, the imaginary number line is oriented ver-

tically (Fig. 1.3). The sets of imaginary and real numbers have one element in common. That element is zero:

$$0i = j0 = 0$$

$$\boldsymbol{J} \cap \boldsymbol{R} = \{0\}$$

#### Complex numbers


A *complex number* consists of the sum of two separate components, a real number and an imaginary number. The general form for a complex number c is:

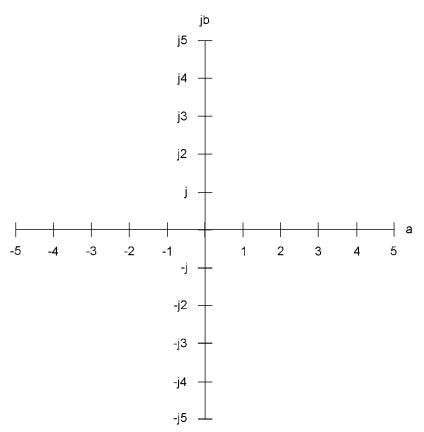
$$c = a + bi = a + jb$$

The set of complex numbers is denoted C. Individual complex numbers can be depicted as points on a coordinate plane as shown in Fig. 1.4. According to the Continuum Hypothesis, the points on the so-called *complex-number plane* exist in a one-to-one correspondence with the elements of C.

The set of imaginary numbers, J, is a proper subset of C. The set of real numbers, R, is also a proper subset of C. Formally:

$$oldsymbol{J}\subset oldsymbol{C}$$
  $oldsymbol{N}\subset oldsymbol{Z}\subset oldsymbol{Q}\subset oldsymbol{R}\subset oldsymbol{C}$ 





**Figure 1.4** The complex numbers can be depicted as points on a plane.

#### **Equality of complex numbers**

Let  $x_1$  and  $x_2$  be complex numbers such that:

$$x_1 = a_1 + jb_1$$

$$x_2 = a_2 + jb_2$$

Then the two complex numbers are said to be equal if and only if their real and imaginary components are both equal:

$$x_1 = x_2 \leftrightarrow a_1 = a_2 \& b_1 = b_2$$

#### Operations with complex numbers

The operations of addition, subtraction, multiplication, division, and exponentiation are defined for the set of complex numbers as follows.

*Complex addition*: The real and imaginary parts are summed independently. The general formula for the sum of two complex numbers is:

$$(a + jb) + (c + jd) = (a + c) + j(b + d)$$

Complex subtraction: The second complex number is multiplied by -1, and then the resulting two numbers are summed. The general formula for the difference of two complex numbers is:

$$(a + jb) - (c + jd) = (a + jb) + (-1(c + jd))$$
  
=  $(a - c) + j(b - d)$ 

Complex multiplication: The product of two complex numbers consists of a sum of four individual products. The general formula for the product of two complex numbers is:

$$(a + jb)(c + jd) = ac + jad + jbc + j2bd$$
$$= (ac - bd) + j(ad + bc)$$

Complex division: This formula can be derived from the formula for complex multiplication. The general formula for the quotient of two complex numbers is:

$$(a + jb)/(c + jd)$$
  
=  $(ac + bd)/(c^2 + d^2) + j(bc - ad)/(c^2 + d^2)$ 

The above formula assumes that the denominator is not zero. For complex division to be defined, the following must hold:

$$c + jd \neq 0 + j0$$

Complex exponentiation to a positive integer: This is symbolized by a superscript numeral. The result of this operation is known as a power. If a + jb is an integer and c is a positive integer, then  $(a + jb)^c$  is the result of multiplying (a + jb) by itself c times.

#### **Complex conjugates**

Let  $x_1$  and  $x_2$  be complex numbers such that:

$$x_1 = a + jb$$

$$x_2 = a - jb$$

Then  $x_1$  and  $x_2$  are said to be *complex conjugates*, and the following equations hold true:

$$x_1 + x_2 = 2a$$

$$x_1 x_2 = a^2 + b^2$$

#### **Complex vectors**

Complex numbers can be represented as vectors in rectangular coordinates. This gives each complex number a unique *magnitude* and *direction*. The magnitude is the distance of the point a + jb from the origin 0 + j0. The direction is the angle of the vector, measured counterclockwise from the +a axis. This is shown in Fig. 1.5.

The *absolute value* or *magnitude* of a complex number a + jb, written |a + jb|, is the length of its vector in the complex plane, measured from the origin (0,0) to the point (a,b). In the case of a pure real number a + j0:

$$|a + j0| = a \text{ if } a \ge 0$$
$$|a + i0| = -a \text{ if } a < 0$$

In the case of a pure imaginary number 0 + jb:

$$|0 + jb| = b \text{ if } b \ge 0$$

$$|0 + jb| = -b \text{ if } b < 0$$

If a complex number is neither pure real nor pure imaginary, the absolute value is the length of the vector as shown in Fig. 1.6. The general formula is:

$$|a + jb| = (a^2 + b^2)^{1/2}$$

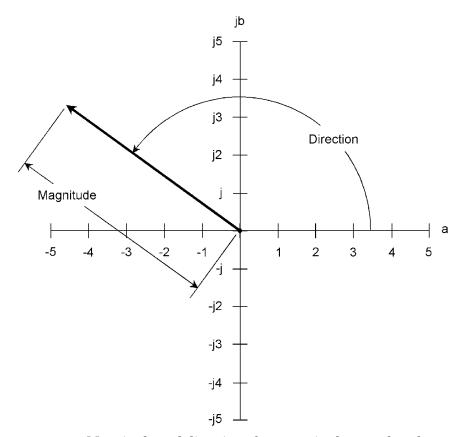


Figure 1.5 Magnitude and direction of a vector in the complex plane.

#### Polar form of complex numbers

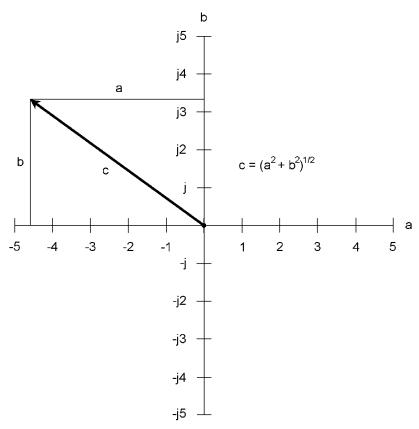
Consider the polar plane defined in terms of radius r and angle  $\theta$  counterclockwise from the +a axis as shown in Fig. 1.7. The expression for a Cartesian vector (a,b), representing the complex number a+jb in polar coordinates  $(r,\theta)$  is obtained by these conversions:

$$r = (a^2 + b^2)^{1/2}$$
  
 $\theta = \tan^{-1}(b/a)$ 

The expression for a polar vector  $(r,\theta)$  in Cartesian coordinates (a,b) is obtained by these conversions:

$$a = r \cos \theta$$
  
 $b = r \sin \theta$ 

Therefore the following equation holds:



**Figure 1.6** Calculation of absolute value (vector length) of a complex number.

$$a + jb = r \cos \theta + j(r \sin \theta)$$
  
=  $r(\cos \theta + j \sin \theta)$ 

The value of r, corresponding to the magnitude of the vector, is called the *modulus*. The angle  $\theta$ , corresponding to the direction of the vector, is called the *amplitude*.

## Product of complex numbers in polar form

Let  $x_1$  and  $x_2$  be complex numbers in polar form such that:

$$x_1 = r_1(\cos \theta_1 + j \sin \theta_1)$$

$$x_2 = r_2(\cos \theta_2 + j \sin \theta_2)$$

Then the product of the complex numbers in polar form is given by the following formula:

$$x_1x_2 = r_1r_2(\cos(\theta_1 + \theta_2) + j\sin(\theta_1 + \theta_2))$$

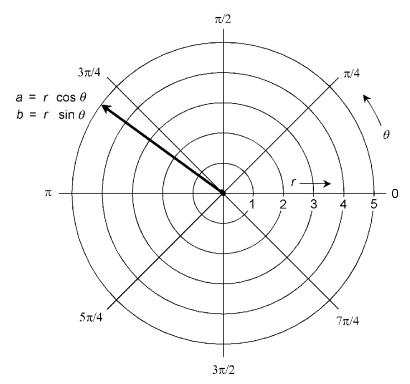


Figure 1.7 Polar form of a complex number.

# Quotient of complex numbers in polar form

Let  $x_1$  and  $x_2$  be complex numbers in polar form such that:

$$x_1 = r_1(\cos \theta_1 + j \sin \theta_1)$$

$$x_2 = r_2(\cos \theta_2 + j \sin \theta_2)$$

Then the quotient of the complex numbers in polar form is given by the following formula:

$$x_1/x_2 = (r_1/r_2)(\cos (\theta_1 - \theta_2) + j \sin (\theta_1 - \theta_2))$$

#### De Moivre's Theorem

Let x be a complex number in polar form:

$$x = r(\cos \theta + j \sin \theta)$$

Then x raised to any real-number power p is given by the following formula:

$$x^p = r^p (\cos p\theta + j \sin p\theta)$$

#### **Properties of Operations**

Several properties, also called laws, are recognized as valid for the operations of addition, subtraction, multiplication, and division for all real, imaginary, and complex numbers.

#### Additive identity

When 0 is added to any real number a, the sum is always equal to a. When 0 + j0 is added to any complex number a + jb, the sum is always equal to a + jb. The numbers 0 and 0 + j0 are additive identity elements:

$$a + 0 = a$$
  
 $(a + jb) + (0 + j0) = a + jb$ 

#### **Multiplicative identity**

When any real number a is multiplied by 1, the product is always equal to a. When any complex number a + jb is multiplied by 1 + j0, the product is always equal to a + jb. The numbers 1 and 1 + j0 are multiplicative identity elements:

$$a \times 1 = a$$
$$(a + jb) \times (1 + j0) = a + jb$$

#### **Additive inverse**

For every real number a, there exists a unique real number -a such that the sum of the two is equal to 0. For every complex number a + jb, there exists a unique complex number -a - jb such that the sum of the two is equal to 0 + j0. Formally:

$$a + (-a) = 0$$
  
 $(a + jb) + (-a - jb) = 0 + j0$ 

#### Multiplicative inverse

For every nonzero real number a, there exists a unique real number 1/a such that the product of the two is equal to 1. For

every complex number a + jb except 0 + j0, there exists a unique complex number  $a/(a^2 + b^2) - jb/(a^2 + b^2)$  such that the product of the two is equal to 1 + j0. Formally:

$$a \times (1/a) = 1$$
 
$$(a + jb) \times (a/(a^2 + b^2) - jb/(a^2 + b^2)) = 1 + j0$$

#### Commutativity of addition

When summing any two real or complex numbers, it does not matter in which order the sum is performed. For all real numbers a and b, and for all complex numbers a + jb and c + jd, the following equations hold:

$$a + b = b + a$$
  
 $(a + jb) + (c + jd) = (c + jd) + (a + jb)$ 

#### Commutativity of multiplication

When multiplying any two real or complex numbers, it does not matter in which order the product is performed. For all real numbers a and b, and for all complex numbers a + jb and c + jd, the following equations hold:

$$ab = ba$$

$$(a + jb)(c + jd) = (c + jd)(a + jb)$$

#### Associativity of addition

When adding any three real or complex numbers, it does not matter how the addends are grouped. For all real numbers  $a_1$ ,  $a_2$ , and  $a_3$ , and for all complex numbers  $a_1 + jb_1$ ,  $a_2 + jb_2$ , and  $a_3 + jb_3$ , the following equations hold:

$$(a_1 + a_2) + a_3 = a_1 + (a_2 + a_3)$$
 
$$((a_1 + jb_1) + (a_2 + jb_2)) + (a_3 + jb_3)$$
 
$$= (a_1 + jb_1) + ((a_2 + jb_2) + (a_3 + jb_3))$$

#### Associativity of multiplication

When multiplying any three real or complex numbers, it does not matter how the multiplicands are grouped. For all real numbers  $a_1$ ,  $a_2$ , and  $a_3$ , and for all complex numbers  $a_1 + jb_1$ ,  $a_2 + jb_2$ , and  $a_3 + jb_3$ , the following equations hold:

$$(a_1a_2)a_3 = a_1(a_2a_3)$$
 
$$((a_1 + jb_1)(a_2 + jb_2))(a_3 + jb_3) = (a_1 + jb_1)((a_2 + jb_2)(a_3 + jb_3))$$

# Distributivity of multiplication over addition

For all real numbers  $a_1$ ,  $a_2$ , and  $a_3$ , and for all complex numbers  $a_1 + jb_1$ ,  $a_2 + jb_2$ , and  $a_3 + jb_3$ , the following equations hold:

$$\begin{aligned} a_1(a_2+a_3) &= a_1a_2+a_1a_3\\ (a_1+jb_1)((a_2+jb_2)+(a_3+jb_3))\\ &= (a_1+jb_1)(a_2+jb_2)+(a_1+jb_1)(a_3+jb_3) \end{aligned}$$

#### **Miscellaneous Principles**

The following rules and definitions apply to arithmetic operations for real and complex numbers, with the constraint that no denominator be equal to zero, and no denominator contain any variable that can attain a value that renders the denominator equal to zero.

#### Zero numerator

For all nonzero real numbers a and all complex numbers a + jb such that  $a + jb \neq 0 + j0$ :

$$0/a = 0$$
$$0/(a + jb) = 0 + j0$$

#### Zero denominator

For all real numbers a and all complex numbers a + jb:

$$a/0$$
 is undefined  $a/(0+j0)$  is undefined  $(a+jb)/0$  is undefined  $(a+jb)/(0+j0)$  is undefined

#### Multiplication by zero

For all real numbers a and all complex numbers a + jb:

$$a \times 0 = 0$$
$$(a + jb) \times 0 = 0 + j0$$

#### Zeroth power

For all real numbers a and all complex numbers a + jb:

$$a^0 = 1$$
$$(a + jb)^0 = 1 + j0$$

#### Positive integer roots

If x is a real or complex number and x is multiplied by itself n times to obtain another real or complex number y, then x is defined as an nth root of y:

$$x^n = y$$
$$x = y^{1/n}$$

#### **Factorial**

If n is a natural number and  $n \ge 1$ , the value of n! (n factorial) is the product of all natural numbers less than or equal to n:

$$n! = 1 \times 2 \times 3 \times 4 \times ... \times n$$

#### Arithmetic mean

Let  $a_1$ ,  $a_2$ ,  $a_3$ , ...,  $a_n$  be real numbers. Then the *arithmetic mean*, denoted  $m_A$ , also known as the *average*, of  $a_1$ ,  $a_2$ ,  $a_3$ , ..., and  $a_n$  is given by the following formula:

$$m_{\rm A} = (a_1 + a_2 + a_3 + \dots + a_n)/n$$

#### Geometric mean

Let  $a_1$ ,  $a_2$ ,  $a_3$ , ...,  $a_n$  be positive reals. Then the *geometric mean*, denoted  $m_G$ , of  $a_1$ ,  $a_2$ ,  $a_3$ , ..., and  $a_n$  is given by the following formula:

$$m_{\rm G} = (a_1 a_2 a_3 \dots a_n)^{1/n}$$

#### Arithmetic interpolation

Let y = f(x) represent a function in which the value of a quantity y depends on the value of an independent variable x. Let  $y_1$  and  $y_2$  represent two values of the function such that:

$$y_1 = f(x_1)$$

$$y_2 = f(x_2)$$

Then the value  $y_a$  of the function at a point  $x_m$  midway between  $x_1$  and  $x_2$  can be estimated as follows via *arithmetic interpolation*:

$$y_a = (y_1 + y_2) / 2 = (f(x_1) + f(x_2))/2$$

#### Geometric interpolation

Let y = f(x) represent a function in which the value of a quantity y depends on the value of an independent variable x. Let  $y_1$  and  $y_2$  represent two values of the function such that:

$$y_1 = f(x_1)$$

$$y_2 = f(x_2)$$

Then the value  $y_g$  of the function at a point  $x_m$  midway between  $x_1$  and  $x_2$  can be estimated as follows via *geometric interpolation*:

$$y_{\rm g} = (y_1 y_2)^{1/2} = (f(x_1) \times f(x_2))^{1/2}$$

#### Product of signs

When numbers with plus and minus signs are multiplied, the following rules apply:

$$(+)(+) = (+)$$
  
 $(+)(-) = (-)$   
 $(-)(+) = (-)$   
 $(-)(-) = (+)$   
 $(-)^n = (+)$  if  $n$  is even  
 $(-)^n = (-)$  if  $n$  is odd

#### **Quotient of signs**

When numbers with plus and minus signs are divided, the following rules apply:

$$(+)/(+) = (+)$$
  
 $(+)/(-) = (-)$   
 $(-)/(+) = (-)$   
 $(-)/(-) = (+)$ 

#### Power of signs

When numbers with signs are raised to a positive integer power n, the following rules apply:

$$(+)^n = (+)$$
  
 $(-)^n = (-)$  if  $n$  is odd  
 $(-)^n = (+)$  if  $n$  is even

# Unit imaginary quadrature

The following equations hold for the unit imaginary number *j*:

$$j^{2} = -1$$
 $j^{3} = -j$ 
 $j^{4} = 1$ 
 $j^{5} = j$ 
 $\vdots$ 
 $j^{n} = j^{(n-4)}$ 

# Reciprocal of reciprocal

For all nonzero real numbers a and all complex numbers a + ib, such that  $a + ib \neq 0 + i0$ :

$$1/(1/a) = a$$
$$1/(1/(a + jb)) = a + jb$$

#### **Product of sums**

For all real or complex numbers w, x, y, and z:

$$(w + x)(y + z) = wy + wz + xy + xz$$

# Distributivity of division over addition

For all real or complex numbers x, y, and z, where  $x \neq 0 + j0$ :

$$(xy + xz)/x = xy/x + xz/x = x + y$$

# Cross multiplication

For all real or complex numbers w, x, y, and z, where  $x \neq 0 + j0$  and  $z \neq 0 + j0$ , the following statement is logically valid:

$$w/x = y/z \leftrightarrow wz = xy$$

# Reciprocal of product

For all real or complex numbers x and y, where  $x \neq 0 + j0$  and  $y \neq 0 + j0$ :

$$1/(xy) = (1/x)(1/y)$$

# Reciprocal of quotient

For all real or complex numbers x and y, where  $x \neq 0 + j0$  and  $y \neq 0 + j0$ :

$$1/(x/y) = y/x$$

# **Product of quotients**

For all real or complex numbers w, x, y, and z, where  $x \ne 0 + j0$  and  $z \ne 0 + j0$ :

$$(w/x)(y/z) = (wy)/(xz)$$

# **Quotient of products**

For all real or complex numbers w, x, y, and z, where  $yz \neq 0 + j0$ :

$$(wx)/(yz) = (w/y)(x/z) = (w/z)(x/y)$$

# **Quotient of quotients**

For all real or complex numbers w, x, y, and z, where  $x \ne 0 + j0$ ,  $y \ne 0 + j0$ , and  $z \ne 0 + j0$ :

$$(w/x)/(y/z) = (w/x)(z/y) = (w/y)(z/x) = (wz)/(xy)$$

# Sum of quotients (common denominator)

For all real or complex numbers x, y, and z, where  $z \neq 0 + j0$ :

$$x/z + y/z = (x + y)/z$$

# Sum of quotients (general)

For all real or complex numbers w, x, y, and z, where  $x \ne 0 + j0$  and  $z \ne 0 + j0$ :

$$w/x + y/z = (wz + xy)/(xz)$$

#### Prime numbers

Let p be a natural number. Suppose ab = p, where a and b are natural numbers. Further suppose that the following statement is true for all a and b:

$$a = 1 \& b = p$$
or
 $a = p \& b = 1$ 

Then p is defined as a *prime number*. In other words, p is prime if and only if its only two factors are 1 and itself.

#### **Prime factors**

Let n be a natural number. Then there is a unique, increasing set of prime numbers  $\{p_1, p_2, p_3, \dots p_m\}$  such that the following equation, also known as the *Fundamental Theorem of Arithmetic*, holds true:

$$p_1 \times p_2 \times p_3 \times ... \times p_m = n$$

# Rational-number powers

Let x be a real or complex number. Let y be a rational number such that y = a/b, where a and b are integers and  $b \neq 0$ . Then the following formula holds:

$$x^y = x^{a/b} = (x^a)^{1/b} = (x^{1/b})^a$$

# **Negative powers**

Let x be a complex number where  $x \neq 0 + j0$ . Let y be a rational number. Then the following formula holds:

$$x^{-y} = (1/x)^y = 1/x^y$$

# Sum of powers

Let x be a complex number. Let y and z be rational numbers. Then the following formula holds:

$$x^{(y+z)} = x^y x^z$$

## Difference of powers

Let x be a complex number where  $x \neq 0 + j0$ . Let y and z be rational numbers. Then the following formula holds:

$$x^{(y-z)} = x^y/x^z$$

# **Product of powers**

Let x be a complex number. Let y and z be rational numbers. Then the following formula holds:

$$x^{yz} = (x^y)^z = (x^z)^y$$

## **Quotient of powers**

Let x be a complex number. Let y and z be rational numbers, with the constraint that  $z \neq 0$ . Then the following formula holds:

$$x^{y/z} = (x^y)^{1/z} = (x^{1/z})^y$$

#### Powers of sum

Let *x* and *y* be complex numbers. Then the following formulas hold:

$$(x + y)^2 = x^2 + 2xy + y^2$$
$$(x + y)^3 = x^3 + 3x^2y + 3xy^2 + y^3$$
$$(x + y)^4 = x^4 + 4x^3y + 6x^2y^2 + 4xy^3 + y^4$$

#### Powers of difference

Let *x* and *y* be complex numbers. Then the following formulas hold:

$$(x - y)^{2} = x^{2} - 2xy + y^{2}$$

$$(x - y)^{3} = x^{3} - 3x^{2}y + 3xy^{2} - y^{3}$$

$$(x - y)^{4} = x^{4} - 4x^{3}y + 6x^{2}y^{2} - 4xy^{3} + y^{4}$$

#### **Binomial formula**

Let x and y be complex numbers, and let n be a natural number with  $n \ge 1$ . Then the value of  $(x + y)^n$  is equal to the sum of the following expressions:

$$x^{n}$$
+
 $nx^{(n-1)}y$ 
+
 $(n(n-1)/2!) x^{(n-2)}y^{2}$ 
+
 $(n(n-1)(n-2)/3!) x^{(n-3)}y^{3}$ 
+
 $\vdots$ 
+
 $y^{n}$ 

# Precedence of operations

When various operations appear in an expression and that expression is to be simplified, perform the operations in the following sequence:

- Simplify all expressions within parentheses from the inside out.
- Perform all exponential operations, proceeding from left to right.
- Perform all products and quotients, proceeding from left to right.
- Perform all sums and differences, proceeding from left to right.

The following are examples of this process, in which the order of the numerals and operations is the same in each case, but the groupings differ.

$$((2 + 3)(-3 - 1)^{2})^{2}$$

$$(5 \times (-4)^{2})^{2}$$

$$(5 \times 16)^{2}$$

$$80^{2}$$

$$6400$$

$$((2 + 3 \times (-3) - 1)^{2})^{2}$$

$$((2 + (-9) - 1)^{2})^{2}$$

$$(-8^{2})^{2}$$

$$64^{2}$$

$$4096$$

# Inequalities

The following general rules and definitions apply to inequalities, with the constraint that denominators of quotients must be nonzero because division by zero is undefined.

# **Transitivity**

Inequalities are transitive when they all have the same sense. For all real numbers x, y, and z, the following statements are logically valid:

$$(x < y) & (y < z) \to x < z$$
  
 $(x \le y) & (y \le z) \to x \le z$   
 $(x > y) & (y > z) \to x > z$   
 $(x \ge y) & (y \ge z) \to x \ge z$ 

# Corollaries to transitivity

For all real numbers x, y, and z, the following statements are logically valid:

$$(x < y) & (y \le z) \to x < z$$
  
 $(x \le y) & (y < z) \to x < z$   
 $(x > y) & (y \ge z) \to x > z$   
 $(x \ge y) & (y > z) \to x > z$ 

#### **Additive inverses**

For all real numbers x and y, the following statements are logically valid:

$$x < y \to -x > -y$$

$$x \le y \to -x \ge -y$$

$$x > y \to -x < -y$$

$$x \ge y \to -x < -y$$

# Reciprocals of positive reals

For all real numbers x and y where x > 0 and y > 0, the following statements are logically valid:

$$x > y \to 1/x < 1/y$$

$$x \ge y \to 1/x \le 1/y$$

$$x < y \to 1/x > 1/y$$

$$x \le y \to 1/x \ge 1/y$$

# Reciprocals of negative reals

For all real numbers x and y where x < 0 and y < 0, the following statements are logically valid:

$$x > y \to 1/x < 1/y$$

$$x \ge y \to 1/x \le 1/y$$

$$x < y \to 1/x > 1/y$$

$$x \le y \to 1/x \ge 1/y$$

# Powers of positive reals

For all positive real numbers x, and for all natural numbers n where  $n \ge 1$ , the following statements are logically valid:

$$0 < x < 1 \rightarrow 0 < x^{(n+1)} < x^n$$
 $x = 1 \rightarrow x^{(n+1)} = x^n = 1$ 
 $x > 1 \rightarrow x^{(n+1)} > x^n > 1$ 

## Even powers of negative reals

For all negative real numbers x, and for all even natural numbers n, the following statements are logically valid:

$$x < -1 \rightarrow x^{(n+2)} > x^n > 1$$
 $x = -1 \rightarrow x^{(n+2)} = x^n = 1$ 
 $-1 < x < 0 \rightarrow 0 < x^{(n+2)} < x^n$ 

## Odd powers of negative reals

For all negative real numbers x, and for all odd natural numbers n, the following statements are logically valid:

$$x < -1 \rightarrow x^{(n+2)} < x^n < -1$$
 $x = -1 \rightarrow x^{(n+2)} = x^n = -1$ 
 $-1 < x < 0 \rightarrow 0 > x^{(n+2)} > x^n$ 

# Addition property

For all real numbers x, y, and z, the following statements are logically valid:

$$x < y \rightarrow x + z < y + z$$

$$x \le y \rightarrow x + z \le y + z$$

$$x > y \rightarrow x + z > y + z$$

$$x \ge y \rightarrow x + z \ge y + z$$

## Multiplication property

For all real numbers x, y, and z, the following statements are logically valid:

$$x < y \& z > 0 \rightarrow xz < yz$$
  
 $x \le y \& z > 0 \rightarrow xz \le yz$   
 $x > y \& z > 0 \rightarrow xz > yz$   
 $x \ge y \& z > 0 \rightarrow xz \ge yz$   
 $x \ge y \& z < 0 \rightarrow xz \ge yz$   
 $x \le y \& z < 0 \rightarrow xz \ge yz$   
 $x \le y \& z < 0 \rightarrow xz \ge yz$   
 $x \ge y \& z < 0 \rightarrow xz \le yz$   
 $x \ge y \& z < 0 \rightarrow xz \le yz$ 

# **Complex-number magnitudes**

Inequalities for complex numbers are defined according to their real-number relative absolute values (magnitudes). Let  $a_1 + jb_1$  and  $a_2 + jb_2$  be complex numbers. Then the following statements are logically valid:

$$\begin{aligned} |a_1 + jb_1| &< |a_2 + jb_2| &\leftrightarrow a_1^2 + b_1^2 < a_2^2 + b_2^2 \\ |a_1 + jb_1| &\le |a_2 + jb_2| &\leftrightarrow a_1^2 + b_1^2 \le a_2^2 + b_2^2 \\ |a_1 + jb_1| &> |a_2 + jb_2| &\leftrightarrow a_1^2 + b_1^2 > a_2^2 + b_2^2 \\ |a_1 + jb_1| &\ge |a_2 + jb_2| &\leftrightarrow a_1^2 + b_1^2 \ge a_2^2 + b_2^2 \end{aligned}$$

# Simple Equations

The objective of solving a single-variable equation is to get it into a form where the expression on the left-hand side of the equality symbol is exactly equal to the variable being sought (for example, x), and a defined expression *not containing that variable* is on the right.

## Elementary rules

There are several ways in which an equation in one variable can be manipulated to obtain a solution, assuming a solution exists. Any and all of the aforementioned principles can be applied toward this result. In addition, the following rules can be applied in any order, and any number of times.

Addition of a quantity to each side: Any defined constant, variable, or expression can be added to both sides of an equation, and the result is equivalent to the original equation.

Subtraction of a quantity from each side: Any defined constant, variable, or expression can be subtracted from both sides of an equation, and the result is equivalent to the original equation.

Multiplication of each side by a quantity: Both sides of an equation can be multiplied by a defined constant, variable, or expression, and the result is equivalent to the original equation.

Division of each side by a quantity: Both sides of an equation can be divided by a nonzero constant, by a variable that cannot attain a value of zero, or by an expression that cannot attain a value of zero over the range of its variable(s), and the result is equivalent to the original equation.

# Basic equation in one variable

Consider an equation of the following form:

$$ax + b = cx + d$$

where a, b, c, and d are complex numbers, and  $a \neq c$ . This equation is solved as follows:

$$ax + b = cx + d$$

$$ax = cx + d - b$$

$$ax - cx = d - b$$

$$(a - c)x = d - b$$

$$x = (d - b)/(a - c)$$

## Factored equations in one variable

Consider an equation of the following factored form:

$$(x - a_1)(x - a_2)(x - a_3) \cdots (x - a_n) = 0$$

where  $a_1, a_2, a_3, ..., a_n$  are complex numbers. Then the solutions of this equation are:

$$x_1 = a_1$$

$$x_2 = a_2$$

$$x_3 = a_3$$

$$\vdots$$

$$x_n = a_n$$

#### Quadratic formula

Consider a quadratic equation in standard form:

$$ax^2 + bx + c = 0$$

where a, b, and c are complex numbers, with  $a \neq 0 + j0$ . The solutions of this equation can be found according to the following formula:

$$x = (-b \pm (b^2 - 4ac)^{1/2})/2a$$

#### **Discriminant**

Consider a quadratic equation in standard form:

$$ax^2 + bx + c = 0$$

where a, b, and c are real numbers. Define the discriminant, d, as follows:

$$d = b^2 - 4ac$$

Let the solutions to the quadratic equation be denoted as follows:

$$x_1 = a_1 + jb_1$$
$$x_2 = a_2 + jb_2$$

Then the following statements hold true:

$$d > 0 \rightarrow b_1 = 0 \& b_2 = 0 \& a_1 \neq a_2$$
  
 $d = 0 \rightarrow b_1 = 0 \& b_2 = 0 \& a_1 = a_2$   
 $d < 0 \rightarrow a_1 = a_2 \& b_1 = -b_2$ 

These three principles are often stated as follows:

- If d > 0, then there are two distinct real-number solutions.
- If d = 0, then there is a single real-number solution.
- If d < 0, then there are two complex-conjugate solutions.

# **Simultaneous Equations**

A linear equation in n variables takes the following form:

$$a_1x_1 + a_2x_2 + a_3x_3 + \cdots + a_nx_n + a_0 = 0$$

where  $x_1$  through  $x_n$  represent the variables, and  $a_0$  through  $a_n$  represent constants, usually real numbers.

#### Existence of solutions

Suppose there exists a set of m linear equations in n variables. If m < n, there exists no unique solution to the set of equations. If m = n or m > n, there might exist a unique solution, but not necessarily. When solving sets of linear equations, it is first necessary to see if the number of equations is greater than or equal to the number of variables. If this is the case, any of the following methods can be used in an attempt to find a solution. If there exists no unique solution, this fact will become apparent as the steps are carried out.

#### 2×2 substitution method

Consider the following set of two linear equations in two variables:

$$a_1 x + b_1 y + c_1 = 0$$

$$a_2 x + b_2 y + c_2 = 0$$

where  $a_1$ ,  $a_2$ ,  $b_1$ ,  $b_2$ ,  $c_1$ , and  $c_2$  are real-number constants, and the variables are represented by x and y. The substitution method of solving these equations consists in performing either of the following sequences of steps. If  $a_1 \neq 0$ , use Sequence A. If  $a_1 = 0$ , use Sequence B. (If both  $a_1 = 0$  and  $a_2 = 0$ , the set of equations is in fact a pair of equations in terms of a single variable, and the following steps are irrelevant.)

Sequence A: First, solve the first equation for x in terms of y:

$$a_1x + b_1y + c_1 = 0$$
  
 $a_1x = -b_1y - c_1$   
 $x = (-b_1y - c_1)/a_1$ 

Next, substitute the above-derived solution for x in place of x in the second equation, obtaining:

$$a_2(-b_1y - c_1)/a_1 + b_2y + c_2 = 0$$

Solve this single-variable equation for y, using the previously outlined rules for solving single-variable equations. Assuming a solution exists, it can be substituted for y in either of the original equations, deriving a single-variable equation in terms of x. Solve for x, using the previously outlined rules for solving single-variable equations.

Sequence B: Because  $a_1 = 0$ , the first equation has only one variable, and is in the following form:

$$b_1 y + c_1 = 0$$

Solve this equation for y:

$$b_1 y = -c_1$$

$$y = -c_1/b_1$$

This can be substituted for *y* in the second equation, obtaining:

$$a_2x + b_2(-c_1/b_1) + c_2 = 0$$
  
 $a_2x - b_2(c_1/b_1) + c_2 = 0$   
 $a_2x = b_2(c_1/b_1) - c_2$   
 $x = (b_2(c_1/b_1) - c_2)/a_2$ 

#### 2×2 addition method

Consider the following set of two linear equations in two variables:

$$a_1x + b_1y + c_1 = 0$$
  
 $a_2x + b_2y + c_2 = 0$ 

where  $a_1$ ,  $a_2$ ,  $b_1$ ,  $b_2$ ,  $c_1$ , and  $c_2$  are real-number constants, and the variables are represented by x and y. The addition method of solving these equations consists in performing two separate and independent steps:

- Multiply one or both equations through by constant values to cancel out the coefficients of x, and then solve for y.
- Multiply one or both equations through by constant values to cancel out the coefficients of y, and then solve for x.

The scheme for solving for y begins by multiplying the first equation through by  $-a_2$ , and the second equation through by  $a_1$ , and then adding the two resulting equations:

$$-a_2a_1x - a_2b_1y - a_2c_1 = 0$$

$$\frac{a_1a_2x + a_1b_2y + a_1c_2 = 0}{(a_1b_2 - a_2b_1)y + a_1c_2 - a_2c_1 = 0}$$

Next, add  $a_2c_1$  to each side, obtaining:

$$(a_1b_2 - a_2b_1)y + a_1c_2 = a_2c_1$$

Next, subtract  $a_1c_2$  from each side, obtaining:

$$(a_1b_2 - a_2b_1)y = a_2c_1 - a_1c_2$$

Finally, divide through by  $a_1b_2 - a_2b_1$ , obtaining:

$$y = (a_2c_1 - a_1c_2)/(a_1b_2 - a_2b_1)$$

For this to be valid, the denominator must be nonzero; that is,  $a_1b_2 \neq a_2b_1$ . (If it turns out that  $a_1b_2 = a_2b_1$ , then there are not two distinct solutions to the set of equations.)

The process of solving for *x* is similar. Consider again the original set of simultaneous linear equations:

$$a_1 x + b_1 y + c_1 = 0$$

$$a_2x + b_2y + c_2 = 0$$

Multiply the first equation through by  $-b_2$ , and the second equation through by  $b_1$ , and then add the two resulting equations:

$$-a_1b_2x - b_1b_2y - b_2c_1 = 0$$

$$\frac{a_2b_1x + b_1b_2y + b_1c_2 = 0}{(a_2b_1 - a_1b_2)x + b_1c_2 - b_2c_1 = 0}$$

Next, add  $b_2c_1$  to each side, obtaining:

$$(a_2b_1 - a_1b_2)x + b_1c_2 = b_2c_1$$

Next, subtract  $b_1c_2$  from each side, obtaining:

$$(a_2b_1 - a_1b_2)x = b_2c_1 - b_1c_2$$

Finally, divide through by  $b_2c_1 - b_1c_2$ , obtaining:

$$x = (b_2c_1 - b_1c_2)/(a_2b_1 - a_1b_2)$$

For this to be valid, the denominator must be nonzero; that is,  $a_1b_2 \neq a_2b_1$ . (If it turns out that  $a_1b_2 = a_2b_1$ , then there are not two distinct solutions to the set of equations.)

# Solving $n \times n$ sets of linear equations

In general, matrices are used for solving sets of equations larger than  $2\times2$ , because the above mentioned methods become too complex.  $Linear\ algebra$ , also known as  $matrix\ algebra$ , uses rules similar to those of the addition method described above. Please consult college-level texts on linear algebra for details.

## Solving 2×2 general equations

When one or both of the equations in a  $2\times2$  set are nonlinear, the substitution method generally works best. Two examples follow.

*Example A.* Consider the following two equations:

$$y = x^2 + 2x + 1$$
$$y = -x + 1$$

The first equation is quadratic, and the second equation is linear. Either equation can be directly substituted into the other to solve for x. Substituting the second equation into the first yields this result.

$$-x + 1 = x^2 + 2x + 1$$

This equation can be put into standard quadratic form as follows:

$$-x + 1 = x^{2} + 2x + 1$$

$$-x = x^{2} + 2x$$

$$0 = x^{2} + 3x$$

$$x^{2} + 3x + 0 = 0$$

Using the quadratic formula, let a = 1, b = 3, and c = 0:

$$x = (-3 \pm (3^{2} - 4 \times 1 \times 0)^{1/2})/(2 \times 1)$$

$$x = (-3 \pm (9 - 0)^{1/2})/2$$

$$x = (-3 \pm 3)/2$$

$$x_{1} = -3 \text{ and } x_{2} = 0$$

These values can be substituted into the original linear equation to obtain the *y*-values:

$$y_1 = 3 + 1 \text{ and } y_2 = 0 + 1$$
  
 $y_1 = 4 \text{ and } y_2 = 1$ 

The solutions are therefore:

$$(x_1, y_1) = (-3, 4)$$
  
 $(x_2, y_2) = (0, 1)$ 

*Example B.* Consider the following two equations:

$$y = -2x^2 + 4x - 5$$
$$y = -2x - 5$$

The first equation is quadratic, and the second equation is linear. Either equation can be directly substituted into the other to solve for x. Substituting the second equation into the first yields this result.

$$-2x - 5 = -2x^2 + 4x - 5$$

This equation can be put into standard quadratic form as follows:

$$-2x - 5 = -2x^{2} + 4x - 5$$

$$-2x = -2x^{2} + 4x$$

$$0 = -2x^{2} + 6x$$

$$-2x^{2} + 6x + 0 = 0$$

Using the quadratic formula, let a = -2, b = 6, and c = 0:

$$x = (-6 \pm (6^{2} - 4 \times -2 \times 0)^{1/2})/(2 \times -2)$$

$$x = (-6 \pm (36 - 0)^{1/2})/-4$$

$$x = (-6 \pm 6)/-4$$

$$x_{1} = 3 \text{ and } x_{2} = 0$$

These values can be substituted into the original linear equation to obtain the *y*-values:

$$y_1 = -2 \times 3 - 5$$
 and  $y_2 = -2 \times 0 - 5$   
 $y_1 = -11$  and  $y_2 = -5$ 

The solutions are therefore:

$$(x_1, y_1) = (3, -11)$$

$$(x_2, y_2) = (0, -5)$$

#### The Cartesian Plane

The most common two-dimensional coordinate system is the *Cartesian plane* (Fig. 1.8), also called *rectangular coordinates* or the *xy-plane*. The independent variable is plotted along the *x* axis or *abscissa*; the dependent variable is plotted along the *y* axis or *ordinate*. The scales of the abscissa and ordinate are normally linear, although the divisions need not represent the same increments. Variations of this scheme include the *semilog graph*, in which one scale is linear and the other scale is logarithmic, and the *log-log graph*, in which both scales are logarithmic.

## Slope-intercept form of linear equation

A linear equation in two variables can be rearranged from standard form to a conveniently graphable form as follows:

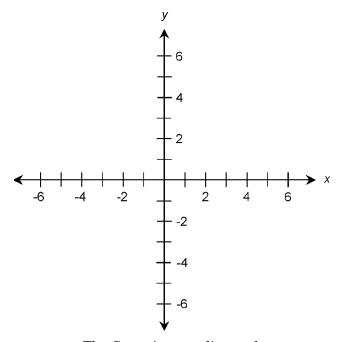


Figure 1.8 The Cartesian coordinate plane.

$$ax + by + c = 0$$

$$ax + by = -c$$

$$by = -ax - c$$

$$y = (-a/b)x - (c/b)$$

where a, b, and c are real-number constants, and  $b \neq 0$ . Such an equation appears as a straight line when graphed on the Cartesian plane. Let  $\Delta x$  represent a small change in the value of x on such a graph; let  $\Delta y$  represent the change in the value of y that results from this change in x. The ratio  $\Delta y/\Delta x$  is defined as the slope of the line, and is commonly symbolized m. Let k represent the y-value of the point where the line crosses the ordinate. Then the following equations hold:

$$m = -a/b$$
$$k = -c/b$$

Thus, the linear equation can be rewritten in *slope-intercept* form as:

$$y = mx + k$$

To plot a graph of a linear equation in Cartesian coordinates, proceed as follows:

- Convert the equation to slope-intercept form.
- Plot the point y = k and x = 0.
- Move to the right by n units on the graph.
- Move upward by mn units (or downward by -mn units).
- Plot the resulting point y = mn + k.
- Connect the two points with a straight line.

Figures 1.9 and 1.10 illustrate the following linear equations as graphed in slope-intercept form:

$$y = 5x - 3$$
$$y = -x + 2$$

Note that a positive slope indicates that the graph "ramps up-

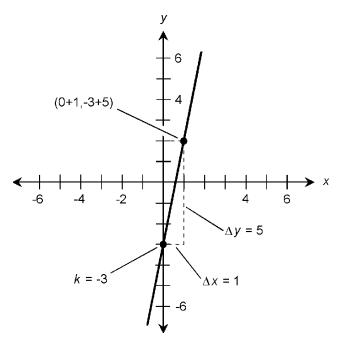
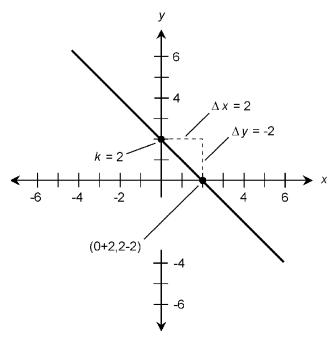


Figure 1.9 Slope-intercept plot of the equation y = 5x - 3.



**Figure 1.10** Slope-intercept plot of the equation y = -x + 2.

ward" and a negative slope indicates that the graph "ramps downward" as the point moves toward the right. A zero slope indicates a horizontal line. The slope of a vertical line is undefined.

## Point-slope form of linear equation

It is not always convenient to plot a graph of a line based on the *y*-intercept point because the relevant part of the graph might lie at a great distance from that point. In this situation, the *point-slope form* of a linear equation can be used. This form is based on the slope m of the line and the coordinates of a known point  $(x_0, y_0)$ :

$$y - y_0 = m(x - x_0)$$

To plot a graph of a linear equation using the point-slope method, proceed as follows:

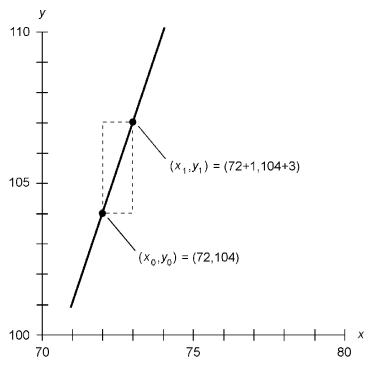
- Convert the equation to point-slope form
- Determine a point  $(x_0,y_0)$  by "plugging in" values
- Plot  $(x_0, y_0)$  on the plane
- Move to the right by *n* units on the graph
- Move upward by mn units (or downward my -mn units)
- Plot the resulting point  $(x_1, y_1)$
- Connect the points  $(x_0,y_0)$  and  $(x_1,y_1)$  with a straight line

Figures 1.11 and 1.12 illustrate the following linear equations as graphed in point-slope form for regions in the immediate vicinity of points far removed from the origin:

$$y - 104 = 3(x - 72)$$
  
 $y + 55 = -2(x + 85)$ 

# Finding linear equation based on graph

Suppose the rectangular coordinates of two points P and Q are known; suppose further that these two points lie along a straight line (but not a vertical line). Let the coordinates of the points be:



**Figure 1.11** Point-slope plot of the equation y - 104 = 3(x - 72).

$$P = (x_p, y_p)$$

$$Q = (x_q, y_q)$$

Then the slope m of the line is given by the either of the following formulas:

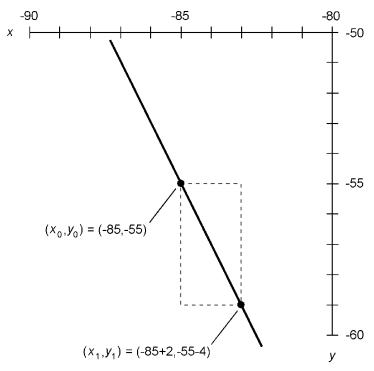
$$m = (y_q - y_p)/(x_q - x_p)$$

$$m = (y_p - y_q)/(x_p - x_q)$$

The point-slope equation of the line can be determined based on the known coordinates of P or Q. Therefore, either of the following formulas represent the line:

$$y - y_p = m(x - x_p)$$

$$y - y_q = m(x - x_q)$$



**Figure 1.12** Point-slope plot of the equation y + 55 = -2(x + 85).

# Equation of parabola

The Cartesian-coordinate graph of a quadratic equation takes the form of a *parabola*. Suppose the following equation is given:

$$y = ax^2 + bx + c$$

where  $a \neq 0$ . (If a = 0, then the equation is linear, not quadratic.) To plot a graph of the above equation, first determine the coordinates of the point  $(x_0, y_0)$  where:

$$x_0 = -b/(2a)$$

$$y_0 = c - b^2/(4a)$$

This point represents the *base point* of the parabola; that is, the point at which the curvature is sharpest, and at which the slope of a line tangent to the curve is zero. Once this point is known, find four more points by "plugging in" values of x somewhat greater than and less than  $x_0$  and determining the correspond-

ing *y*-values. These *x*-values, call them  $x_{-2}$ ,  $x_{-1}$ ,  $x_1$ , and  $x_2$ , should be equally spaced on either side of  $x_0$ , such that:

$$x_{-2} < x_{-1} < x_0 < x_1 < x_2$$
 $x_{-1} - x_{-2} = x_0 - x_{-1} = x_1 - x_0 = x_2 - x_1$ 

This will yield five points that lie along the parabola, and that are symmetrical relative to the axis of the curve. The graph can then be inferred, provided that the points are judiciously chosen. Some trial and error might be required. If a>0, the parabola will open upward. If a<0, the parabola will open downward.

*Example A.* Consider the following formula:

$$y = x^2 + 2x + 1$$

The base point is:

$$x_0 = -2/2 = -1$$

$$y_0 = 1 - 4/4 = 1 - 1 = 0$$

$$\therefore$$

$$(x_0, y_0) = (-1, 0)$$

This point is plotted first. Next, consider the following points:

$$x_{-2} = x_0 - 2 = -3$$

$$y_{-2} = (-3)^2 + 2(-3) + 1 = 9 - 6 + 1 = 4$$

$$\vdots$$

$$(x_{-2}, y_{-2}) = (-3, 4)$$

$$x_{-1} = x_0 - 1 = -2$$

$$y_{-1} = (-2)^2 + 2(-2) + 1 = 4 - 4 + 1 = 1$$

$$\vdots$$

$$(x_{-1}, y_{-1}) = (-2, 1)$$

$$x_1 = x_0 + 1 = 0$$

$$y_1 = (0)^2 + 2(0) + 1 = 0 + 0 + 1 = 1$$

$$\vdots$$

$$(x_1, y_1) = (0, 1)$$

$$x_2 = x_0 + 2 = 1$$

$$y_2 = (1)^2 + 2(1) + 1 = 1 + 2 + 1 = 4$$

$$\vdots$$

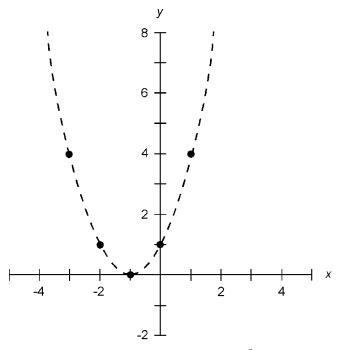
$$(x_2, y_2) = (1, 4)$$

The five known points are plotted as shown in Fig. 1.13. From these, the curve can be inferred.

Example B. Consider the following formula:

$$y = -2x^2 + 4x - 5$$

The base point is:



**Figure 1.13** Plot of the parabola  $y = x^2 + 2x + 1$ .

$$x_0 = -4/-4 = 1$$

$$y_0 = -5 - 16/-8 = -5 + 2 = -3$$

$$\therefore$$

$$(x_0, y_0) = (1, -3)$$

This point is plotted first. Next, consider the following points:

$$x_{-2} = x_0 - 2 = -1$$

$$y_{-2} = -2(-1)^2 + 4(-1) - 5 = -2 - 4 - 5 = -11$$

$$\vdots$$

$$(x_{-2}, y_{-2}) = (-1, -11)$$

$$x_{-1} = x_0 - 1 = 0$$

$$y_{-2} = -2(0)^2 + 4(0) - 5 = -5$$

$$\vdots$$

$$(x_{-1}, y_{-1}) = (0, -5)$$

$$x_1 = x_0 + 1 = 2$$

$$y_{-2} = -2(2)^2 + 4(2) + 5 = -8 + 8 - 5 = -5$$

$$\vdots$$

$$(x_1, y_1) = (2, -5)$$

$$x_2 = x_0 + 2 = 3$$

$$y_{-2} = -2(3)^2 + 4(3) + 5 = -18 + 12 - 5 = -11$$

$$\vdots$$

$$(x_2, y_2) = (3, -11)$$

The five known points are plotted as shown in Fig. 1.14. From these, the curve can be inferred.

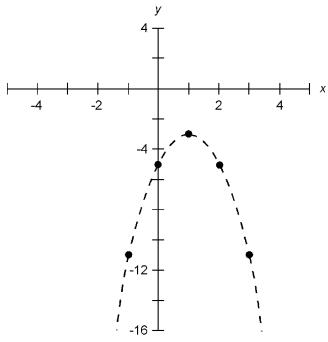


Figure 1.14 Plot of  $y = -2x^2 + 4x - 5$ .

# **Equation of circle**

The general form for the equation of a *circle* in the *xy*-plane is given by the following formula:

$$(x - x_0)^2 + (y - y_0)^2 = r^2$$

where  $(x_0, y_0)$  represents the coordinates of the center of the circle, and r represents the radius. This is illustrated in Fig. 1.15. In the special case where the circle is centered at the origin, the formula becomes:

$$x^2 + y^2 = r^2$$

Such a circle intersects the x axis at the points (r,0) and (-r,0); it intersects the y axis at the points (0,r) and (0,-r). An even more specific case is the so-called *unit circle*:

$$x^2 + y^2 = 1$$

This curve intersects the x axis at the points (1,0) and (-1,0); it also intersects the y axis at the points (0,1) and (0,-1). The

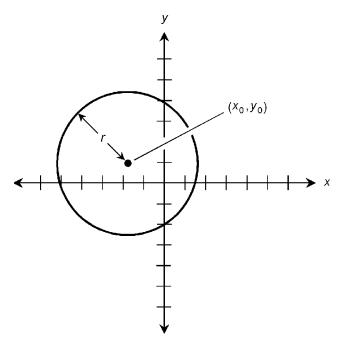


Figure 1.15 Plot of  $(x - x_0)^2 + (y - y_0)^2 = r^2$ .

unit circle is the basis for the definitions of the *circular trigo-nometric functions*.

## **Equation of ellipse**

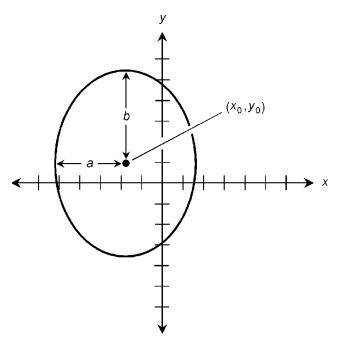
The general form for the equation of an *ellipse* in the *xy*-plane is given by the following formula:

$$(x - x_0)^2/a^2 + (y - y_0)^2/b^2 = 1$$

where  $(x_0, y_0)$  represents the coordinates of the center of the ellipse, a represents the distance from  $(x_0, y_0)$  to the curve as measured parallel to the x axis, and b represents the distance from  $(x_0, y_0)$  to the curve as measured parallel to the y axis. This is illustrated in Fig. 1.16. The values 2a and 2b represent the lengths of the axes of the ellipse; the greater value is the length of the major axis, and the lesser value is the length of the minor axis. In the special case where the ellipse is centered at the origin, the formula becomes:

$$x^2/a^2 + y^2/b^2 = 1$$

Such an ellipse intersects the x axis at the points (a,0) and (-a,0); it intersects the y axis at the points (0,b) and (0,-b).



**Figure 1.16** Plot of the ellipse  $(x - x_0)^2/a^2 + (y - y_0)^2/b^2 = 1$ .

## Equation of hyperbola

The general form for the equation of a *hyperbola* in the *xy*-plane is given by the following formula:

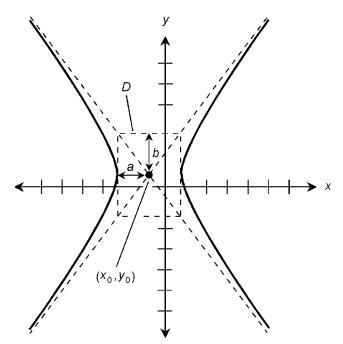
$$(x - x_0)^2/a^2 - (y - y_0)^2/b^2 = 1$$

where  $(x_0, y_0)$  represents the coordinates of the center of the hyperbola. Let D represent a rectangle whose center is at  $(x_0, y_0)$ , whose vertical edges are tangent to the hyperbola, and whose vertices (corners) lie on the *asymptotes* of the hyperbola (Fig. 1.17). Then a represents the distance from  $(x_0, y_0)$  to D as measured parallel to the x axis, and b represents the distance from  $(x_0, y_0)$  to D as measured parallel to the y axis. The values 2a and 2b represent the lengths of the *axes* of the hyperbola; the greater value is the length of the *major axis*, and the lesser value is the length of the *minor axis*. In the special case where the hyperbola is centered at the origin, the formula becomes:

$$x^2/a^2 - y^2/b^2 = 1$$

An even more specific case is the so-called *unit hyperbola*, the basis for the definitions of the *hyperbolic trigonometric functions*:

$$x^2 - y^2 = 1$$



**Figure 1.17** Plot of the hyperbola  $(x - x_0)^2/a^2 - (y - y_0)^2/b^2 = 1$ .

## Graphic solution of pairs of equations

The solutions of pairs of equations can be depicted by graphs. Solutions appear as intersection points between the graphs of the equations in question.

*Example A.* Refer to Example A from "Solving  $2\times 2$  general equations" above:

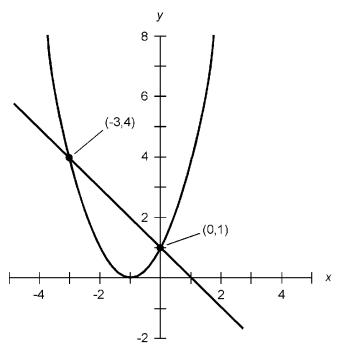
$$y = x^2 + 2x + 1$$
$$y = -x + 1$$

These equations are graphed in Fig. 1.18. The line crosses the parabola at two points, indicating that there are two solutions of this set of simultaneous equations. The coordinates of the points, corresponding to the solutions, are:

$$(x_1, y_1) = (-3, 4)$$

$$(x_2, y_2) = (0, 1)$$

*Example B.* Refer to Example B from "Solving  $2\times 2$  general equations" above:



**Figure 1.18** Graphic depiction of solutions of  $y = x^2 + 2x + 1$  and y = -x + 1.

$$y = -2x^2 + 4x - 5$$
$$y = -2x - 5$$

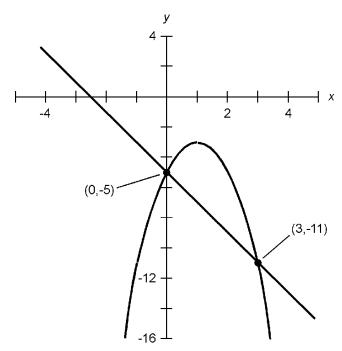
These equations are graphed in Fig. 1.19. The line crosses the parabola at two points, indicating that there are two solutions of this set of simultaneous equations. The coordinates of the points, corresponding to the solutions, are:

$$(x_1, y_1) = (3, -11)$$

$$(x_2,y_2) = (0,-5)$$

## The Polar Plane

The *polar coordinate plane* is an alternative way of expressing the positions of points, and of graphing equations and relations, in two dimensions. The independent variable is plotted as the distance or radius r from the origin, and the dependent variable is plotted as an angle  $\theta$  relative to a reference axis. Figure 1.20 shows the polar system generally used in mathematics, physical science, and engineering;  $\theta$  is in radians and is plotted counter-



**Figure 1.19** Graphic depiction of solutions of  $y = -2x^2 + 4x - 5$  and y = -2x - 5.

clockwise from the ray extending to the right. In the sections that follow, this scheme is used. Figure 1.21 shows the polar system employed in wireless communications, broadcasting, location, and navigation;  $\theta$  is in degrees and is plotted clockwise from the ray extending upwards (corresponding to geographic north).

## Cartesian vs. polar coordinates

Let  $(x_0, y_0)$  represent the coordinates of a point in the Cartesian plane. The coordinates  $(r_0, \theta_0)$  of the same point in the polar plane are given by:

$$r_0 = (x_0^2 + y_0^2)^{1/2}$$

$$\theta_0 = \tan^{-1} \left( y_0 / x_0 \right)$$

Polar coordinates are converted to Cartesian coordinates by the following formulas:

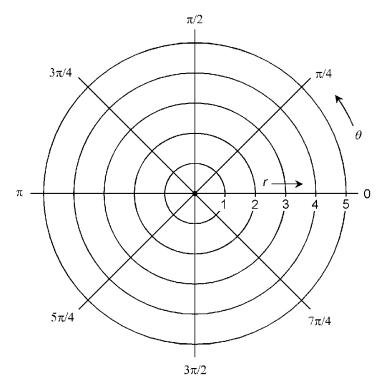


Figure 1.20 The polar plane for mathematics and physical sciences.

$$x_0 = r_0 \cos \theta_0$$

$$y_0 = r_0 \sin \, \theta_0$$

## **Equation of circle**

The equation of a *circle* centered at the origin in the polar plane is given by the following formula:

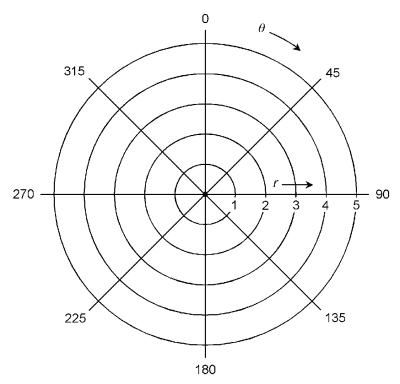
$$r = a$$

where a is a real number and a > 0. This is illustrated in Fig. 1.22.

The general form for the equation of a circle passing through the origin, and centered at the point  $(r_0, \theta_0)$  in the polar plane is given by:

$$r = 2r_0 \cos (\theta - \theta_0)$$

This is illustrated in Fig. 1.23.



**Figure 1.21** The polar plane for wireless engineering, broadcast engineering, navigation, and location.

# Equation of ellipse centered at origin

The equation of an *ellipse* centered at the origin in the polar plane is given by the following formula:

$$r = ab/(a^2 \sin^2 \theta + b^2 \cos^2 \theta)^{1/2}$$

where a represents the distance from the origin to the curve as measured along the "horizontal" ray  $\theta=0$ , and b represents the distance from the origin to the curve as measured along the "vertical" ray  $\theta=\pi/2$ . This is illustrated in Fig. 1.24. The values 2a and 2b represent the lengths of the axes of the ellipse; the greater value is the length of the  $major\ axis$ , and the lesser value is the length of the  $minor\ axis$ .

# Equation of hyperbola centered at origin

The equation of a *hyperbola* centered at the origin in the polar plane is given by the following formula:

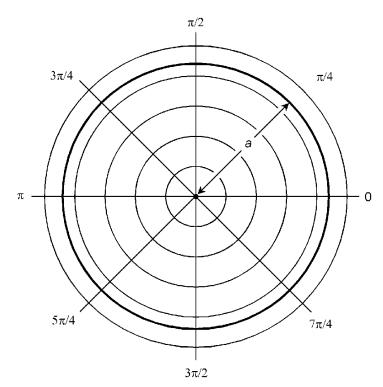


Figure 1.22 Polar graph of circle centered at the origin.

$$r = ab/(a^2 \sin^2 \theta - b^2 \cos^2 \theta)^{1/2}$$

Let D represent a rectangle whose center is at the origin, whose vertical edges are tangent to the hyperbola, and whose vertices (corners) lie on the *asymptotes* of the hyperbola (Fig. 1.25). Then a represents the distance from the origin to D as measured along the "horizontal" ray  $\theta=0$ , and b represents the distance from the origin to D as measured along the "vertical" ray  $\theta=\pi/2$ . The values 2a and 2b represent the lengths of the *axes* of the hyperbola; the greater value is the length of the *major axis*, and the lesser value is the length of the *minor axis*.

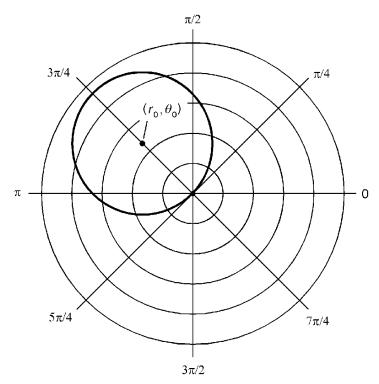
# **Equation of lemniscate**

The equation of a *lemniscate* centered at the origin in the polar plane is given by the following formula:

$$r = a (\cos 2\theta)^{1/2}$$

where a is a real number and a > 0. This is illustrated in Fig. 1.26. The area A of each loop of the figure is given by:

$$A = a^2$$



**Figure 1.23** Polar graph of circle passing through the origin.

#### Equation of three-leafed rose

The equation of a *three-leafed rose* centered at the origin in the polar plane is given by either of the following two formulas:

$$r = a \cos 3\theta$$

$$r = a \sin 3\theta$$

where a is a real number and a > 0. The cosine curve is illustrated in Fig. 1.27A; the sine curve is illustrated in Fig. 1.27B.

#### **Equation of four-leafed rose**

The equation of a *four-leafed rose* centered at the origin in the polar plane is given by either of the following two formulas:

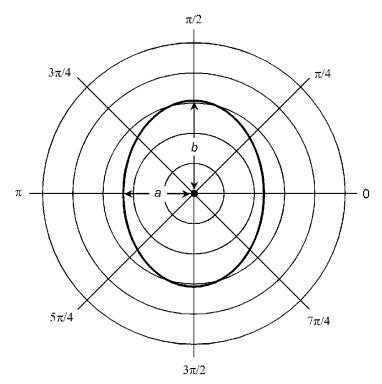


Figure 1.24 Polar graph of ellipse centered at the origin.

$$r = a \cos 2\theta$$

$$r = a \sin 2\theta$$

where a is a real number and a > 0. The cosine curve is illustrated in Fig. 1.28A; the sine curve is illustrated in Fig. 1.28B.

## **Equation of spiral**

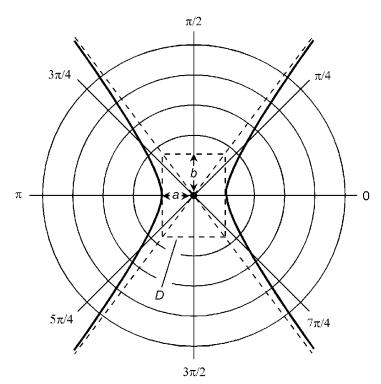
The equation of a *spiral* centered at the origin in the polar plane is given by the following formula:

$$r = a\theta$$

where a is a real number and a > 0. This is illustrated in Fig. 1.29.

## **Equation of cardioid**

The equation of a *cardioid* centered at the origin in the polar plane is given by the following formula:



**Figure 1.25** Polar graph of hyperbola centered at the origin.

$$r = 2a (1 + \cos \theta)$$

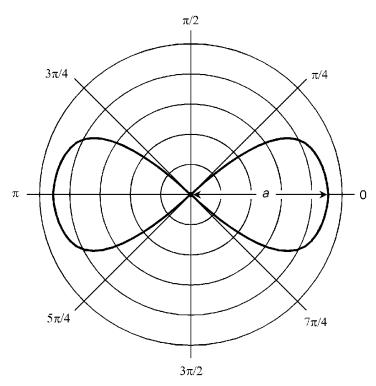
where a is a real number and a > 0. This is illustrated in Fig. 1.30.

# **Other Coordinate Systems**

The following paragraphs describe other coordinate systems that are used in scientific and engineering applications.

## Latitude and longitude

Latitude and longitude angles uniquely define the positions of points on the surface of a sphere or in the sky. The scheme for geographic locations on the earth is illustrated in Fig. 1.31A. The polar axis connects two specified points at antipodes on the sphere. These points are assigned latitude  $\theta = 90^{\circ}$  (north pole) and  $\theta = -90^{\circ}$  (south pole). The equatorial axis runs outward



**Figure 1.26** Polar graph of lemniscate centered at the origin.

from the center of the sphere at a 90° angle to the polar axis. It is assigned longitude  $\phi = 0$ °. Latitude  $\theta$  is measured positively (north) and negatively (south) relative to the plane of the equator. Longitude  $\phi$  is measured counterclockwise (east) and clockwise (west) relative to the equatorial axis. The angles are restricted as follows:

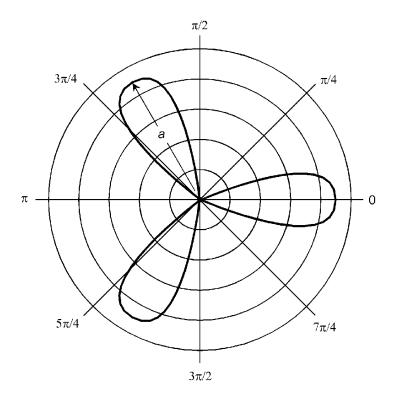
$$-90^{\circ} \le \theta \le 90^{\circ}$$
$$-180^{\circ} < \phi \le 180^{\circ}$$

On the earth's surface, the half-circle connecting the 0° longitude line with the poles passes through Greenwich, England and is known as the *Greenwich meridian* or the *prime meridian*. Longitude angles are defined with respect to this meridian.

#### **Celestial coordinates**

Celestial latitude and celestial longitude are extensions of the earth's latitude and longitude into the heavens. Figure 1.31A,





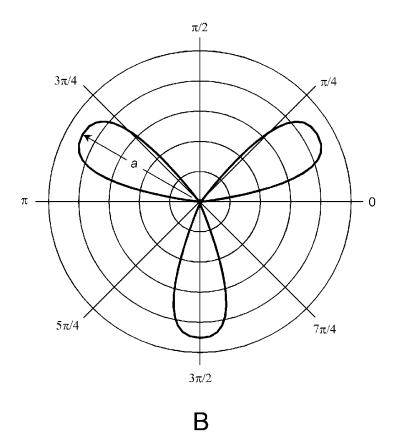
A

**Figure 1.27A** Polar graph of three-leafed rose  $r = a \cos 3\theta$  centered at the origin.

the same set of coordinates used for geographic latitude and longitude, applies to this system. An object whose celestial latitude and longitude coordinates are  $(\theta,\phi)$  appears at the zenith in the sky from the point on the earth's surface whose latitude and longitude coordinates are  $(\theta,\phi)$ .

Declination and right ascension define the positions of objects in the sky relative to the stars. Figure 1.31B applies to this system. Declination  $(\theta)$  is identical to celestial latitude. Right ascension  $(\phi)$  is measured eastward from the vernal equinox (the position of the sun in the heavens at the moment spring begins in the northern hemisphere). The angles are restricted as follows:

$$-90^{\circ} \le \theta \le 90^{\circ}$$
$$0^{\circ} \le \phi < 360^{\circ}$$



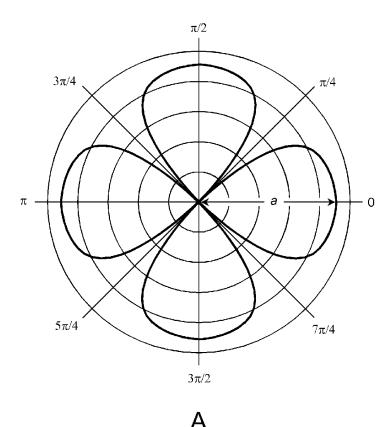
**Figure 1.27B** Polar graph of three-leafed rose  $r = a \sin 3\theta$  centered at the origin.

# Cartesian three-space

An extension of rectangular coordinates into three dimensions is *Cartesian three-space* (Fig. 1.32), also called *xyz-space*. Independent variables are usually plotted along the x and y axes; the dependent variable is plotted along the z axis. The scales are normally linear, although the divisions need not represent the same increments. Variations of this scheme can employ logarithmic graduations for one, two, or all three scales.

# Cylindrical coordinates

Figure 1.33 shows a system of *cylindrical coordinates* for specifying the positions of points in three-space. Given a set of Cartesian coordinates or *xyz*-space, an angle  $\phi$  is defined in the *xy*-plane, measured in radians counterclockwise from the *x* axis.



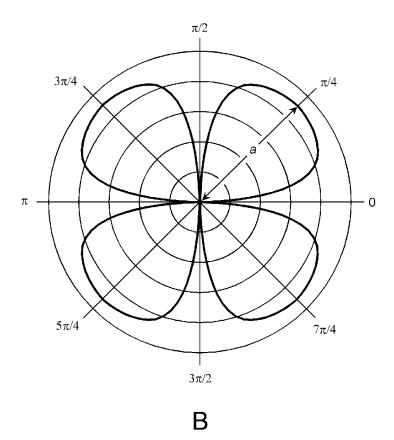
**Figure 1.28A** Polar graph of four-leafed rose  $r=a\cos 2\theta$  centered at the origin.

Given a point P in space, consider its projection P' onto the xy-plane. The position of P is defined by the ordered triple  $(\phi,r,z)$  such that:

 $\phi$  = angle between P' and the x axis in the xy-plane r = distance (radius) from P to the origin z = distance (altitude) of P above the xy-plane

## Spherical coordinates

Figure 1.34 shows a system of *spherical coordinates* for defining points in space. This scheme is identical to the system for declination and right ascension, with the addition of a radius vector r representing the distance of point P from the origin. The location of a point P is defined by the ordered triple  $(\theta, \phi, r)$  such that:



**Figure 1.28B** Polar graph of four-leafed rose  $r = a \sin 2\theta$  centered at the origin.

 $\theta = \text{declination of } P$ 

 $\phi$  = right ascension of P

r =distance (radius) from P to the origin

In this example, angles are specified in degrees; alternatively they can be expressed in radians. There are several variations of this system, all of which are commonly called spherical coordinates.

## Semilog (x-linear) coordinates

Figure 1.35 shows semilogarithmic (semilog) coordinates for defining points in a portion of the xy-plane. The independent-variable axis is linear, and the dependent-variable axis is logarithmic. The numerical values that can be depicted on the y

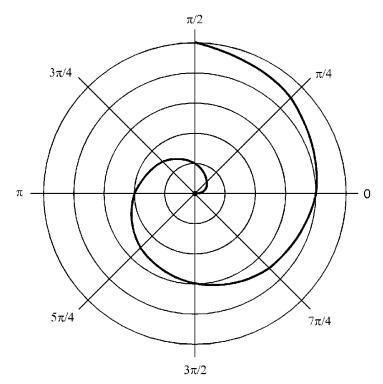


Figure 1.29 Polar graph of spiral centered at the origin.

axis are restricted to one sign or the other, positive or negative. In this example, functions can be plotted with domains and ranges as follows:

$$-1 \le x \le 1$$
$$0.1 \le y \le 10$$

The y axis in Fig. 1.35 spans two orders of magnitude (powers of 10). The span could be larger or smaller than this, but in any case the y values cannot extend to zero. In the example shown here, only portions of the first and second quadrants of the xy-plane can be depicted. If the y axis were inverted (its values made negative), the resulting plane would cover corresponding parts of the third and fourth quadrants.

# Semilog (y-linear) coordinates

Figure 1.36 shows semilog coordinates for defining points in a portion of the *xy*-plane. The independent-variable axis is logarithmic, and the dependent-variable axis is linear. The numer-

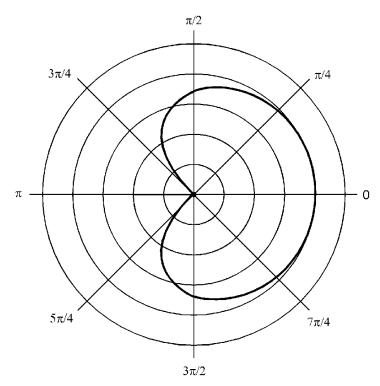


Figure 1.30 Polar graph of cardioid centered at the origin.

ical values that can be depicted on the x axis are restricted to one sign or the other (positive or negative). In this example, functions can be plotted with domains and ranges as follows:

$$0.1 \le x \le 10$$
$$-1 \le y \le 1$$

The *x* axis in Fig. 1.36 spans two orders of magnitude (powers of 10). The span could be larger or smaller, but in any case the *x* values cannot extend to zero. In the example shown here, only portions of the first and fourth quadrants of the *xy*-plane can be depicted. If the *x* axis were inverted (its values made negative), the resulting plane would cover corresponding parts of the second and third quadrants.

# Log-log coordinates

Figure 1.37 shows *log-log coordinates* for defining points in a portion of the *xy*-plane. Both axes are logarithmic. The numer-

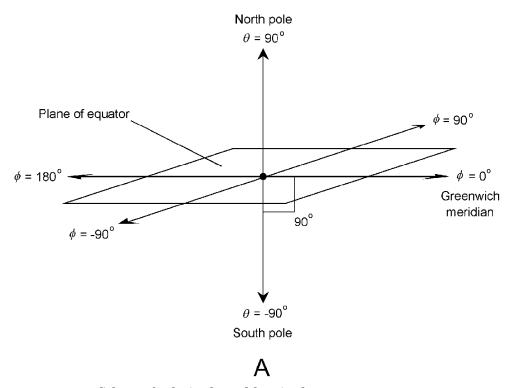


Figure 1.31A Scheme for latitude and longitude.

ical values that can be depicted on either axis are restricted to one sign or the other, positive or negative. In this example, functions can be plotted with domains and ranges as follows:

$$0.1 \le x \le 10$$

$$0.1 \le y \le 10$$

The axes in Fig. 1.37 span two orders of magnitude (powers of 10). The span of either axis could be larger or smaller, but in any case the values cannot extend to zero. In the example shown here, only a portion of the first quadrant of the *xy*-plane can be depicted. By inverting the signs of one or both axes, corresponding portions of any of the other three quadrants can be covered.

## Geometric xy-coordinates

Figure 1.38 shows an *xy*-coordinate system on which both scales are graduated geometrically. The points corresponding to 1 on

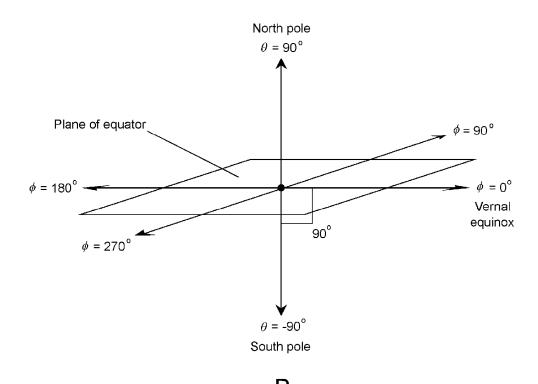


Figure 1.31B Scheme for declination and right ascension.

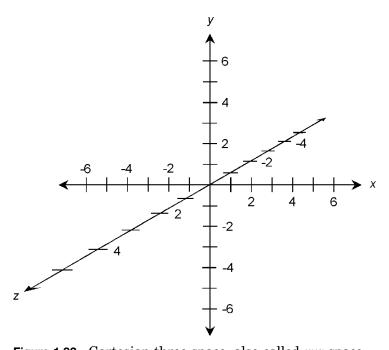
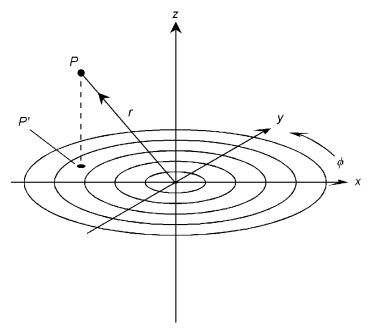


Figure 1.32 Cartesian three-space, also called *xyz*-space.



 $\begin{tabular}{ll} \textbf{Figure 1.33} & Cylindrical coordinates for defining points in three-space. \end{tabular}$ 

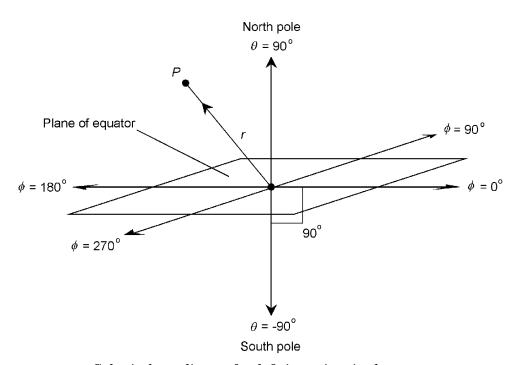
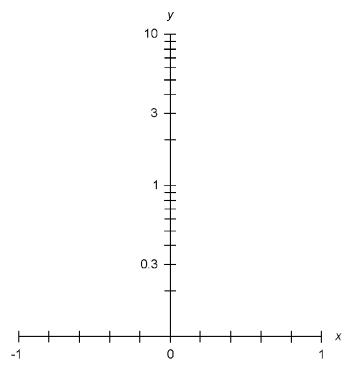
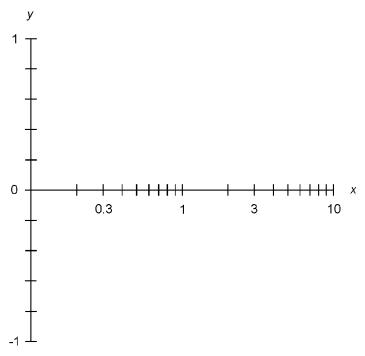


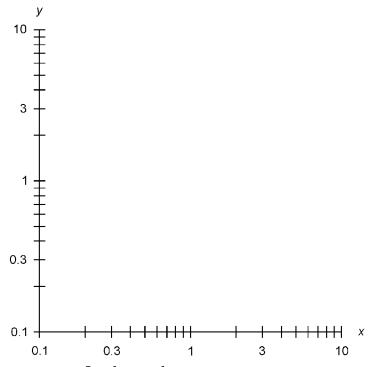
Figure 1.34 Spherical coordinates for defining points in three-space.



**Figure 1.35** Semilog xy-plane with linear x axis and logarithmic y axis.



**Figure 1.36** Semilog xy-plane with logarithmic x axis and linear y axis.



**Figure 1.37** Log-log *xy*-plane.

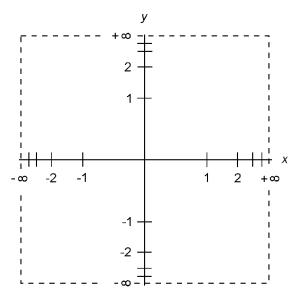


Figure 1.38 Geometric *xy*-plane.

the axes are halfway between the origin and the positive outer ends, which are labeled  $+\infty$ . The points corresponding to -1 on the axes are halfway between the origin and the negative outer ends, which are labeled  $-\infty$ . Succeeding integer points are placed halfway between previous integers (next closest to zero) and the outer ends. The result of this scheme is that the entire coordinate xy-plane is depicted within a finite open square.

The domain and/or range scales of this coordinate system can be expanded or compressed by multiplying all the values on either axis or both axes by a constant. This allows various relations and functions to be plotted, minimizing distortion in particular regions of interest. Distortion relative to the Cartesian (conventional rectangular) *xy*-plane is greatest near the periphery, and is least near the origin.

## Geometric polar plane

Figure 1.39 shows a polar plane on which the radial scale is graduated geometrically. The point corresponding to 1 on the r

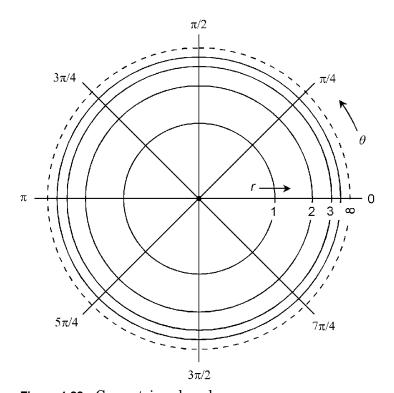


Figure 1.39 Geometric polar plane.

axis is halfway between the origin and the outer periphery, which is labeled  $\infty$ . Succeeding integer points are placed halfway between previous integer points and the outer periphery. The result of this scheme is that the entire polar coordinate polar plane is depicted within a finite open circle.

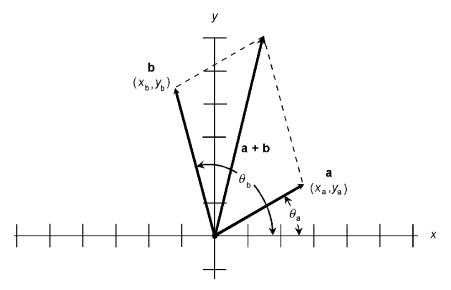
The radial scale of this coordinate system can be expanded or compressed by multiplying all the values on the r axis by a constant. This allows various relations and functions to be plotted, minimizing distortion in particular regions of interest. Distortion relative to the conventional polar coordinate plane is greatest near the periphery, and is least near the origin.

## **Vector Algebra**

A *vector* is a mathematical expression for a quantity exhibiting two independently variable properties: *magnitude* and *direction*.

## Vectors in the xy-plane

In the *xy*-plane, vectors **a** and **b** can be denoted as rays from the origin (0,0) to points  $(x_a,y_a)$  and  $(x_b,y_b)$  as shown in Fig. 1.40. The magnitude of **a**, written  $|\mathbf{a}|$ , is given by:



**Figure 1.40** Vectors in the *xy*-plane.

$$|\mathbf{a}| = (x_a^2 + y_a^2)^{1/2}$$

The direction of **a**, written dir **a**, is the angle  $\theta_a$  that a nonzero vector **a** subtends counterclockwise from the positive x axis:

$$\operatorname{dir} \mathbf{a} = \theta_{a} = \arctan (y_{a}/x_{a}) = \tan^{-1} (y_{a}/x_{a})$$

By convention, the following restrictions hold:

$$0 \le \theta_a < 360$$
 for  $\theta_a$  in degrees

$$0 \le \theta_{\rm a} < 2\pi \ {
m for} \ heta_{
m a} \ {
m in \ radians}$$

The sum of vectors **a** and **b** is:

$$\mathbf{a} + \mathbf{b} = ((x_a + x_b), (y_a + y_b))$$

This sum can be found geometrically by constructing a parallelogram with  $\mathbf{a}$  and  $\mathbf{b}$  as adjacent sides; then  $\mathbf{a} + \mathbf{b}$  is the diagonal of this parallelogram.

The *dot product*, also known as the *scalar product* and written **a** • **b**, of vectors **a** and **b** is a real number given by the formula:

$$\mathbf{a} \cdot \mathbf{b} = x_{\mathbf{a}} x_{\mathbf{b}} + y_{\mathbf{a}} y_{\mathbf{b}}$$

The *cross product*, also known as the *vector product* and written  $\mathbf{a} \times \mathbf{b}$ , of vectors  $\mathbf{a}$  and  $\mathbf{b}$  is a vector perpendicular to the plane containing  $\mathbf{a}$  and  $\mathbf{b}$ . Let  $\theta$  be the angle between vectors  $\mathbf{a}$  and  $\mathbf{b}$ , as measured in the plane containing them both. The magnitude of  $\mathbf{a} \times \mathbf{b}$  is given by the formula:

$$|\mathbf{a} \times \mathbf{b}| = |\mathbf{a}| |\mathbf{b}| \sin \theta$$

If the direction angle  $\theta_b$  is greater than the direction angle  $\theta_a$  (as shown in Fig. 1.40), then  $\mathbf{a} \times \mathbf{b}$  points toward the observer. If  $\theta_b < \theta_a$ , then  $\mathbf{a} \times \mathbf{b}$  points away from the observer.

#### **Vectors in the Polar Plane**

In the polar coordinate plane, vectors  $\bf a$  and  $\bf b$  can be denoted as rays from the origin (0,0) to points  $(r_{\rm a},\theta_{\rm a})$  and  $(r_{\rm b},\theta_{\rm b})$  as shown in Fig. 1.41.

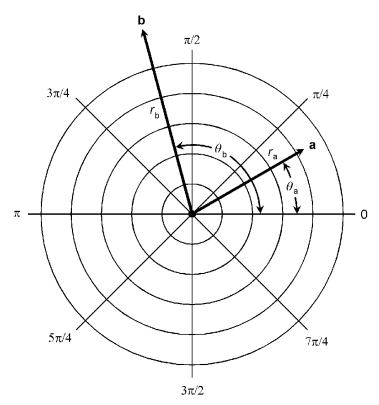


Figure 1.41 Vectors in the polar plane.

The magnitude and direction of vector **a** in the polar coordinate plane are defined directly:

$$|\mathbf{a}| = r_{\mathrm{a}}$$
  $\mathrm{dir} \; \mathbf{a} = heta_{\mathrm{a}}$ 

By convention, the following restrictions hold:

$$r \geq 0$$
 
$$0 \leq \theta_{\rm a} < 360 \ {\rm for} \ \theta_{\rm a} \ {\rm in} \ {\rm degrees}$$
 
$$0 \leq \theta_{\rm a} < 2\pi \ {\rm for} \ \theta_{\rm a} \ {\rm in} \ {\rm radians}$$

The sum of **a** and **b** is best found by converting into rectangular (*xy*-plane) coordinates, adding the vectors according to the formula for the *xy*-plane, and then converting the resultant back to polar coordinates. To convert vector **a** from polar to rectangular coordinates, these formulas apply:

$$x_{a} = r_{a} \cos \theta_{a}$$
$$y_{a} = r_{a} \sin \theta_{a}$$

To convert vector **a** from rectangular coordinates to polar coordinates, these formulas apply:

$$r_{\rm a} = (x_{\rm a}^2 + y_{\rm a}^2)^{1/2}$$
  
 $\theta_{\rm a} = \arctan(y_{\rm a}/x_{\rm a}) = \tan^{-1}(y_{\rm a}/x_{\rm a})$ 

Let  $r_a$  be the radius of vector  $\mathbf{a}$ , and  $r_b$  be the radius of vector  $\mathbf{b}$  in the polar plane. Then the dot product of  $\mathbf{a}$  and  $\mathbf{b}$  is given by:

$$\mathbf{a} \cdot \mathbf{b} = |\mathbf{a}| |\mathbf{b}| \cos (\theta_{\mathbf{b}} - \theta_{\mathbf{a}})$$
  
=  $r_{\mathbf{a}} r_{\mathbf{b}} \cos (\theta_{\mathbf{b}} - \theta_{\mathbf{a}})$ 

The cross product of **a** and **b** is perpendicular to the polar plane. Its magnitude is given by:

$$|\mathbf{a} \times \mathbf{b}| = |\mathbf{a}| |\mathbf{b}| \sin (\theta_{b} - \theta_{a})$$
  
=  $r_{a}r_{b} \sin (\theta_{b} - \theta_{a})$ 

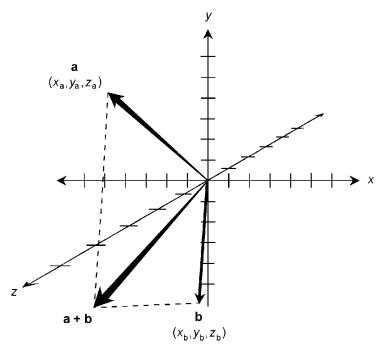
If  $\theta_b > \theta_a$  (as is the case in Fig. 1.41), then  $\mathbf{a} \times \mathbf{b}$  points toward the observer. If  $\theta_b < \theta_a$ , then  $\mathbf{a} \times \mathbf{b}$  points away from the observer.

## Vectors in xyz-space

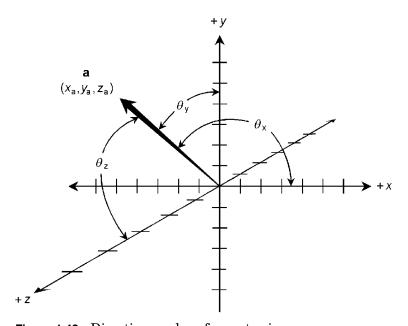
In rectangular xyz-space, vectors **a** and **b** can be denoted as rays from the origin (0,0,0) to points  $(x_a,y_a,z_a)$  and  $(x_b,y_b,z_b)$  as shown in Fig. 1.42. The magnitude of **a**, written  $|\mathbf{a}|$ , is given by:

$$|\mathbf{a}| = (x_a^2 + y_a^2 + z_a^2)^{1/2}$$

The direction of **a** is denoted by measuring the angles  $\theta_x$ ,  $\theta_y$ , and  $\theta_z$  that the vector **a** subtends relative to the positive x, y, and z axes respectively (Fig. 1.43). These angles, expressed in radians as an ordered triple  $(\theta_x, \theta_y, \theta_z)$ , are the *direction angles* of **a**. Often the cosines of these angles are specified. These are the *direction cosines* of **a**:



**Figure 1.42** Vectors in *xyz*-space. This is a perspective drawing, so the vector-addition parallelogram appears distorted.



**Figure 1.43** Direction angles of a vector in *xyz*-space.

$$dir \mathbf{a} = (\alpha, \beta, \gamma)$$

$$\alpha = \cos \theta_x$$

$$\beta = \cos \theta_y$$

$$\gamma = \cos \theta_z$$

The sum of vectors **a** and **b** is:

$$\mathbf{a} + \mathbf{b} = ((x_a + x_b), (y_a + y_b), (z_a + z_b))$$

This sum can, as in the two-dimensional case, be found geometrically by constructing a parallelogram with  $\mathbf{a}$  and  $\mathbf{b}$  as adjacent sides. The sum  $\mathbf{a} + \mathbf{b}$  is the diagonal.

The dot product  $\mathbf{a} \cdot \mathbf{b}$  of two vectors  $\mathbf{a}$  and  $\mathbf{b}$  in xyz-space is a real number given by the formula:

$$\mathbf{a} \cdot \mathbf{b} = x_{\mathbf{a}} x_{\mathbf{b}} + y_{\mathbf{a}} y_{\mathbf{b}} + z_{\mathbf{a}} z_{\mathbf{b}}$$

The cross product  $\mathbf{a} \times \mathbf{b}$  of vectors  $\mathbf{a}$  and  $\mathbf{b}$  in *xyz*-space is a vector perpendicular to the plane P containing both  $\mathbf{a}$  and  $\mathbf{b}$ , and whose magnitude is given by the formula:

$$|\mathbf{a} \times \mathbf{b}| = |\mathbf{a}| |\mathbf{b}| \sin \theta_{ab},$$

where  $\theta_{ab}$  is the smaller angle between **a** and **b** as measured in P. Vector  $\mathbf{a} \times \mathbf{b}$  is perpendicular to P. If **a** and **b** are observed from some point on a line perpendicular to P and intersecting P at the origin, and  $\theta_{ab}$  is expressed counterclockwise from **a** to  $\mathbf{b}$ , then  $\mathbf{a} \times \mathbf{b}$  points toward the observer. If **a** and **b** are observed from some point on a line perpendicular to P and intersecting P at the origin, and  $\theta_{ab}$  is expressed clockwise from **a** to  $\mathbf{b}$ , then  $\mathbf{a} \times \mathbf{b}$  points away from the observer.

#### Standard and nonstandard form

In most discussions, vectors are expressed as rays whose origins coincide with the origins of the coordinate systems in which they are denoted. This is the *standard form of a vector*. In standard form, a vector can be depicted as an ordered set of coordinates such as (x,y,z) = (3,-5,5) or  $(r,\theta) = (10,\pi/4)$ . In rectangular coordinates, the origin of a vector does not have to coincide

with the origin of the coordinate system, but it is customary to place it there unless there is a reason to place it elsewhere.

In the xy-plane. In two-dimensional Cartesian coordinates, suppose that the end points of a vector  $\mathbf{a}'$  are  $P_1$  and  $P_2$ , defined as follows:

$$P_1 = (x_1, y_1)$$

$$P_2 = (x_2, y_2)$$

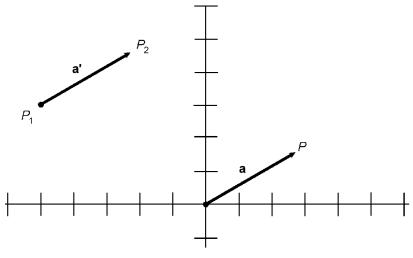
where  $(x_1,y_1)$  represents the origin of the vector; that is, the direction of the vector is from  $P_1$  to  $P_2$ . Then the standard form of  $\mathbf{a}'$ , denoted  $\mathbf{a}$ , is defined by point P such that:

$$P = (x,y) = ((x_2 - x_1),(y_2 - y_1))$$

The two vectors **a** and **a**' represent the same quantity. In effect they are identical because they have the same magnitude and the same direction, even though their end points differ (Fig. 1.44).

In the polar plane. Vectors in polar coordinates are always denoted in standard form, that is, with their origins at  $(r,\theta) = (0,0)$ .

In xyz-space. In three-dimensional Cartesian coordinates, suppose that the end points of a vector  $\mathbf{a}'$  are  $P_1$  and  $P_2$ , defined as follows:



**Figure 1.44** Standard and nonstandard forms of a vector in the *xy*-plane.

$$P_1 = (x_1, y_1, z_1)$$

$$P_2 = (x_2, y_2, z_2)$$

where  $(x_1,y_1,z_1)$  represents the origin of the vector; that is, the direction of the vector is from  $P_1$  to  $P_2$ . Then the standard form of  $\mathbf{a}'$ , call it  $\mathbf{a}$ , is defined by point P such that:

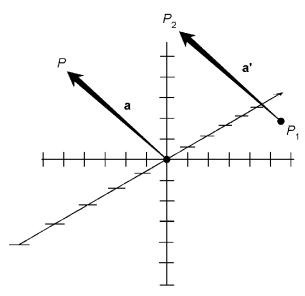
$$P = (x,y,z) = ((x_2 - x_1),(y_2 - y_1),(z_2 - z_1))$$

The two vectors **a** and **a**' represent the same quantity. In effect they are identical, because they have the same magnitude and the same direction, even though their end points differ (Fig. 1.45).

## **Equality of vectors**

Two vectors  $\mathbf{a}$  and  $\mathbf{b}$  are *equal* (written  $\mathbf{a} = \mathbf{b}$ ) if and only if they have the same magnitude and direction. The end points of the vectors need not coincide, unless both vectors are denoted in standard form.

*In the xy-plane*. In two-dimensional Cartesian coordinates, suppose the end points of vector **a** are  $(x_{a1}, y_{a1})$  and  $(x_{a2}, y_{a2})$ . Suppose the end points of vector **b** are  $(x_{b1}, y_{b1})$  and  $(x_{b2}, y_{b2})$ . Further



**Figure 1.45** Standard and nonstandard forms of a vector in *xyz*-space.

suppose that no two of these points coincide. Then  $\mathbf{a} = \mathbf{b}$  if and only if the following equations hold:

$$x_{\rm b1} - x_{\rm b2} = x_{\rm a1} - x_{\rm a2}$$

$$y_{b1} - y_{b2} = y_{a1} - y_{a2}$$

In the polar plane. In two-dimensional polar coordinates, suppose the end points of vector  $\mathbf{a}$  are (0,0) and  $(r_{\rm a},\theta_{\rm a})$ , and the end points of vector  $\mathbf{b}$  are (0,0) and  $(r_{\rm b},\theta_{\rm b})$ . Then  $\mathbf{a}=\mathbf{b}$  if and only if the following equations hold:

$$r_{\rm a} = r_{\rm b}$$

$$\theta_{\rm a} = \theta_{\rm b}$$

In xyz-space. In three-dimensional Cartesian coordinates, suppose the end points of vector  $\mathbf{a}$  are  $(x_{a1}, y_{a1}, z_{a1})$  and  $(x_{a2}, y_{a2}, z_{a2})$ . Suppose the end points of vector  $\mathbf{b}$  are  $(x_{b1}, y_{b1}, z_{b1})$  and  $(x_{b2}, y_{b2}, z_{b2})$ . Further suppose that no two of these points coincide. Then  $\mathbf{a} = \mathbf{b}$  if and only if the following equations hold:

$$x_{b1} - x_{b2} = x_{a1} - x_{a2}$$

$$y_{b1} - y_{b2} = y_{a1} - y_{a2}$$

$$z_{\rm b1} - z_{\rm b2} = z_{\rm a1} - z_{\rm a2}$$

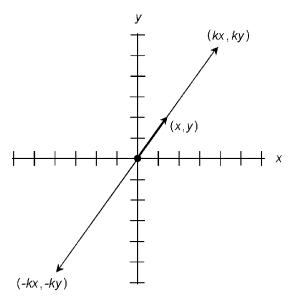
# Multiplication of vector by scalar

When any vector is multiplied by a real-number scalar, the vector magnitude (length) is multiplied by that scalar. The direction (angle or angles) remain(s) unchanged if the scalar is positive, but is exactly reversed if the scalar is negative. The following rules apply to vectors in standard form.

In the xy-plane. In two-dimensional Cartesian coordinates, let vector  $\mathbf{a}$  be defined by the coordinates (x,y) as shown in Fig. 1.46. Suppose  $\mathbf{a}$  is multiplied by a positive real scalar k. Then the following equation holds:

$$k\mathbf{a} = k(x,y) = (kx,ky)$$

If **a** is multiplied by a negative real scalar -k, then:



**Figure 1.46** Multiplication of a vector by a positive real scalar k, and by a negative real scalar -k, in the xy-plane.

$$-k\mathbf{a} = -k(x,y) = (-kx,-ky)$$

In the polar plane. In two-dimensional polar coordinates, let vector **a** be defined by the coordinates  $(r,\theta)$  as shown in Fig. 1.47. Suppose **a** is multiplied by a positive real scalar k. Then the following equation holds:

$$k\mathbf{a} = (kr, \theta)$$

If **a** is multiplied by a negative real scalar -k, then:

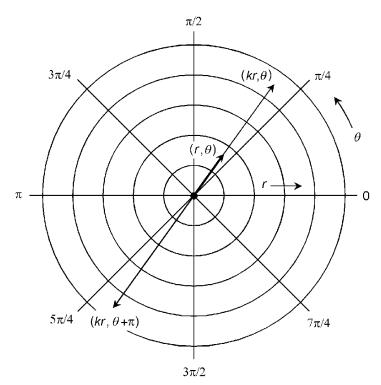
$$-k\mathbf{a} = (kr, \ \theta + \pi)$$

The addition of  $\pi$  (180 angular degrees) to  $\theta$  reverses the direction of **a**. The same effect can be accomplished by adding or subtracting any odd integer multiple of  $\pi$ .

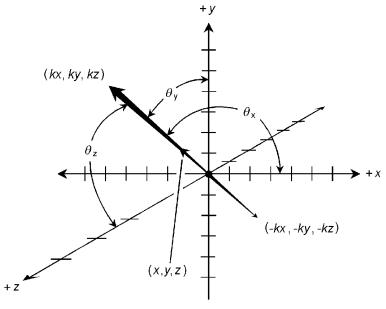
*In xyz-space*. In three-dimensional Cartesian coordinates, let vector  $\mathbf{a}$  be defined by the coordinates (x,y,z) as shown in Fig. 1.48. Suppose  $\mathbf{a}$  is multiplied by a positive real scalar k. Then the following equation holds:

$$k\mathbf{a} = k(x,y,z) = (kx,ky,kz)$$

If **a** is multiplied by a negative real scalar -k, then:



**Figure 1.47** Multiplication of a vector by a positive real scalar k, and by a negative real scalar -k, in the polar plane.



**Figure 1.48** Multiplication of a vector by a positive real scalar k, and by a negative real scalar -k, in xyz-space.

$$-k\mathbf{a} = -k(x,y,z) = (-kx,-ky,-kz)$$

Suppose the direction angles of **a** are represented by  $(\theta_x, \theta_y, \theta_z)$ . Then the direction angles of  $k\mathbf{a}$  are also given by  $(\theta_x, \theta_y, \theta_z)$ . The direction angles of  $-k\mathbf{a}$  are all increased by  $\pi$  (180 angular degrees), so they are represented by  $((\theta_x + \pi), (\theta_y + \pi), (\theta_z + \pi))$ . The same effect can be accomplished by adding or subtracting any odd integer multiple of  $\pi$  to each of these direction angles.

## Commutativity of vector addition

When summing any two vectors, it does not matter in which order the sum is performed. If **a** and **b** are vectors, then:

$$\mathbf{a} + \mathbf{b} = \mathbf{b} + \mathbf{a}$$

In the xy-plane. In two-dimensional Cartesian coordinates, let vector **a** be defined by the coordinates  $(x_a, y_a)$ , and let vector **b** be defined by the coordinates  $(x_b, y_b)$ . The commutativity of vector addition follows directly from the commutativity of the addition of real numbers:

$$\mathbf{a} + \mathbf{b} = (x_{a}, y_{a}) + (x_{b}, y_{b})$$

$$= ((x_{a} + x_{b}), (y_{a} + y_{b}))$$
and
$$\mathbf{b} + \mathbf{a} = (x_{b}, y_{b}) + (x_{a}, y_{a})$$

$$= ((x_{b} + x_{a}), (y_{b} + y_{a}))$$

$$= ((x_{a} + x_{b}), (y_{a} + y_{b}))$$

*In the polar plane*. The sum of **a** and **b** is best found by converting into rectangular (*xy*-plane) coordinates, adding the vectors according to the formula for the *xy*-plane, and then converting the resultant back to polar coordinates.

In xyz-space. In three-dimensional Cartesian coordinates, let vector **a** be defined by the coordinates  $(x_a, y_a, z_a)$ , and let vector **b** be defined by the coordinates  $(x_b, y_b, z_b)$ . The commutativity of vector addition follows directly from the commutativity of the addition of real numbers:

$$\mathbf{a} + \mathbf{b} = (x_{a}, y_{a}, z_{a}) + (x_{b}, y_{b}, z_{b})$$

$$= ((x_{a} + x_{b}), (y_{a} + y_{b}), (z_{a} + z_{b}))$$
and
$$\mathbf{b} + \mathbf{a} = (x_{b}, y_{b}, z_{b}) + (x_{a}, y_{a}, z_{a})$$

$$= ((x_{b} + x_{a}), (y_{b} + y_{a}), (z_{b} + z_{a}))$$

$$= ((x_{a} + x_{b}), (y_{a} + y_{b}), (z_{a} + z_{b}))$$

# Commutativity of vector-scalar multiplication

When a vector is multiplied by a scalar, it does not matter in which order the product is performed. If  $\mathbf{a}$  is a vector and k is a real number, then:

$$k\mathbf{a} = \mathbf{a}k$$

In the xy-plane. In two-dimensional Cartesian coordinates, let vector  $\mathbf{a}$  be defined by the coordinates (x,y). Let k be any real number. The commutativity of vector-scalar multiplication follows directly from the commutativity of the multiplication of real numbers:

$$k\mathbf{a} = k(x,y) = (kx,ky)$$
 and 
$$\mathbf{a}k = (x,y)k = (xk,yk) = (kx,ky)$$

In the polar plane. In two-dimensional polar coordinates, let vector **a** be defined by the coordinates  $(r,\theta)$ . Let k be a real number. If k > 0, then:

$$k\mathbf{a}=k(r,\theta)=(kr,\theta)$$
 and 
$$\mathbf{a}k=(r,\theta)k=(rk,\theta)=(kr,\theta)$$

If k = 0, then:

$$k\mathbf{a} = 0(r,\theta) = (0r,\theta) = (0,\theta) = \text{zero vector}$$
 and

$$\mathbf{a}k = (r,\theta)0 = (r0,\theta) = (0,\theta) = \text{zero vector}$$

Let -k be a negative real; that is, suppose that -k < 0. Then:

$$-k\mathbf{a} = -k(r,\theta) = (kr, \theta + \pi)$$

and

$$\mathbf{a}(-k) = (r,\theta)(-k) = (r(-k),\theta + \pi) = (kr, \theta + \pi)$$

In xyz-space. In three-dimensional Cartesian coordinates, let vector **a** be defined by the coordinates (x,y,z). Let k be any real number. The commutativity of vector-scalar multiplication follows directly from the commutativity of the multiplication of real numbers:

$$k\mathbf{a} = k(x,y,z) = (kx,ky,kz)$$
 and 
$$\mathbf{a}k = (x,y,z)k = (xk,yk,zk) = (kx,ky,kz)$$

## Commutativity of dot product

When the dot product of two vectors is found, it does not matter in which order the vectors are placed. If **a** and **b** are vectors, then:

$$\mathbf{a} \cdot \mathbf{b} = \mathbf{b} \cdot \mathbf{a}$$

In the xy-plane. In two-dimensional Cartesian coordinates, let vector  $\mathbf{a}$  be defined by the coordinates  $(x_{\mathbf{a}}, y_{\mathbf{a}})$ , and let vector  $\mathbf{b}$  be defined by the coordinates  $(x_{\mathbf{b}}, y_{\mathbf{b}})$ . The commutativity of the dot product follows directly from the commutativity of the multiplication of real numbers:

$$\mathbf{a} \cdot \mathbf{b} = x_{a}x_{b} + y_{a}y_{b}$$
and
$$\mathbf{b} \cdot \mathbf{a} = x_{b}x_{a} + y_{b}y_{a}$$

$$= x_{a}x_{b} + y_{a}y_{b}$$

In the polar plane. In two-dimensional polar coordinates, let

vector **a** be defined by  $(r_a, \theta_a)$ ; let vector **b** be defined by  $(r_b, \theta_b)$ . Note that, for any angles  $\theta_a$ ,  $\theta_b$ , and  $\phi$ , the following equations hold:

$$(\theta_{a} - \theta_{b}) = -(\theta_{b} - \theta_{a})$$
$$\cos(-\phi) = \cos\phi$$

The commutativity of the dot product is demonstrated as follows:

$$\mathbf{a} \cdot \mathbf{b} = |\mathbf{a}| |\mathbf{b}| \cos (\theta_{\mathbf{b}} - \theta_{\mathbf{a}})$$

$$= r_{\mathbf{a}} r_{\mathbf{b}} \cos (\theta_{\mathbf{b}} - \theta_{\mathbf{a}})$$
and
$$\mathbf{b} \cdot \mathbf{a} = |\mathbf{b}| |\mathbf{a}| \cos (\theta_{\mathbf{a}} - \theta_{\mathbf{b}})$$

$$= r_{\mathbf{b}} r_{\mathbf{a}} \cos (\theta_{\mathbf{a}} - \theta_{\mathbf{b}})$$

$$= r_{\mathbf{a}} r_{\mathbf{b}} \cos -(\theta_{\mathbf{b}} - \theta_{\mathbf{a}})$$

$$= r_{\mathbf{a}} r_{\mathbf{b}} \cos (\theta_{\mathbf{b}} - \theta_{\mathbf{a}})$$

In xyz-space. In three-dimensional Cartesian coordinates, let vector **a** be defined by the coordinates  $(x_a, y_a, z_a)$ , and let vector **b** be defined by the coordinates  $(x_b, y_b, z_b)$ . The commutativity of the dot product follows directly from the commutativity of the multiplication of real numbers:

$$\mathbf{a} \cdot \mathbf{b} = x_{a}x_{b} + y_{a}y_{b} + z_{a}z_{b}$$
and
$$\mathbf{b} \cdot \mathbf{a} = x_{b}x_{a} + y_{b}y_{a} + z_{b}z_{a}$$

$$= x_{a}x_{b} + y_{a}y_{b} + z_{a}z_{b}$$

# Negative commutativity of cross product

Let  $\theta$  be the angle between two vectors  $\mathbf{a}$  and  $\mathbf{b}$  as measured in the plane containing  $\mathbf{a}$  and  $\mathbf{b}$ . Suppose that  $\theta$  is measured by rotating from  $\mathbf{a}$  to  $\mathbf{b}$ , in the direction such that the angle traversed is less than or equal to  $\pi$  radians. The magnitude of the

cross-product vector is independent of the order in which the cross product is performed. This can be derived from the commutativity of the multiplication of scalars:

$$|\mathbf{a} \times \mathbf{b}| = |\mathbf{a}| |\mathbf{b}| \sin \theta$$
 and  $|\mathbf{b} \times \mathbf{a}| = |\mathbf{b}| |\mathbf{a}| \sin \theta = |\mathbf{a}| |\mathbf{b}| \sin \theta$ 

The direction of  $\mathbf{b} \times \mathbf{a}$  is opposite that of  $\mathbf{a} \times \mathbf{b}$ . The sense of these vectors, and their relationship with  $\mathbf{a}$  and  $\mathbf{b}$ , is shown in the example of Fig. 1.49. From this, it follows that:

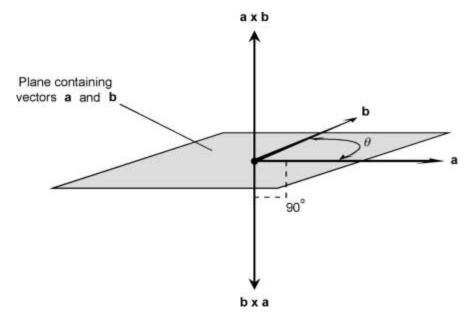
$$\mathbf{b} \times \mathbf{a} = (-1)(\mathbf{a} \times \mathbf{b}) = -(\mathbf{a} \times \mathbf{b})$$

## Associativity of vector addition

When summing any three vectors, it makes no difference how the sum is grouped. If **a**, **b**, and **c** are vectors, then:

$$(\mathbf{a} + \mathbf{b}) + \mathbf{c} = \mathbf{a} + (\mathbf{b} + \mathbf{c})$$

In the xy-plane. In two-dimensional Cartesian coordinates, let vector **a** be defined by the coordinates  $(x_a, y_a)$ , let vector **b** be



**Figure 1.49** The vector  $\mathbf{b} \times \mathbf{a}$  has the same magnitude as vector  $\mathbf{a} \times \mathbf{b}$ , but points in the opposite direction.

defined by the coordinates  $(x_b, y_b)$ , and let vector **c** be defined by the coordinates  $(x_c, y_c)$ . The associativity of vector addition follows directly from the associativity of the addition of real numbers:

$$(\mathbf{a} + \mathbf{b}) + \mathbf{c} = ((x_{a}, y_{a}) + (x_{b}, y_{b})) + (x_{c}, y_{c})$$

$$= (((x_{a} + x_{b}) + x_{c}), ((y_{a} + y_{b}) + y_{c}))$$
and
$$\mathbf{a} + (\mathbf{b} + \mathbf{c}) = (x_{a}, y_{a}) + ((x_{b}, y_{b}) + (x_{c}, y_{c}))$$

$$= ((x_{a} + (x_{b} + x_{c})), (y_{a} + (y_{b} + y_{c})))$$

$$= (((x_{a} + x_{b}) + x_{c}), ((y_{a} + y_{b}) + y_{c}))$$

This situation is shown in Figs. 1.50 and 1.51. Fig. 1.50 is an illustration of summed vectors  $(\mathbf{a} + \mathbf{b}) + \mathbf{c}$ ; Fig. 1.51 is an illustration of summed vectors  $\mathbf{a} + (\mathbf{b} + \mathbf{c})$ .

*In the polar plane*. The sum of vectors is best found by converting into rectangular (*xy*-plane) coordinates, adding the vec-

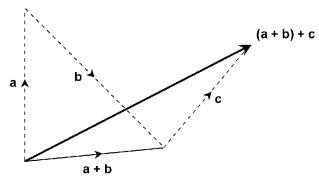


Figure 1.50 Sum of three vectors:  $(\mathbf{a} + \mathbf{b}) + \mathbf{c}$ .

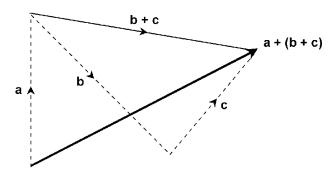


Figure 1.51 Sum of three vectors:  $\mathbf{a} + (\mathbf{b} + \mathbf{c})$ .

tors according to the formula for the *xy*-plane, and then converting the resultant back to polar coordinates.

In xyz-space. In three-dimensional Cartesian coordinates, let vector  $\mathbf{a}$  be defined by the coordinates  $(x_{\rm a},y_{\rm a},z_{\rm a})$ , let vector  $\mathbf{b}$  be defined by the coordinates  $(x_{\rm b},y_{\rm b},z_{\rm b})$ , and let vector  $\mathbf{c}$  be defined by the coordinates  $(x_{\rm c},y_{\rm c},z_{\rm c})$ . The associativity of vector addition follows directly from the associativity of the addition of real numbers:

$$(\mathbf{a} + \mathbf{b}) + \mathbf{c} = ((x_a, y_a, z_a) + (x_b, y_b, z_b)) + (x_c, y_c, z_c)$$

$$= (((x_a + x_b) + x_c), ((y_a + y_b) + y_c), ((z_a + z_b) + z_c))$$
and
$$\mathbf{a} + (\mathbf{b} + \mathbf{c}) = (x_a, y_a, z_a) + ((x_b, y_b, z_b) + (x_c, y_c, z_c))$$

$$= ((x_a + (x_b + x_c)), (y_a + (y_b + y_c)), (z_a + (z_b + z_c)))$$

$$= (((x_a + x_b) + x_c), ((y_a + y_b) + y_c), ((z_a + z_b) + z_c))$$

# Associativity of vector-scalar multiplication

Let **a** be a vector, and let  $k_1$  and  $k_2$  be real-number scalars. Then the following equation holds:

$$k_1(k_2\mathbf{a}) = (k_1k_2)\mathbf{a}$$

In the xy-plane. In two-dimensional Cartesian coordinates, let vector  $\mathbf{a}$  be defined by the coordinates (x,y). Let  $k_1$  and  $k_2$  be real numbers. The associativity of vector-scalar multiplication follows directly from the associativity of the multiplication of real numbers:

$$k_1(k_2\mathbf{a}) = k_1(k_2(x,y)) = k_1(k_2x,k_2y) = (k_1k_2x,k_1k_2y)$$
 and 
$$(k_1k_2)\mathbf{a} = ((k_1k_2)x,(k_1k_2)y) = (k_1k_2x,k_1k_2y)$$

*In the polar plane*. The products in this case are best found by converting into rectangular (*xy*-plane) coordinates, multiplying the vector by scalars according to the formulas in the pre-

ceding paragraph, and then converting the resultant back to polar coordinates.

In xyz-space. In three-dimensional Cartesian coordinates, let vector  $\mathbf{a}$  be defined by the coordinates (x,y,z). Let  $k_1$  and  $k_2$  be real numbers. The associativity of vector-scalar multiplication follows directly from the associativity of the multiplication of real numbers:

$$\begin{aligned} k_1(k_2\mathbf{a}) &= k_1(k_2(x,y,z)) = k_1(k_2x,k_2y,k_2z) = (k_1k_2x,k_1k_2y,k_1k_2z) \\ &\quad \text{and} \\ (k_1k_2)\mathbf{a} &= ((k_1k_2)x,(k_1k_2)y,(k_1k_2)z) = (k_1k_2x,k_1k_2y,k_1k_2z) \end{aligned}$$

## Other properties of vector operations

The following theorems apply to vectors and real-number scalars in the *xy*-plane, in the polar plane, or in *xyz*-space.

Distributivity of scalar multiplication over scalar addition. Let  $\mathbf{a}$  be a vector, and let  $k_1$  and  $k_2$  be real-number scalars. Then the following equations hold:

$$(k_1 + k_2)\mathbf{a} = k_1\mathbf{a} + k_2\mathbf{a}$$
 
$$\mathbf{a}(k_1 + k_2) = \mathbf{a}k_1 + \mathbf{a}k_2 = k_1\mathbf{a} + k_2\mathbf{a}$$

Distributivity of scalar multiplication over vector addition. Let  $\mathbf{a}$  and  $\mathbf{b}$  be vectors, and let k be a real-number scalar. Then the following equations hold:

$$k(\mathbf{a} + \mathbf{b}) = k\mathbf{a} + k\mathbf{b}$$
$$(\mathbf{a} + \mathbf{b})k = \mathbf{a}k + \mathbf{b}k = k\mathbf{a} + k\mathbf{b}$$

Distributivity of dot product over vector addition. Let **a**, **b**, and **c** be vectors. Then the following equations hold:

$$\mathbf{a} \cdot (\mathbf{b} + \mathbf{c}) = \mathbf{a} \cdot \mathbf{b} + \mathbf{a} \cdot \mathbf{c}$$
$$(\mathbf{b} + \mathbf{c}) \cdot \mathbf{a} = \mathbf{b} \cdot \mathbf{a} + \mathbf{c} \cdot \mathbf{a} = \mathbf{a} \cdot \mathbf{b} + \mathbf{a} \cdot \mathbf{c}$$

Distributivity of cross product over vector addition. Let  $\mathbf{a}$ ,  $\mathbf{b}$ , and  $\mathbf{c}$  be vectors. Then the following equations hold:

$$\mathbf{a} \times (\mathbf{b} + \mathbf{c}) = \mathbf{a} \times \mathbf{b} + \mathbf{a} \times \mathbf{c}$$
$$(\mathbf{b} + \mathbf{c}) \times \mathbf{a} = \mathbf{b} \times \mathbf{a} + \mathbf{c} \times \mathbf{a}$$
$$= -(\mathbf{a} \times \mathbf{b}) - (\mathbf{a} \times \mathbf{c})$$
$$= -(\mathbf{a} \times \mathbf{b} + \mathbf{a} \times \mathbf{c})$$

Dot product of cross products. Let **a**, **b**, **c**, and **d** be vectors. Then the following equation holds:

$$(\mathbf{a} \times \mathbf{b}) \cdot (\mathbf{c} \times \mathbf{d}) = (\mathbf{a} \cdot \mathbf{c})(\mathbf{b} \cdot \mathbf{d}) - (\mathbf{a} \cdot \mathbf{d})(\mathbf{b} \cdot \mathbf{c})$$

Chapter

2

# Geometry, Trigonometry, Logarithms, and Exponential Functions

This chapter outlines basic principles and formulas relevant to Euclidean geometry, circular and hyperbolic trigonometric functions, common and natural logarithmic functions, and exponential functions.

# **Principles of Geometry**

The fundamental rules of geometry are widely used in Newtonian (non-relativistic) physics and engineering.

## Two point principle

Let P and Q be two distinct points. Then the following statements hold true, as shown in Fig. 2.1:

- lacksquare P and Q lie on a common line L
- lacksquare L is the only line on which both points lie

## Three point principle

Let P, Q, and R be three distinct points, not all of which lie on a straight line. Then the following statements hold true:

- $\blacksquare$  P, Q, and R all lie in a common Euclidean plane S
- *S* is the only Euclidean plane in which all three points lie

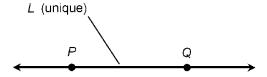


Figure 2.1 Two point principle.

## Principle of *n* points

Let  $P_1, P_2, P_3, \ldots$ , and  $P_n$  be n distinct points, not all of which lie in the same Euclidean space of n-1 dimensions. Then the following statements hold true:

- $P_1, P_2, P_3, \ldots$ , and  $P_n$  all lie in a common Euclidean space U of n dimensions.
- U is the only n-dimensional Euclidean space in which all n points lie.

#### **Distance notation**

The distance between any two points P and Q, as measured from P towards Q along the straight line connecting them, is symbolized by writing PQ.

## Midpoint principle

Given a line segment connecting two points P and R, there exists one and only one point Q on the line segment, between P and R, such that PQ = QR. This is illustrated in Fig. 2.2.

# Angle notation

Let P, Q, and R be three distinct points. Let L be the line segment connecting P and Q; let M be the line segment connecting R and Q. Then the smaller of the 2 angles angle  $\theta$  between L and M, as measured at the vertex point Q in the plane defined by the three points, can be written either as  $\angle PQR$  or as  $\angle RQP$ .

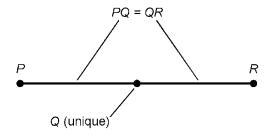


Figure 2.2 Midpoint principle.

If the rotational sense of measurement is specified, then  $\angle PQR$  indicates the angle as measured from L to M, and  $\angle RQP$  indicates the angle as measured from M to L (Fig. 2.3.) These notations can also stand for the measures of angles in degrees or radians.

## **Angle bisection**

Given an angle  $\angle PQR$  measuring less than 180 degrees and defined by three points P, Q, and R, there exists exactly one ray M that bisects  $\angle PQR$ . If S is any point on M and  $S \neq Q$ , then the following statement is always true:

$$\angle PQS = \angle SQR$$

That is, ray M is uniquely defined by points Q and S. Every angle has one and only one ray that bisects it. This is illustrated in Fig. 2.4.

## **Perpendicularity**

Let L be a line through points P and Q, and let R be a point not on L. Then there exists one and only one perpendicular line M through point R, intersecting line L at a point S, such that the following holds (Fig. 2.5):

$$\angle PSR = \angle QSR = 90^{\circ} = \pi/2 \text{ radians}$$

# Perpendicular bisector

Let L be a line segment connecting two points P and R. Then there exists one and only one perpendicular line M that inter-

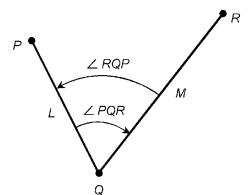
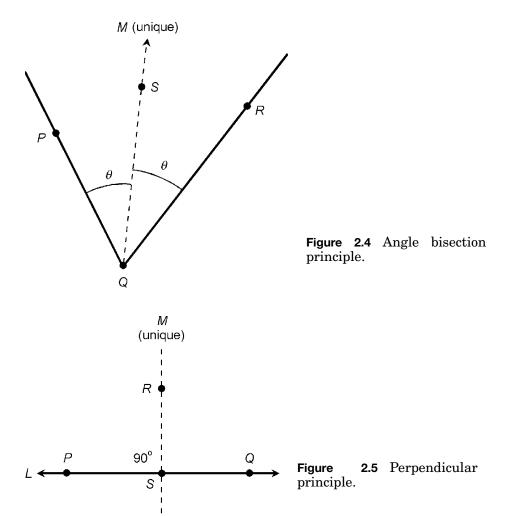


Figure 2.3 Angle notation and measurement.



sects line segment L in a point Q, such that the distance from P to Q is equal to the distance from Q to R. That is, every line segment has exactly one perpendicular bisector. This is illustrated in Fig. 2.6.

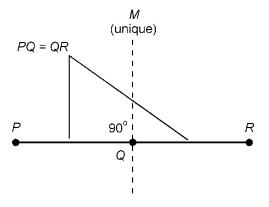


Figure 2.6 Perpendicular bisector principle.

#### Distance addition and subtraction

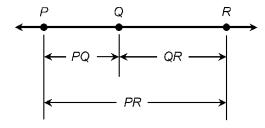
Let P, Q, and R be points on a line L, such that Q is between P and R. Then the following equations hold concerning distances as measured along L (Fig. 2.7).

$$PQ + QR = PR$$
  
 $PR - PQ = QR$   
 $PR - QR = PQ$ 

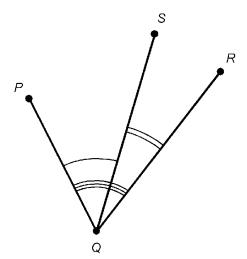
## Angle addition and subtraction

Let P, Q, R, and S be four points that lie in a common plane. Let Q be the vertex of three angles  $\angle PQR$ ,  $\angle PQS$ , and  $\angle SQR$  as shown in Fig. 2.8. Then the following equations hold concerning the angular measures:

$$\angle PQS + \angle SQR = \angle PQR$$
  
 $\angle PQR - \angle PQS = \angle SQR$   
 $\angle PQR - \angle SQR = \angle PQS$ 



**Figure 2.7** Distance addition and subtraction.



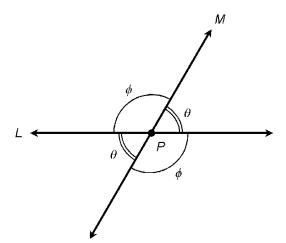
**Figure 2.8** Angular addition and subtraction.

## Vertical angles

Let L and M be two lines that intersect at a point P. Opposing pairs of angles, defined by the intersection of the lines, are known as *vertical angles* and always have equal measure (Fig. 2.9). In the example shown,  $\theta \neq \phi$ . Lines L and M are perpendicular if and only if  $\theta = \phi$ .

## Alternate interior angles

Let L and M be parallel lines. Let N be a transversal line that intersects L and M at points P and Q, respectively. In Fig. 2.10, angles labeled  $\theta$  are *alternate interior angles*; the same holds true for angles labeled  $\phi$ . Alternate interior angles always have equal measure. The transversal line N is perpendicular to lines L and M if and only if  $\theta = \phi$ .



**Figure 2.9** Vertical angles have equal measure.

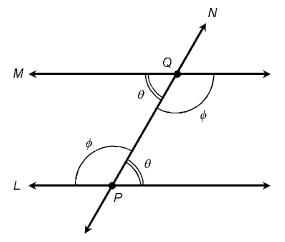


Figure 2.10 Alternate interior angles have equal measure.

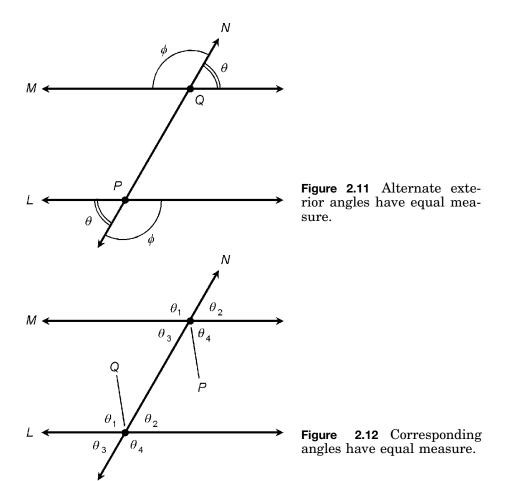
#### Alternate exterior angles

Let L and M be parallel lines. Let N be a transversal line that intersects L and M at points P and Q, respectively. In Fig. 2.11, angles labeled  $\theta$  are alternate exterior angles; the same holds true for angles labeled  $\phi$ . Alternate exterior angles always have equal measure. The transversal line N is perpendicular to lines L and M if and only if  $\theta = \phi$ .

## Corresponding angles

Let L and M be parallel lines. Let N be a transversal line that intersects L and M at points P and Q, respectively. In Fig. 2.12, angles labeled  $\theta_1$  are *corresponding angles*; the same holds true for angles labeled  $\theta_2$ ,  $\theta_3$ , and  $\theta_4$ . Corresponding angles always have equal measure. The transversal line N is perpendicular to lines L and M if and only if the following equation holds:

$$\theta_1 = \theta_2 = \theta_3 = \theta_4 = 90^\circ = \pi/2 \text{ radians}$$

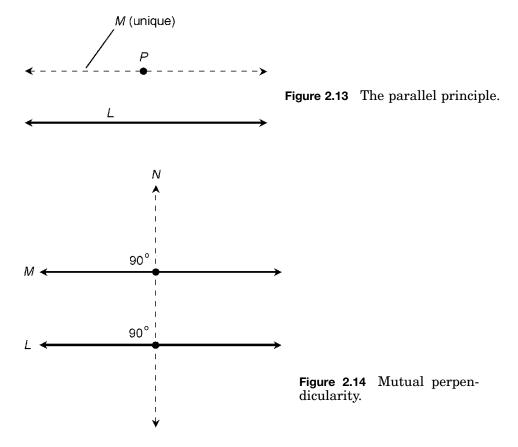


## Parallel principle

Let L be a line; let P be a point not on L. Then there exists one and only one line M through P, such that line M is parallel to line L (Fig. 2.13). This is one of the most important postulates in Euclidean geometry. Its negation can take two forms: either there exists no such line M, or there exists more than one such line M. Either form of the negation of this principle constitutes a cornerstone of non-Euclidean geometry.

## Mutual perpendicularity

Let L and M be coplanar lines (lines that lie in a common plane), both of which intersect a third line N, and both of which are perpendicular to line N. Then lines L and M are parallel (Fig. 2.14).



#### Point-point triangle

Let P, Q, and R be three distinct points, not all of which lie on the same straight line. Then the following statements hold true (Fig. 2.15):

- $\blacksquare$  P, Q, and R lie at the vertices of a triangle T.
- T is the only triangle having vertices P, Q, and R.

#### Side-side-side triangles

Let  $S_1$ ,  $S_2$ , and  $S_3$  be line segments. Let  $s_1$ ,  $s_2$ , and  $s_3$  be the lengths of  $S_1$ ,  $S_2$ , and  $S_3$  respectively. Suppose  $S_1$ ,  $S_2$ , and  $S_3$  are joined at their end points P, Q, and R (Fig. 2.15). Then the following statements hold true:

- Line segments  $S_1$ ,  $S_2$ , and  $S_3$  determine a triangle T.
- T is the only triangle having sides  $S_1$ ,  $S_2$ , and  $S_3$ .
- All triangles having sides of lengths  $s_1$ ,  $s_2$ , and  $s_3$  are congruent.

## Side-angle-side triangles

Let  $S_1$  and  $S_2$  be distinct line segments. Let P be a point that lies at the ends of both  $S_1$  and  $S_2$ . Let  $s_1$  and  $s_2$  be the lengths of  $S_1$  and  $S_2$ , respectively. Suppose line segments  $S_1$  and  $S_2$  subtend an angle  $\theta$  at point P (Fig. 2.16). Then the following statements hold true:

- $S_1$ ,  $S_2$ , and  $\theta$  determine a triangle T.
- T is the only triangle having sides  $S_1$  and  $S_2$  subtending an angle  $\theta$  at point P.

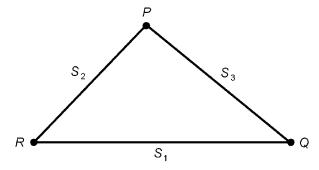
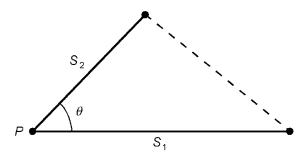


Figure 2.15 The three-point principle; side-side-side triangles.



**Figure 2.16** Side-angle-side triangles.

■ All triangles containing two sides of lengths  $s_1$  and  $s_2$  that subtend an angle  $\theta$  are congruent.

## Angle-side-angle triangles

Let S be a line segment having length s, and whose end points are P and Q. Let  $\theta_1$  and  $\theta_2$  be angles relative to S subtended by nonparallel lines  $L_1$  and  $L_2$  that run through P and Q, respectively (Fig. 2.17). Then the following statements hold true:

- S,  $\theta_1$ , and  $\theta_2$  determine a triangle T.
- *T* is the only triangle determined by *S*,  $\theta_1$ , and  $\theta_2$ .
- All triangles containing one side of length s, and whose other two sides subtend angles of  $\theta_1$  and  $\theta_2$  relative to the side whose length is s, are congruent.

## Angle-angle triangles

Let  $L_1$ ,  $L_2$ , and  $L_3$  be lines that lie in a common plane and intersect in three points as illustrated in Fig. 2.18. Let the an-

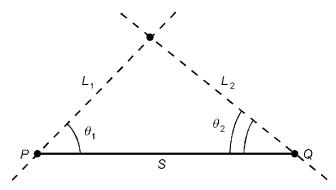


Figure 2.17 Angle-side-angle triangles.

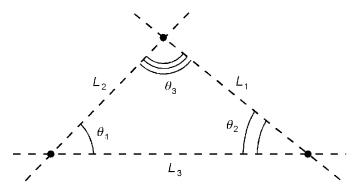


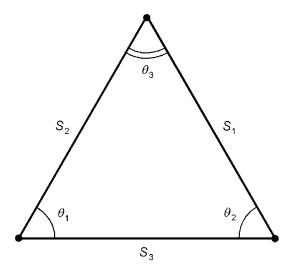
Figure 2.18 Angle-angle-angle triangles.

gles at these points be  $\theta_1$ ,  $\theta_2$ , and  $\theta_3$ . Then the following statements hold true:

- There are infinitely many triangles with interior angles  $\theta_1$ ,  $\theta_2$ , and  $\theta_3$  in the sense shown.
- All triangles with interior angles  $\theta_1$ ,  $\theta_2$ , and  $\theta_3$  in the sense shown are similar to each other.

## Isosceles triangle

Let T be a triangle with sides  $S_1$ ,  $S_2$ , and  $S_3$  having lengths  $s_1$ ,  $s_2$ , and  $s_3$ . Let  $\theta_1$ ,  $\theta_2$ , and  $\theta_3$  be the angles opposite  $S_1$ ,  $S_2$ , and  $S_3$  respectively (Fig. 2.19). Suppose any of the following equations hold:



**Figure 2.19** Isosceles and equilateral triangles.

$$s_1 = s_2$$

$$s_2 = s_3$$

$$s_1 = s_3$$

$$\theta_1 = \theta_2$$

$$\theta_2 = \theta_3$$

$$\theta_1 = \theta_3$$

Then *T* is known as an *isosceles triangle*, and the following logical statements are valid:

$$s_1 = s_2 \rightarrow \theta_1 = \theta_2$$

$$s_2 = s_3 \rightarrow \theta_2 = \theta_3$$

$$s_1 = s_3 \rightarrow \theta_1 = \theta_3$$

$$\theta_1 = \theta_2 \rightarrow s_1 = s_2$$

$$\theta_2 = \theta_3 \rightarrow s_2 = s_3$$

$$\theta_1 = \theta_3 \rightarrow s_1 = s_3$$

# **Equilateral triangle**

Let T be a triangle with sides  $S_1$ ,  $S_2$ , and  $S_3$  having lengths  $s_1$ ,  $s_2$ , and  $s_3$ . Let  $\theta_1$ ,  $\theta_2$ , and  $\theta_3$  be the angles opposite  $S_1$ ,  $S_2$ , and  $S_3$  respectively (Fig. 2.19). Suppose either of the following are true:

$$s_1 = s_2 = s_3$$
$$\theta_1 = \theta_2 = \theta_3$$

Then *T* is a special type of isosceles triangle called an *equilateral triangle*, and the following logical statements are valid:

$$s_1 = s_2 = s_3 \rightarrow \theta_1 = \theta_2 = \theta_3$$
  
$$\theta_1 = \theta_2 = \theta_3 \rightarrow s_1 = s_2 = s_3$$

That is, all equilateral triangles have precisely the same shape; if T and U are any two equilateral triangles, then T and U are similar.

## Isosceles triangle bisection

Let T be an isosceles triangle with sides  $S_1$ ,  $S_2$ , and  $S_3$  having lengths  $s_1$ ,  $s_2$ , and  $s_3$ . Suppose  $s_1 = s_2$ , so that  $\theta_1 = \theta_2$ . Then  $S_3$  is the *base* of the triangle, and the point P opposite  $S_3$ , whose angle is  $\theta_3$ , is the *vertex*. Let L be a line through P that cuts the vertex angle  $\theta_3$  into two smaller angles  $\theta_{3a}$  and  $\theta_{3b}$ , and that cuts the base  $S_3$  into two shorter line segments  $S_{3a}$  and  $S_{3b}$  whose lengths are  $s_{3a}$  and  $s_{3b}$  as shown in Fig. 2.20. Then the following logical statements are valid:

$$egin{aligned} s_{3\mathrm{a}} &= s_{3\mathrm{b}} 
ightarrow \, heta_{3\mathrm{a}} = \, heta_{3\mathrm{b}} \ \ & \ heta_{3\mathrm{a}} = \, heta_{3\mathrm{b}} 
ightarrow \, s_{3\mathrm{a}} = \, s_{3\mathrm{b}} \ & \ L \perp S_3 \end{aligned}$$

That is, if L bisects the base, L also bisects the vertex angle; and if L bisects the vertex angle, L also bisects the base. Also, if L bisects either the base or the vertex angle, then L is perpendicular to the base.

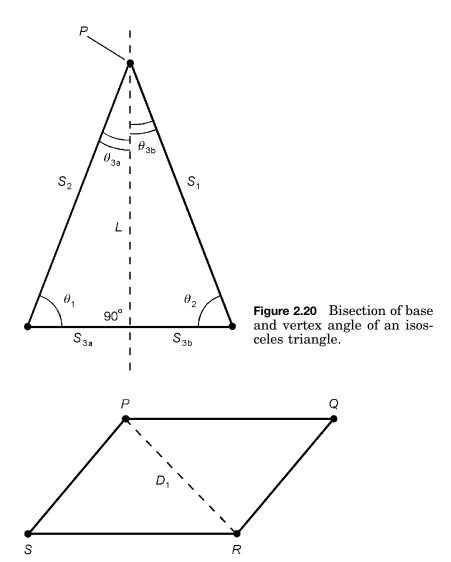
## Parallelogram diagonals

Let V be a parallelogram defined by four points P, Q, R, and S. Let  $D_1$  be a line segment connecting P and R as shown in Fig. 2.21A. Then  $D_1$  is a *minor diagonal* of the parallelogram, and the triangles defined by  $D_1$  are congruent:

$$\Delta PQR \cong \Delta RSP$$

Let  $D_2$  be a line segment connecting Q and S (Fig. 2.21B). Then  $D_2$  is a *major diagonal* of the parallelogram, and the triangles defined by  $D_2$  are congruent:

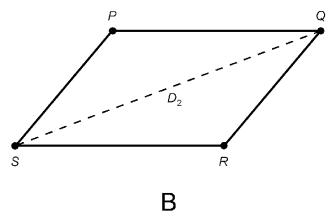
$$\Delta QRS \cong \Delta SPQ$$



**Figure 2.21a** The triangles defined by the minor diagonal of a parallelogram are congruent.

## Bisection of parallelogram diagonals

Let V be a parallelogram defined by four points P, Q, R, and S. Let  $D_1$  be the diagonal connecting P and R; let  $D_2$  be the diagonal connecting Q and S (Fig. 2.22). Then  $D_1$  and  $D_2$  bisect each



**Figure 2.21b** The triangles defined by the major diagonal of a parallelogram are congruent.

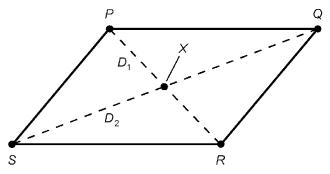


Figure 2.22 The diagonals of a parallelogram bisect each other.

other at their intersection point X. In addition, the following pairs of triangles are congruent:

$$\Delta PQX \cong \Delta RSX$$

$$\Delta QRX \cong \Delta SPX$$

The converse of the foregoing is also true: if V is a convex plane quadrilateral whose diagonals bisect each other, then V is a parallelogram.

# Rectangle

Let V be a parallelogram defined by four points P, Q, R, and S. Suppose any of the following statements is true for angles in degrees:

$$\angle PQR = 90^{\circ} = \pi/2 \text{ radians}$$
  
 $\angle QRS = 90^{\circ} = \pi/2 \text{ radians}$   
 $\angle RSP = 90^{\circ} = \pi/2 \text{ radians}$   
 $\angle SPQ = 90^{\circ} = \pi/2 \text{ radians}$ 

Then all four interior angles measure 90 degrees, and V is a rectangle: a four-sided plane polygon whose interior angles are all congruent (Fig. 2.23). The converse of this is also true: if V is a rectangle, then any given interior angle has a measure of 90 degrees.

## Rectangle diagonals

Let V be a parallelogram defined by four points P, Q, R, and S. Let  $D_1$  be the diagonal connecting P and R; let  $D_2$  be the diagonal connecting Q and S. Let the length of  $D_1$  be  $d_1$ ; let the length of  $D_2$  be  $d_2$  (Fig. 2.24). If  $d_1 = d_2$ , then V is a rectangle. The converse is also true: if V is a rectangle, then  $d_1 = d_2$ . That is, a parallelogram is a rectangle if and only if its diagonals have equal lengths.

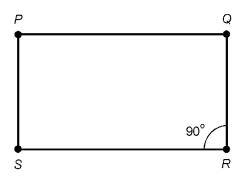


Figure 2.23 If a parallelogram has one right interior angle, then the parallelogram is a rectangle.

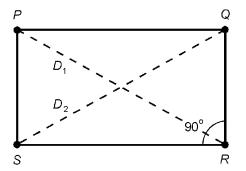


Figure 2.24 The diagonals of a rectangle have equal length.

#### Rhombus diagonals

Let V be a parallelogram defined by four points P, Q, R, and S. Let  $D_1$  be the diagonal connecting P and R; let  $D_2$  be the diagonal connecting Q and S. If  $D_1 \perp D_2$ , then V is a *rhombus*: a four-sided plane polygon whose sides are all congruent (Fig. 2.25). The converse is also true: if V is a rhombus, then  $D_1 \perp D_2$ . That is, a parallelogram is a rhombus if and only if its diagonals are perpendicular.

## Trapezoid within triangle

Let T be a triangle defined by three points P, Q, and R. Let X be the midpoint of side PR, and let Y be the midpoint of side PQ. Then line segments XY and RQ are parallel, and the figure defined by XYQR is a trapezoid: a four-sided plane polygon with one pair of parallel sides (Fig. 2.26). In addition, the length of line segment XY is half the length of line segment RQ.

## Median of trapezoid

Let V be a trapezoid defined by four points P, Q, R, and S. Let X be the midpoint of side PS, and let Y be the midpoint of side

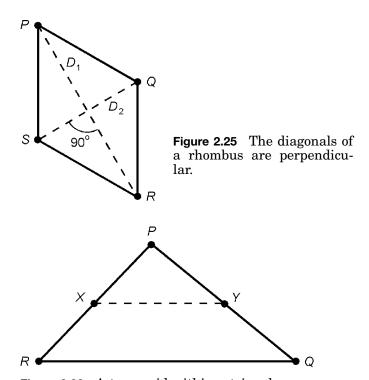


Figure 2.26 A trapezoid within a triangle.

QR. Line segment XY is called the *median* of trapezoid PQRS. Let  $W_1$  be the polygon defined by P, Q, Y, and X; let  $W_2$  be the polygon defined by X, Y, R, and S. Then  $W_1$  and  $W_2$  are trapezoids (Fig. 2.27). In addition, the length of line segment XY is half the sum of the lengths of line segments PQ and SR:

$$XY = (PQ + SR)/2$$

## Formulas for Plane Figures

The following formulas apply to common geometric figures in Euclidean two-space (a "flat" plane).

## Sum of interior angles of triangle

Let T be a triangle, and let the interior angles be  $\theta_1$ ,  $\theta_2$ , and  $\theta_3$ . Then the following equation holds if the angular measures are given in degrees:

$$\theta_1 + \theta_2 + \theta_3 = 180$$

If the angular measures are given in radians, then the following holds:

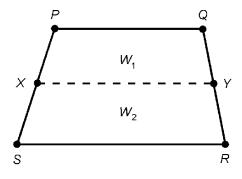
$$\theta_1 \,+\, \theta_2 \,+\, \theta_3 =\, \pi$$

# Theorem of Pythagoras

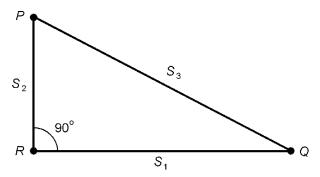
Let T be a right triangle whose sides are  $S_1$ ,  $S_2$ , and  $S_3$  having lengths  $s_1$ ,  $s_2$ , and  $s_3$  respectively. Let  $S_3$  be the side opposite the right angle (Fig. 2.28). Then the following equation holds:

$$s_1^2 + s_2^2 = s_3^2$$

The converse of this is also true: If T is a triangle whose sides



**Figure 2.27** The median of a trapezoid.



**Figure 2.28** The Theorem of Pythagoras.

have lengths  $s_1$ ,  $s_2$ , and  $s_3$ , and the above formula holds, then T is a right triangle.

## Sum of interior angles of plane quadrilateral

Let V be a plane quadrilateral, and let the interior angles be  $\theta_1$ ,  $\theta_2$ ,  $\theta_3$ , and  $\theta_4$  (Fig. 2.29). Then the following equation holds if the angular measures are given in degrees:

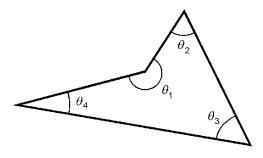
$$\theta_1 + \theta_2 + \theta_3 + \theta_4 = 360$$

If the angular measures are given in radians, then the following holds:

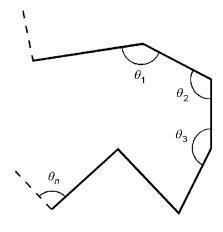
$$\theta_1 \, + \, \theta_2 \, + \, \theta_3 \, + \, \theta_4 = \, 2 \, \pi$$

# Sum of interior angles of plane polygon

Let V be a plane polygon having n sides. Let the interior angles be  $\theta_1, \theta_2, \theta_3, \ldots, \theta_n$  (Fig. 2.30). Then the following equation holds if the angular measures are given in degrees:



**Figure 2.29** Interior angles of a plane quadrilateral.



**Figure 2.30** Interior angles of a plane polygon.

$$\theta_1 + \theta_2 + \theta_3 + \ldots + \theta_n = 180n - 360 = 180 (n - 2)$$

If the angular measures are given in radians, then the following holds:

$$\theta_1 + \theta_2 + \theta_3 + \ldots + \theta_n = \pi n - 2\pi = \pi (n - 2)$$

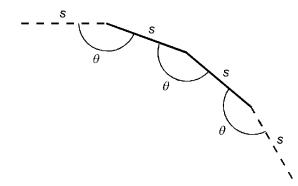
# Individual interior angles of regular plane polygon

Let V be a plane polygon having n sides whose interior angles all have equal measure given by s, and whose sides all have equal length (Fig. 2.31). Then V is a *regular polygon*, and the measure of each interior angle,  $\theta$ , in degrees is given by the following formula:

$$\theta = (180n - 360)/n$$

If the angular measures are given in radians, then the following holds:

$$\theta = (\pi n - 2\pi)/n$$



**Figure 2.31** Interior angles of a regular plane polygon.

## Positive and negative exterior angles

An *exterior angle* of a polygon is measured counterclockwise between a specific side and the extension of a side next to it (Fig. 2.32). If the arc lies outside the polygon, then the resulting angle  $\theta$  has a measure between, but not including, 0 and +180 degrees:

$$0 < \theta < +180$$

If the arc lies inside the polygon, then the angle is measured clockwise ("negatively counterclockwise"). This results in an angle  $\phi$  with a measure between, but not including, -180 and 0 degrees:

$$-180 < \phi < 0$$

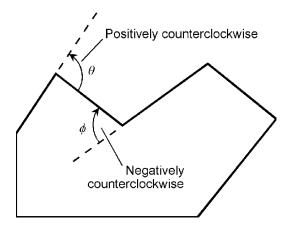
## Exterior angles of plane polygon

Let V be a plane polygon having n sides. Let the exterior angles be  $\theta_1, \theta_2, \theta_3, \ldots, \theta_n$ . Then the following equation holds if the angular measures are given in degrees:

$$\theta_1 + \theta_2 + \theta_3 + \ldots + \theta_n = 360$$

If the angular measures are given in radians, then the following holds:

$$\theta_1 + \theta_2 + \theta_3 + \ldots + \theta_n = 2\pi$$



**Figure 2.32** In this polygon,  $\theta$  is a positive exterior angle, as are all the others except  $\phi$ , which is a negative exterior angle.

#### Perimeter of triangle

Let T be a triangle defined by points P, Q, and R, and having sides of lengths  $s_1$ ,  $s_2$ , and  $s_3$  as shown in Fig. 2.33. Let  $s_1$  be the base length, h be the height, and  $\theta$  be the angle between the sides having length  $s_1$  and  $s_2$ . Then the perimeter, B, of the triangle is given by the following formula:

$$B = s_1 + s_2 + s_3$$

## Interior area of triangle

Let T be a triangle as defined above and in Fig. 2.33. The interior area, A, is given by either of the following formulas:

$$A = s_1 h / 2$$
$$A = (s_1 s_2 \sin \theta) / 2$$

## Perimeter of parallelogram

Let V be a parallelogram defined by points P, Q, R, and S, and having sides of lengths  $s_1$  and  $s_2$  as shown in Fig. 2.34. Let  $s_1$  be the base length, h be the height, and  $\theta$  be the angle between the sides having lengths  $s_1$  and  $s_2$ . Then the perimeter, B, of the parallelogram is given by the following formula:

$$B=2s_1+2s_2$$

# Interior area of parallelogram

Let V be a parallelogram as defined above and in Fig. 2.34. The interior area, A, is given by either of the following formulas:

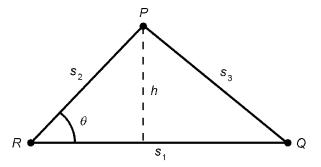
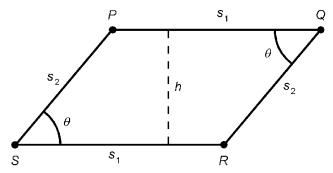


Figure 2.33 Perimeter and area of triangle.



**Figure 2.34** Perimeter and area of parallelogram. If  $s_1 = s_2$ , the figure is a rhombus.

$$A = s_1 h$$

$$A = s_1 s_2 \sin \theta$$

#### Perimeter of rhombus

Let V be a rhombus defined by points P, Q, R, and S, and having sides all of which have length s. Let the lengths of the diagonals of the rhombus be  $d_1$  and  $d_2$ . The rhombus is a special case of the parallelogram (Fig. 2.34) in which the following holds:

$$s_1 = s_2 = s$$

The perimeter, B, of the rhombus is given by the following formula:

$$B = 4s$$

#### Interior area of rhombus

Let V be a rhombus as defined above. The interior area, A, of the rhombus is given by any of the following formulas:

$$A = sh$$

$$A = s^2 \sin \theta$$

$$A = d_1 d_2 / 2$$

## Perimeter of rectangle

Let V be a rectangle defined by points P, Q, R, and S, and having sides of lengths  $s_1$  and  $s_2$  as shown in Fig. 2.35. Let  $s_1$  be the base length, and let  $s_2$  be the height. Then the perimeter, B, of the rectangle is given by the following formula:

$$B = 2s_1 + 2s_2$$

## Interior area of rectangle

Let V be a rectangle as defined above and in Fig. 2.35. The interior area, A, is given by:

$$A = s_1 s_2$$

## Perimeter of square

Let V be a square defined by points P, Q, R, and S, and having sides all of which have length s. This is a special case of the rectangle (Fig. 2.35) in which the following holds:

$$s_1 = s_2 = s$$

The perimeter, B, of the square is given by the following formula:

$$B = 4s$$

## Interior area of square

Let V be a square as defined above. The interior area, A, is given by:

 $A = s^2$ 

$$S_1$$
  $S_2$   $S_1$   $S_2$   $S_1$   $S_2$ 

**Figure 2.35** Perimeter and area of rectangle. If  $s_1 = s_2$ , the figure is a square.

## Perimeter of trapezoid

Let V be a trapezoid defined by points P, Q, R, and S, and having sides of lengths  $s_1$ ,  $s_2$ ,  $s_3$ , and  $s_4$  as shown in Fig. 2.36. Let  $s_1$  be the base length, h be the height,  $\theta$  be the angle between the sides having length  $s_1$  and  $s_2$ , and  $\phi$  be the angle between the sides having length  $s_1$  and  $s_4$ . Let sides having lengths  $s_1$  and  $s_3$  (line segments PQ and RS) be parallel. Then the perimeter, PQ, of the trapezoid is given by either of the following formulas:

$$B = s_1 + s_2 + s_3 + s_4$$
 
$$B = s_1 + s_3 + h \csc \theta + h \csc \phi$$

## Interior area of trapezoid

Let V be a trapezoid as defined above and in Fig. 2.36. The interior area, A, is given by:

$$A = (s_1 h + s_3 h)/2$$

# Perimeter of regular polygon

Let V be a regular plane polygon having n sides of length s, and whose vertices are  $P_1, P_2, P_3, \ldots, P_n$  as shown in Fig. 2.37. Then the perimeter, B, of the polygon is given by the following formula:

B = ns

Figure 2.36 Perimeter and area of trapezoid.

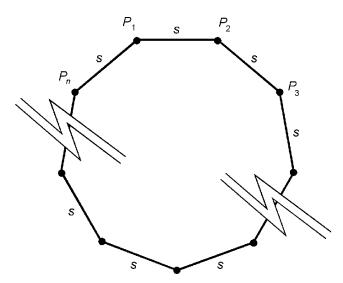


Figure 2.37 Perimeter and area of regular polygon.

#### Interior area of regular polygon

Let V be a regular polygon as defined above and in Fig. 2.37. The interior area, A, is given by the following formula if angles are specified in degrees:

$$A = (ns^2/4) \cot (180/n)$$

If angles are specified in radians, then:

$$A = (ns^2/4) \cot (\pi/n)$$

#### Perimeter of circle

Let C be a circle having radius r as shown in Fig. 2.38. Then the perimeter, B, of the circle is given by the following formula:

$$B = 2\pi r$$

#### Interior area of circle

Let C be a circle as defined above and in Fig. 2.38. The interior area, A, of the circle is given by:

$$A = \pi r^2$$

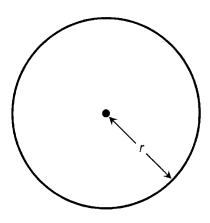


Figure 2.38 Perimeter and area of circle.

#### Perimeter of ellipse

Let E be an ellipse whose major semi-axis measures  $r_1$ , and whose minor semi-axis measures  $r_2$  as shown in Fig. 2.39. Then the perimeter, B, of the ellipse is given approximately by the following formula:

$$B \approx 2\pi ((r_1^2 + r_2^2)/2)^{1/2}$$

#### Interior area of ellipse

Let E be an ellipse as defined above and in Fig. 2.39. The interior area, A, of the ellipse is given by:

$$A = \pi r_1 r_2$$

## Perimeter of regular polygon in circle

Let V be a regular plane polygon having n sides, and whose vertices  $P_1, P_2, P_3, \ldots, P_n$  lie on a circle of radius r (Fig. 2.40). Then the perimeter, B, of the polygon is given by the following formula when angles are specified in degrees:

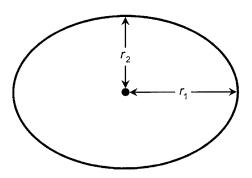


Figure 2.39 Perimeter and area of ellipse.

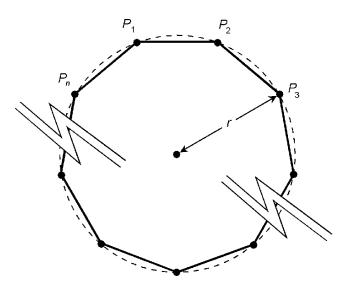


Figure 2.40 Perimeter and area of regular polygon inscribed within a circle.

$$B = 2nr \sin(180/n)$$

If angles are specified in radians, then:

$$B = 2nr \sin (\pi/n)$$

# Interior area of regular polygon in circle

Let V be a regular polygon as defined above and in Fig. 2.40. The interior area, A, of the polygon is given by the following formula if angles are specified in degrees:

$$A = (nr^2/2)\sin(360/n)$$

If angles are specified in radians, then:

$$A = (nr^2/2)\sin(2\pi/n)$$

# Perimeter of regular polygon around circle

Let V be a regular plane polygon having n sides whose center points  $P_1, P_2, P_3, \ldots, P_n$  lie on a circle of radius r (Fig. 2.41). Then the perimeter, B, of the polygon is given by the following formula when angles are specified in degrees:

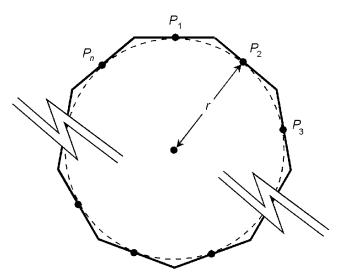


Figure 2.41 Perimeter and area of regular polygon that circumscribes a circle.

$$B = 2nr \tan (180/n)$$

If angles are specified in radians, then:

$$B = 2nr \tan (\pi/n)$$

# Interior area of regular polygon around circle

Let V be a regular polygon as defined above and in Fig. 2.41. The interior area, A, of the polygon is given by the following formula if angles are specified in degrees:

$$A = nr^2 \tan (180/n)$$

If angles are specified in radians, then:

$$A = nr^2 \tan (\pi/n)$$

#### Perimeter of circular sector

Let S be a sector of a circle whose radius is r (Fig. 2.42). Let  $\theta$  be the apex angle in radians. Then the perimeter, B, of the sector is given by the following formula:

$$B = r(2 + \theta)$$

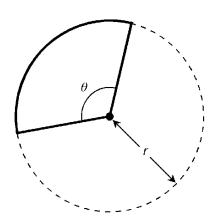


Figure 2.42 Perimeter and area of circular sector.

#### Interior area of circular sector

Let S be a sector of a circle as defined above and in Fig. 2.42. If  $\theta$  is in radians, then the interior area, A, of the sector is given by:

$$A = r^2 \theta / 2$$

If  $\theta$  is specified in degrees, then the perimeter, B, of the sector is given by:

$$B = (\pi r \theta / 180) + 2r$$

If  $\theta$  is specified in degrees, then the interior area, A, of the sector is given by:

$$A = \pi r^2 \theta / 360$$

#### Formulas for Solids

The following formulas apply to common geometric solids in Euclidean three-space.

## Volume of pyramid

Let W be a pyramid whose base is a polygon with area A, and whose height is h (Fig. 2.43). The volume, V, of the pyramid is given by:

$$V = Ah/3$$

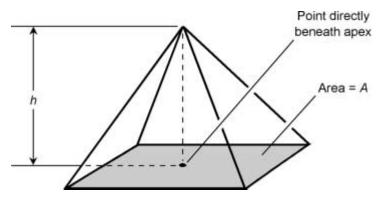


Figure 2.43 Volume of pyramid.

## Surface area of right circular cone

Let W be a cone whose base is a circle. Let P be the apex of the cone, and let Q be the center of the base (Fig. 2.44). Suppose line segment PQ is perpendicular to the base, so that W is a right circular cone. Let r be the radius of the base, let h be the height of the cone (the length of line segment PQ), and let s be the slant height of the cone as measured from any point on the edge of the circle to the apex P. Then the surface area  $S_1$  of the cone (including the base) is given by either of the following formulas:

$$S_1 = \pi r^2 + \pi r s$$
  $S_1 = \pi r^2 + \pi r (r^2 + h^2)^{1/2}$ 

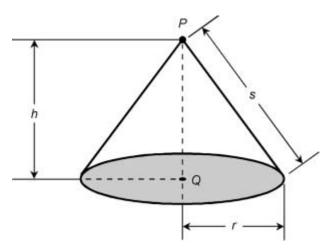


Figure 2.44 Surface area and volume of right circular cone and enclosed solid.

The surface area  $S_2$  of the cone (not including the base) is given by either of the following:

$$S_2 = \pi r s$$
 
$$S_2 = \pi r (r^2 + h^2)^{1/2}$$

## Volume of right circular conical solid

Let *W* be a right circular cone as defined above and in Fig. 2.44. The volume, *V*, of the corresponding *right circular conical solid* is given by:

$$V = \pi r^2 h/3$$

# Surface area of frustum of right circular cone

Let W be a cone whose base is a circle, and which is truncated by a plane parallel to the base. Let P be the center of the circle defined by the truncation, and let Q be the center of the base (Fig. 2.45). Suppose line segment PQ is perpendicular to the base, so that W is a frustum of a right circular cone. Let  $r_1$  be the radius of the top, let  $r_2$  be the radius of the base, let h be

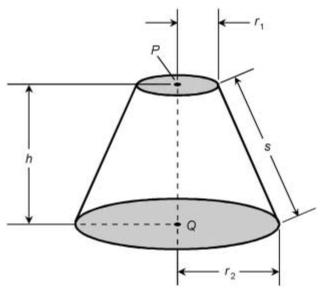


Figure 2.45 Surface area and volume of frustum of right circular cone and enclosed solid.

the height of the object (the length of line segment PQ), and let s be the slant height. Then the surface area  $S_1$  of the object (including the base and the top) is given by either of the following formulas:

$$\begin{split} S_1 &= \pi (r_1 + r_2)(s^2 + (r_2 - r_1)^2)^{1/2} + \pi (r_1^2 + r_2^2) \\ \\ S_1 &= \pi s(r_1 + r_2) + \pi (r_1^2 + r_2^2) \end{split}$$

The surface area  $S_2$  of the object (not including the base or the top) is given by either of the following:

$$S_2 = \pi (r_1 + r_2)(s^2 + (r_2 - r_1)^2)^{1/2}$$
 
$$S_2 = \pi s(r_1 + r_2)$$

# Volume of frustum of right circular conical solid

Let W be a cone as defined above and in Fig. 2.45. The volume, V, of the corresponding  $right\ circular\ conical\ solid\ is\ given\ by:$ 

$$V = \pi r^2 h/3$$

# Volume of general conical solid

Let W be a cone whose base is any enclosed plane curve. Let A be the interior area of the base of the cone. Let P be the apex of the cone, and let Q be a point in the plane X containing the base such that line segment PQ is perpendicular to X (Fig. 2.46).

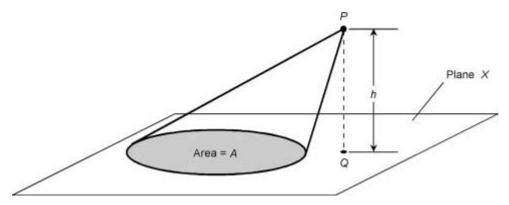


Figure 2.46 Volume of general conical solid.

Let h be the height of the cone (the length of line segment PQ). Then the volume, V, of the corresponding conical solid is given by:

$$V = Ah/3$$

## Surface area of right circular cylinder

Let W be a cylinder whose base is a circle. Let P be the center of the top of the cylinder, and let Q be the center of the base (Fig. 2.47). Suppose line segment PQ is perpendicular to both the top and the base, so that W is a right circular cylinder. Let P be the radius of the cylinder, and let P be the height (the length of line segment PQ). Then the surface area P of the cylinder (including the base) is given by:

$$S_1 = 2\pi rh + 2\pi r^2 = 2\pi r(h+r)$$

The surface area  $S_2$  of the cylinder (not including the base) is given by:

$$S_2 = 2\pi rh$$

# Volume of right circular cylindrical solid

Let W be a cylinder as defined above (Fig. 2.47). The volume, V, of the corresponding  $right\ circular\ cylindrical\ solid$  is given by:

$$V = \pi r^2 h$$

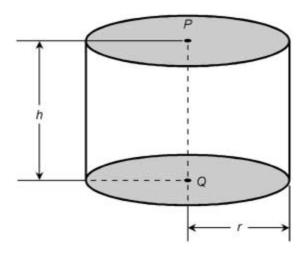


Figure 2.47 Surface area and volume of right circular cylinder and enclosed solid.

#### Surface area of general cylinder

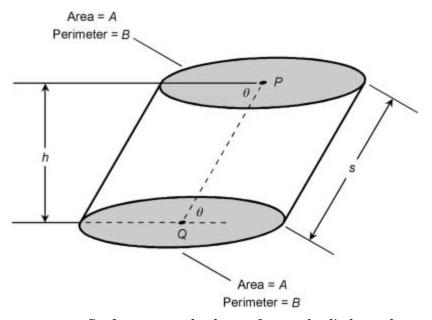
Let W be a general cylinder whose base is any enclosed plane curve. Let A be the interior area of the base of the cylinder (thus also the interior area of the top). Let B be the perimeter of the base (thus also the perimeter of the top). Let h be height of the cylinder, or the perpendicular distance separating the planes containing the top and the base. Let  $\theta$  be the angle between the plane containing the base and any line segment PQ connecting corresponding points P and Q in the top and the base, respectively. Let s be the slant height of the cylinder, or the length of line segment PQ (Fig. 2.48). Then the surface area  $S_1$  of the cylinder (not including the base or the top) is given by either of the top following formulas:

$$S_1 = 2A + Bh$$

$$S_1 = 2A + Bs \sin \theta$$

The surface area  $S_2$  of the cylinder (not including the base) is given by either of the following:

$$S_2 = Bh$$
 
$$S_2 = Bs \sin \theta$$



**Figure 2.48** Surface area and volume of general cylinder and enclosed solid.

## Volume of general cylindrical solid

Let W be a general cylinder as defined above (Fig. 2.48). The volume, V, of the corresponding *general cylindrical solid* is given by either of the following formulas:

$$V = Ah$$

$$V = As \sin \theta$$

#### Surface area of sphere

Let S be a sphere having radius r as shown in Fig. 2.49. The surface area, A, of the sphere is given by:

$$A = 4\pi r^2$$

## Volume of spherical solid

Let S be a sphere as defined above and in Fig. 2.49. The volume, V, of the solid enclosed by the sphere is given by:

$$V = 4\pi r^3/3$$

# Volume of ellipsoidal solid

Let E be an ellipsoid whose semi-axes are  $r_1$ ,  $r_2$ , and  $r_3$  (Fig. 2.50). The volume, V, of the enclosed solid is given by:

$$V = 4\pi r_1 r_2 r_3/3$$

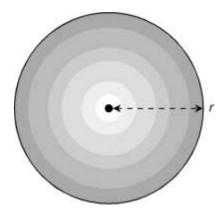


Figure 2.49 Surface area and volume of sphere and enclosed solid.

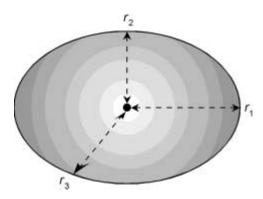


Figure 2.50 Volume of solid enclosed by ellipsoid.

#### Surface area of cube

Let K be a cube whose edges each have length s, as shown in Fig. 2.51. The surface area, A, of the cube is given by:

$$A = 6s^2$$

#### Volume of cubical solid

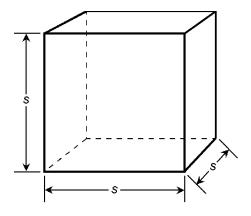
Let K be a cube as defined above and in Fig. 2.51. The volume, V, of the solid enclosed by the cube is given by:

$$V = s^3$$

#### Surface area of rectangular prism

Let W be a rectangular prism whose edges have lengths  $s_1$ ,  $s_2$ , and  $s_3$  as shown in Fig. 2.52. The surface area, A, of the prism is given by:

$$A = 2s_1s_2 + 2s_1s_3 + 2s_2s_3$$



**Figure 2.51** Surface area and volume of cube and enclosed solid.

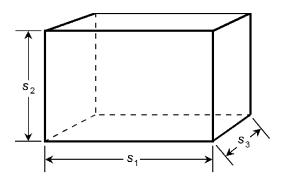


Figure 2.52 Surface area and volume of rectangular prism and enclosed solid.

#### Volume of rectangular prism solid

Let W be a rectangular prism as defined above and in Fig. 2.52. The volume, V, of the enclosed solid is given by:

$$V = s_1 s_2 s_3$$

#### Surface area of parallelepiped

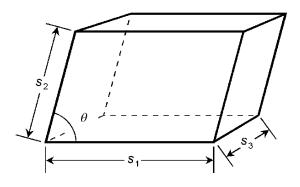
Let W be a parallelepiped whose edges have lengths  $s_1$ ,  $s_2$ , and  $s_3$ . Suppose the acute angle between edges  $s_1$  and  $s_2$  is  $\theta$  as shown in Fig. 2.53. The surface area, A, of the parallelepiped is given by:

$$A = 2s_1s_2 \sin \theta + 2s_1s_3 + 2s_2s_3$$

## Volume of parallelepiped solid

Let W be a parallelepiped as defined above and in Fig. 2.53. The volume, V, of the enclosed solid is given by:

$$V = s_1 s_2 s_3 \sin \theta$$



**Figure 2.53** Surface area and volume of parallelepiped and enclosed solid.

#### Surface area of torus

Let T be a torus with a circular cross section, an inner radius of  $r_1$ , and an outer radius of  $r_2$  as shown in Fig. 2.54. The surface area, A, of the torus is given by:

$$A = \pi^2 (r_2^2 - r_1^2)$$

#### Volume of toroidal solid

Let T be a torus as defined above and in Fig. 2.54. The volume, V, of the enclosed toroidal solid is given by:

$$V = \pi^2 (r_2 + r_1)(r_2 - r_1)^2 / 4$$

#### **Circular Functions**

There are six *circular trigonometric functions*. They operate on angles to yield real numbers, and are known as *sine*, *cosine*, *tangent*, *cosecant*, *secant*, and *cotangent*. In formulas and equations, they are abbreviated sin, cos, tan, csc, sec, and cot respectively.

#### **Basic circular functions**

Consider a circle in rectangular coordinates with the following equation:

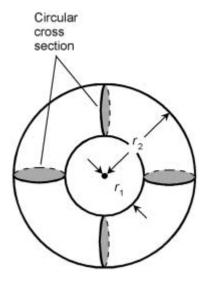


Figure 2.54 Surface area and volume of torus and enclosed solid.

$$x^2 + y^2 = 1$$

This is called the *unit circle* because its radius is one unit, and it is centered at the origin (0,0), as shown in Fig. 2.55. Let  $\theta$  be an angle whose apex is at the origin, and that is measured counterclockwise from the abscissa (x axis). Suppose this angle corresponds to a ray that intersects the unit circle at some point  $P = (x_0, y_0)$ . Then

$$y_0 = \sin \theta$$
$$x_0 = \cos \theta$$
$$y_0/x_0 = \tan \theta$$

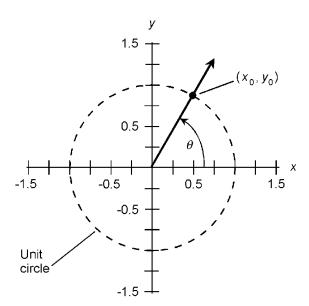
#### Secondary circular functions

Three more circular trigonometric functions are derived from those defined above. They are the *cosecant* function, the *secant* function, and the *cotangent* function. In formulas and equations, they are abbreviated  $\csc \theta$ ,  $\sec \theta$ , and  $\cot \theta$ . They are defined as follows:

$$\csc \theta = 1 / (\sin \theta) = 1/y_0$$

$$\sec \theta = 1 / (\cos \theta) = 1/x_0$$

$$\cot \theta = 1 / (\tan \theta) = x_0/y_0$$



**Figure 2.55** Unit-circle model for defining circular trigonometric functions.

#### Right-triangle model

Consider a right triangle  $\Delta PQR$ , such that  $\angle PQR$  is the right angle. Let a be the length of line segment RQ, b be the length of line segment RP as shown in Fig. 2.56. Let  $\theta$  be the angle between line segments RQ and RP. The six circular trigonometric functions can be defined as ratios between the lengths of the sides, as follows:

$$\sin \theta = b/c$$

$$\cos \theta = a/c$$

$$\tan \theta = b/a$$

$$\csc \theta = c/b$$

$$\sec \theta = c/a$$

$$\cot \theta = a/b$$

## Circular functions as imaginary powers of e

Let  $\theta$  be a real-number angle in radians. The values of the circular functions of  $\theta$  can be defined in exponential terms as imaginary-number powers of e, where e is the natural logarithm base and is equal to approximately 2.71828. The symbol j represents the unit imaginary number, which is the positive square root of -1. As long as denominators are nonzero, the following equations hold:

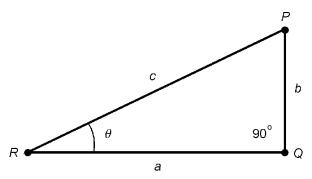


Figure 2.56 Right-triangle model for defining circular trigonometric functions.

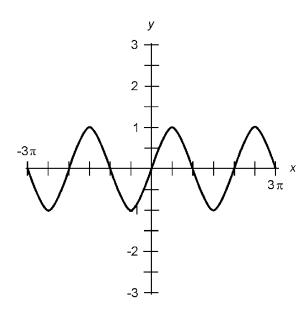
$$\sin \theta = (e^{j\theta} - e^{-j\theta})/j2$$
 $\cos \theta = (e^{j\theta} + e^{-j\theta})/2$ 
 $\tan \theta = (e^{j\theta} - e^{-j\theta})/j(e^{j\theta} + e^{-j\theta})$ 
 $\csc \theta = j2/(e^{j\theta} - e^{-j\theta})$ 
 $\sec \theta = 2/(e^{j\theta} + e^{-j\theta})$ 
 $\cot \theta = j(e^{j\theta} + e^{-j\theta})/(e^{j\theta} - e^{-j\theta})$ 

#### Graph of sine function

Figure 2.57 is a graph of the function  $y = \sin x$  for values of the domain x in radians from  $-3\pi$  to  $3\pi$  (-540 to 540 degrees). The range of the sine function is limited to values between, and including, -1 and 1.

#### Graph of cosine function

Figure 2.58 is a graph of the function  $y = \cos x$  for values of the domain x in radians from  $-3\pi$  to  $3\pi$  (-540 to 540 degrees). The range of the cosine function is limited to values between, and including, -1 and 1.



**Figure 2.57** Approximate graph of the sine function.

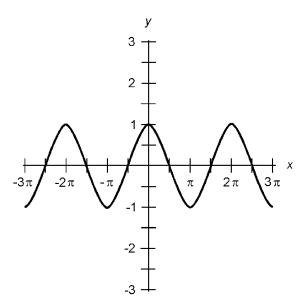


Figure 2.58 Approximate graph of the cosine function.

#### **Graph of tangent function**

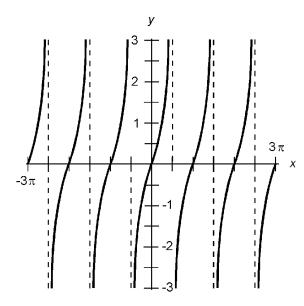
Figure 2.59 is a graph of the function  $y = \tan x$  for values of the domain x in radians from  $-3\pi$  to  $3\pi$  (-540 to 540 degrees). The range of the tangent function encompasses the entire set of real numbers. Asymptotes are shown as dotted lines. For values of x where these asymptotes intersect the x axis, the function is undefined.

### Graph of cosecant function

Figure 2.60 is a graph of the function  $y = \csc x$  for values of the domain x in radians from  $-3\pi$  to  $3\pi$  (-540 to 540 degrees). The range of the cosecant function encompasses all real numbers greater than or equal to 1, and all real numbers less than or equal to -1.

## **Graph of secant function**

Figure 2.61 is a graph of the function  $y = \sec x$  for values of the domain x in radians from  $-3\pi$  to  $3\pi$  (-540 to 540 degrees). The range of the secant function encompasses all real numbers greater than or equal to 1, and all real numbers less than or equal to -1.



**Figure 2.59** Approximate graph of the tangent function.

#### Graph of cotangent function

Figure 2.62 is a graph of the function  $y = \cot x$  for values of the domain x in radians from  $-3\pi$  to  $3\pi$  (-540 to 540 degrees). The range of the cotangent function encompasses the entire set of real numbers. Asymptotes are shown as dotted lines. For values of x where these asymptotes intersect the x axis, the function is undefined.

#### Inverse circular functions

Each of the six circular trigonometric functions has an inverse. These inverse relations operate on real numbers to yield angles, and are known as *arcsine*, *arccosine*, *arctangent*, *arccosecant*, *arcsecant*, and *arccotangent*. In formulas and equations, they are abbreviated arcsin or sin<sup>-1</sup>, arccos or cos<sup>-1</sup>, arctan or tan<sup>-1</sup>, arccsc or csc<sup>-1</sup>, arcsec or sec<sup>-1</sup>, and arccot or cot<sup>-1</sup> respectively. They are functions when their domains are restricted as shown in the graphs of Figs. 2.63 through 2.68.

#### Graph of arcsine function

Figure 2.63 is an approximate graph of the function  $y = \sin^{-1} x$  with its domain limited to values of x such that  $-1 \le x \le 1$ . The range of the arcsine function is limited to values of y between, and including,  $-\pi/2$  and  $\pi/2$  radians (-90 and 90 degrees).

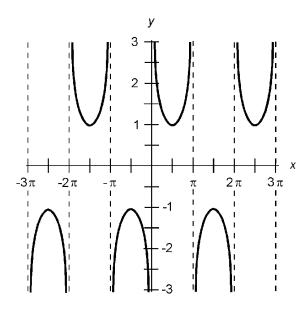


Figure 2.60 Approximate graph of the cosecant function.

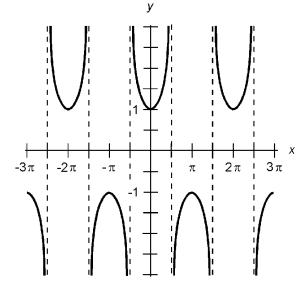


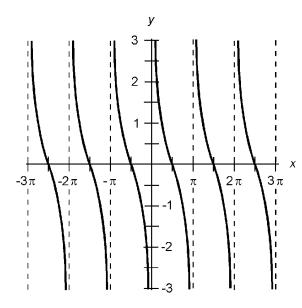
Figure 2.61 Approximate graph of the secant function.

#### Graph of arccosine function

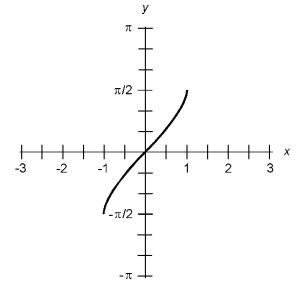
Figure 2.64 is an approximate graph of the function  $y = \cos^{-1} x$  with its domain limited to values of x such that  $-1 \le x \le 1$ . The range of the arccosine function is limited to values of y between, and including, 0 and  $\pi$  radians (0 and 180 degrees).

## Graph of arctangent function

Figure 2.65 is an approximate graph of the function  $y = \tan^{-1} x$ ; its domain encompasses the entire set of real num-



**Figure 2.62** Approximate graph of the cotangent function.

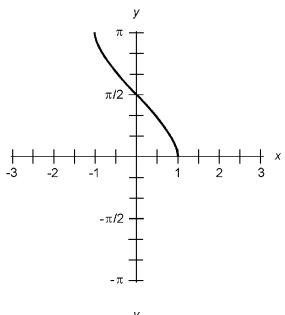


**Figure 2.63** Approximate graph of the arcsine function.

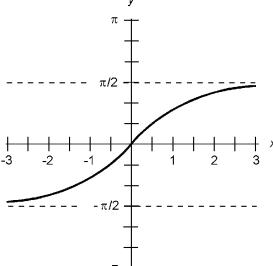
bers. The range of the arctangent function is limited to values of y between, but not including,  $-\pi/2$  and  $\pi/2$  radians (-90 and 90 degrees).

### Graph of arccosecant function

Figure 2.66 is an approximate graph of the function  $y = \csc^{-1} x$  with its domain limited to values of x such that  $x \le -1$  or  $x \ge 1$ . The range of the arccosecant function is limited to



**Figure 2.64** Approximate graph of the arccosine function.

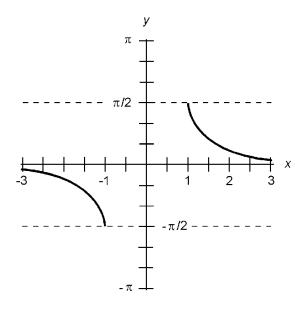


**Figure 2.65** Approximate graph of the arctangent function.

values of y in radians such that  $-\pi/2 \le y < 0$  or  $0 < y \le \pi/2$ . This corresponds to values of y in degrees such that  $-90 \le y < 0$  or  $0 < y \le 90$ .

### Graph of arcsecant function

Figure 2.67 is an approximate graph of the function  $y = \sec^{-1} x$  with its domain limited to values of x such that  $x \le -1$  or  $x \ge 1$ . The range of the arcsecant function is limited to values



**Figure 2.66** Approximate graph the arccosecant function.

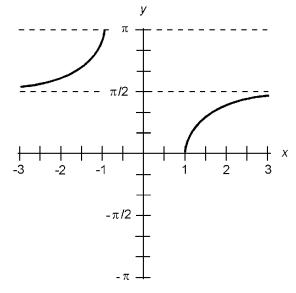
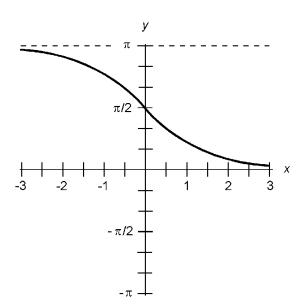


Figure 2.67 Approximate graph of the arcsecant function.

of y in radians such that  $0 \le y < \pi/2$  or  $\pi/2 < y \le \pi$ . This corresponds to values of y in degrees such that  $0 \le y < 90$  or  $90 < y \le 180$ .

#### **Graph of arccotangent function**

Figure 2.68 is an approximate graph of the function  $y = \cot^{-1} x$ ; its domain encompasses the entire set of real numbers. The range of the arccotangent function is limited to values of y between, but not including, 0 and  $\pi$  radians (0 and 180 degrees).



**Figure 2.68** Approximate graph of the arccotangent function.

#### Circular Identities

The following paragraphs depict common *trigonometric identities* for the circular functions. Unless otherwise specified, these formulas apply to angles  $\theta$  and  $\phi$  in the standard range, as follows:

$$0 \le \theta < 2\pi \text{ (in radians)}$$
 $0 \le \theta < 360 \text{ (in degrees)}$ 
 $0 \le \phi < 2\pi \text{ (in radians)}$ 
 $0 \le \phi < 360 \text{ (in degrees)}$ 

Angles outside the standard range should be converted to values within the standard range by adding or subtracting the appropriate integral multiple of  $2\pi$  radians (360 degrees).

## Pythagorean theorem for sine and cosine

The sum of the squares of the sine and cosine of an angle is always equal to 1. The following formula holds:

$$\sin^2\theta + \cos^2\theta = 1$$

# Pythagorean theorem for secant and tangent

The difference between the squares of the secant and tangent of an angle is always equal to either 1 or -1. The following formulas apply for all angles except  $\theta = \pi/2$  radians (90 degrees) and  $\theta = 3\pi/2$  radians (270 degrees):

$$\sec^2 \theta - \tan^2 \theta = 1$$
$$\tan^2 \theta - \sec^2 \theta = -1$$

#### Sine of negative angle

The sine of the negative of an angle is equal to the negative (additive inverse) of the sine of the angle. The following formula holds:

$$\sin -\theta = -\sin \theta$$

#### Cosine of negative angle

The cosine of the negative of an angle is equal to the cosine of the angle. The following formula holds:

$$\cos -\theta = \cos \theta$$

## Tangent of negative angle

The tangent of the negative of an angle is equal to the negative (additive inverse) of the tangent of the angle. The following formula applies for all angles except  $\theta = \pi/2$  radians (90 degrees) and  $\theta = 3\pi/2$  radians (270 degrees):

$$\tan -\theta = -\tan \theta$$

## Cosecant of negative angle

The cosecant of the negative of an angle is equal to the negative (additive inverse) of the cosecant of the angle. The following formula applies for all angles except  $\theta = 0$  radians (0 degrees) and  $\theta = \pi$  radians (180 degrees):

$$\csc -\theta = -\csc \theta$$

### Secant of negative angle

The secant of the negative of an angle is equal to the secant of the angle. The following formula applies for all angles except  $\theta = \pi/2$  radians (90 degrees) and  $\theta = 3\pi/2$  radians (270 degrees):

$$\sec -\theta = \sec \theta$$

#### Cotangent of negative angle

The cotangent of the negative of an angle is equal to the negative (additive inverse) of the cotangent of the angle. The following formula applies for all angles except  $\theta = 0$  radians (0 degrees) and  $\theta = \pi$  radians (180 degrees):

$$\cot -\theta = -\cot \theta$$

#### Periodicity of sine

The sine of an angle is equal to the sine of any integral multiple of  $2\pi$  radians added to, or subtracted from, that angle. If k is an integer, then the following formulas hold for angles  $\theta$  in radians:

$$\sin \theta = \sin (\theta + 2\pi k)$$

$$\sin \theta = \sin (\theta - 2\pi k)$$

For angles  $\theta$  in degrees, the equivalent formulas are:

$$\sin \theta = \sin (\theta + 360k)$$

$$\sin \theta = \sin (\theta - 360k)$$

## Periodicity of cosine

The cosine of an angle is equal to the cosine of any integral multiple of  $2\pi$  radians added to, or subtracted from, that angle. If k is an integer, then the following formulas hold for angles  $\theta$  in radians:

$$\cos \theta = \cos (\theta + 2\pi k)$$
 $\cos \theta = \cos (\theta - 2\pi k)$ 

For angles  $\theta$  in degrees, the equivalent formulas are:

$$\cos \theta = \cos (\theta + 360k)$$
  
 $\cos \theta = \cos (\theta - 360k)$ 

#### Periodicity of tangent

The tangent of an angle is equal to the tangent of any integral multiple of  $\pi$  radians added to, or subtracted from, that angle. If k is an integer, the following formulas apply for all angles except  $\theta = \pi/2$  radians and  $\theta = 3\pi/2$  radians:

$$an \theta = tan (\theta + \pi k)$$
  
 $an \theta = tan (\theta - \pi k)$ 

For angles  $\theta$  in degrees, the following formulas apply for all angles except  $\theta = 90$  and  $\theta = 270$ :

$$\tan \theta = \tan (\theta + 180k)$$
  
 $\tan \theta = \tan (\theta - 180k)$ 

## Periodicity of cosecant

The cosecant of an angle is equal to the cosecant of any integral multiple of  $2\pi$  radians added to, or subtracted from, that angle. If k is an integer, the following formulas apply for all angles except  $\theta = 0$  radians and  $\theta = \pi$  radians:

$$\csc \theta = \csc (\theta + 2\pi k)$$
 $\csc \theta = \csc (\theta - 2\pi k)$ 

For angles  $\theta$  in degrees, the following formulas apply for all angles except  $\theta = 0$  and  $\theta = 180$ :

$$\csc \theta = \csc (\theta + 360k)$$
  
 $\csc \theta = \csc (\theta - 360k)$ 

#### Periodicity of secant

The secant of an angle is equal to the secant of any integral multiple of  $2\pi$  radians added to, or subtracted from, that angle. If k is an integer, the following formulas apply for all angles except  $\theta = \pi/2$  radians and  $\theta = 3\pi/2$  radians:

$$\sec \theta = \sec (\theta + 2\pi k)$$

$$\sec \theta = \sec (\theta - 2\pi k)$$

For angles  $\theta$  in degrees, the following formulas apply for all angles except  $\theta = 90$  and  $\theta = 270$ :

$$\sec \theta = \sec (\theta + 360k)$$

$$\sec \theta = \sec (\theta - 360k)$$

### Periodicity of cotangent

The cotangent of an angle is equal to the cotangent of any integral multiple of  $\pi$  radians added to, or subtracted from, that angle. If k is an integer, the following formulas apply for all angles except  $\theta = 0$  radians and  $\theta = \pi$  radians:

$$\cot \theta = \cot (\theta + \pi k)$$

$$\cot \theta = \cot (\theta - \pi k)$$

For angles  $\theta$  in degrees, the following formulas apply for all angles except  $\theta = 0$  and  $\theta = 180$ :

$$\cot \theta = \cot (\theta + 180k)$$

$$\cot \theta = \cot (\theta - 180k)$$

## Sine of double angle

The sine of twice any given angle is equal to twice the sine of the original angle times the cosine of the original angle:

$$\sin 2\theta = 2 \sin \theta \cos \theta$$

## Cosine of double angle

The cosine of twice any given angle can be found according to either of the following two formulas:

$$\cos 2\theta = 1 - (2 \sin^2 \theta)$$
$$\cos 2\theta = (2 \cos^2 \theta) - 1$$

#### Tangent of double angle

The tangent of twice any given angle can be found according to the following formula:

$$\tan 2\theta = (2 \tan \theta)/(1 - \tan^2 \theta)$$

One or both of the above tangent functions is/are undefined, and therefore the formula does not apply in the following cases:

 $\theta = \pi/4 \text{ radians (45 degrees)}$  $\theta = \pi/2 \text{ radians (90 degrees)}$ 

 $\theta = 3\pi/4 \text{ radians } (135 \text{ degrees})$ 

 $\theta = \pi \text{ radians (180 degrees)}$ 

 $\theta = 5\pi/4 \text{ radians } (225 \text{ degrees})$ 

 $\theta = 3\pi/2 \text{ radians } (270 \text{ degrees})$ 

 $\theta = 7\pi/4 \text{ radians } (315 \text{ degrees})$ 

## Sine of half angle

The sine of half any given angle can be found according to the following formula when  $0 \le \theta < \pi$  radians  $(0 \le \theta < 180 \text{ degrees})$ :

$$\sin (\theta/2) = ((1 - \cos \theta)/2)^{1/2}$$

When  $\pi \le \theta < 2\pi$  radians (180  $\le \theta <$  360 degrees), the formula is:

$$\sin (\theta/2) = -((1 - \cos \theta)/2)^{1/2}$$

## Cosine of half angle

The cosine of half any given angle can be found according to the following formula when  $0 \le \theta < \pi/2$  radians  $(0 \le \theta < 90$  degrees) or  $3\pi/2 \le \theta < 2\pi$  radians  $(270 \le \theta < 360$  degrees):

$$\cos (\theta/2) = ((1 + \cos \theta)/2)^{1/2}$$

When  $\pi/2 \le \theta < 3\pi/2$  radians (90  $\le \theta < 270$  degrees) the formula is:

$$\cos (\theta/2) = -((1 + \cos \theta)/2)^{1/2}$$

### Tangent of half angle

The tangent of half any given angle can be found according to the following formula when  $0 \le \theta < \pi/2$  radians ( $0 \le \theta < 90$  degrees) or  $\pi < \theta < 3\pi/2$  radians ( $180 < \theta < 270$  degrees):

$$\tan (\theta/2) = ((1 - \cos \theta)/(1 + \cos \theta))^{1/2}$$

When  $\pi/2 \le \theta < \pi$  radians (90  $\le \theta <$  180 degrees) or  $3\pi/2 \le \theta < 2\pi$  radians (270  $\le \theta <$  360 degrees), the formula is:

$$\tan (\theta/2) = -((1 - \cos \theta)/(1 + \cos \theta))^{1/2}$$

The following formula can be used for all angles except  $\pi$  radians (180 degrees):

$$\tan (\theta/2) = (\sin \theta)/(1 + \cos \theta)$$

Either of the following two formulas hold for all angles except 0 and  $\pi$  radians (0 and 180 degrees):

$$\tan (\theta/2) = (1 - \cos \theta)/(\sin \theta)$$
$$\tan (\theta/2) = \csc \theta - \cot \theta$$

## Sine of angular sum

The sine of the sum of two angles  $\theta$  and  $\phi$  can be found according to the following formula:

$$\sin (\theta + \phi) = (\sin \theta)(\cos \phi) + (\cos \theta)(\sin \phi)$$

## Cosine of angular sum

The cosine of the sum of two angles  $\theta$  and  $\phi$  can be found according to the following formula:

$$\cos (\theta + \phi) = (\cos \theta)(\cos \phi) - (\sin \theta)(\sin \phi)$$

#### Tangent of angular sum

The tangent of the sum of two angles  $\theta$  and  $\phi$  can be found according to the following formula:

$$\tan (\theta + \phi) = (\tan \theta + \tan \phi)/(1 - (\tan \theta)(\tan \phi))$$

One or more of the functions within the above equation is/are undefined, and therefore the formula does not apply in the following cases:

$$\theta=\pi/2$$
 radians (90 degrees)  
 $\phi=\pi/2$  radians (90 degrees)  
 $\theta+\phi=\pi/2$  radians (90 degrees)  
 $\theta=3\pi/2$  radians (270 degrees)  
 $\phi=3\pi/2$  radians (270 degrees)  
 $\theta+\phi=3\pi/2$  radians (270 degrees)  
(tan  $\theta$ )(tan  $\phi$ ) = 1

### Sine of angular difference

The sine of the difference between two angles  $\theta$  and  $\phi$  can be found according to the following formula:

$$\sin (\theta - \phi) = (\sin \theta)(\cos \phi) - (\cos \theta)(\sin \phi)$$

## Cosine of angular difference

The cosine of the difference between two angles  $\theta$  and  $\phi$  can be found according to the following formula:

$$\cos (\theta - \phi) = (\cos \theta)(\cos \phi) + (\sin \theta)(\sin \phi)$$

## Tangent of angular difference

The tangent of the difference between two angles  $\theta$  and  $\phi$  can be found according to the following formula:

$$\tan (\theta - \phi) = (\tan \theta - \tan \phi) / ((1 + (\tan \theta)(\tan \phi)))$$

One or more of the functions within the above equation is/are

undefined, and therefore the formula does not apply in the following cases:

$$\theta = \pi/2 \text{ radians (90 degrees)}$$
 $\phi = \pi/2 \text{ radians (90 degrees)}$ 
 $\theta - \phi = \pi/2 \text{ radians (90 degrees)}$ 
 $\theta = 3\pi/2 \text{ radians (270 degrees)}$ 
 $\phi = 3\pi/2 \text{ radians (270 degrees)}$ 
 $\theta - \phi = 3\pi/2 \text{ radians (270 degrees)}$ 
 $(\tan \theta)(\tan \phi) = -1$ 

#### Sine of complementary angle

The sine of the complement of an angle is equal to the cosine of the angle. The following formula holds for angles in radians:

$$\sin (\pi/2 - \theta) = \cos \theta$$

For angles in degrees, the equivalent formula is:

$$\sin (90 - \theta) = \cos \theta$$

## Cosine of complementary angle

The cosine of the complement of an angle is equal to the sine of the angle. The following formula holds:

$$\cos (\pi/2 - \theta) = \sin \theta$$

For angles in degrees, the equivalent formula is:

$$\cos (90 - \theta) = \sin \theta$$

## Tangent of complementary angle

The tangent of the complement of an angle is equal to the cotangent of the angle. The following formula holds:

$$\tan (\pi/2 - \theta) = \cot \theta$$

For angles in degrees, the equivalent formula is:

$$\tan (90 - \theta) = \cot \theta$$

The functions within the above equations are undefined, and therefore the formulas do not apply in the following cases:

$$\theta = 0$$
 radians (0 degrees)

$$\theta = \pi \text{ radians (180 degrees)}$$

#### Cosecant of complementary angle

The cosecant of the complement of an angle is equal to the secant of the angle. The following formula holds:

$$\csc(\pi/2 - \theta) = \sec \theta$$

For angles in degrees, the equivalent formula is:

$$\csc(90 - \theta) = \sec \theta$$

The functions within the above equations are undefined, and therefore the formulas do not apply in the following cases:

$$\theta = \pi/2 \text{ radians (90 degrees)}$$

$$\theta = 3\pi/2 \text{ radians } (270 \text{ degrees})$$

## Secant of complementary angle

The secant of the complement of an angle is equal to the cosecant of the angle. The following formula holds:

$$\sec (\pi/2 - \theta) = \csc \theta$$

For angles in degrees, the equivalent formula is:

$$\sec (90 - \theta) = \csc \theta$$

The functions within the above equations are undefined, and therefore the formulas do not apply in the following cases:

$$\theta = 0$$
 radians (0 degrees)

$$\theta = \pi \text{ radians (180 degrees)}$$

#### Cotangent of complementary angle

The cotangent of the complement of an angle is equal to the tangent of the angle. The following formula holds:

$$\cot (\pi/2 - \theta) = \tan \theta$$

For angles in degrees, the equivalent formula is:

$$\cot (90 - \theta) = \tan \theta$$

The functions within the above equations are undefined, and therefore the formulas do not apply in the following cases:

$$\theta = \pi/2 \text{ radians (90 degrees)}$$

$$\theta = 3\pi/2 \text{ radians } (270 \text{ degrees})$$

### Sine of supplementary angle

The sine of the supplement of an angle is equal to the sine of the angle. The following formula holds:

$$\sin (\pi - \theta) = \sin \theta$$

For angles in degrees, the equivalent formula is:

$$\sin(180 - \theta) = \sin \theta$$

## Cosine of supplementary angle

The cosine of the supplement of an angle is equal to the negative (additive inverse) of the cosine of the angle. The following formula holds:

$$\cos (\pi - \theta) = -\cos \theta$$

For angles in degrees, the equivalent formula is:

$$\cos (180 - \theta) = -\cos \theta$$

#### Tangent of supplementary angle

The tangent of the supplement of an angle is equal to the negative (additive inverse) of the tangent of the angle. The following formula holds:

$$\tan (\pi - \theta) = -\tan \theta$$

For angles in degrees, the equivalent formula is:

$$\tan (180 - \theta) = -\tan \theta$$

The functions within the above equations are undefined, and therefore the formulas do not apply in the following cases:

$$\theta = \pi/2 \text{ radians (90 degrees)}$$

$$\theta = 3\pi/2 \text{ radians } (270 \text{ degrees})$$

#### Cosecant of supplementary angle

The cosecant of the supplement of an angle is equal to the cosecant of the angle. The following formula holds:

$$\csc(\pi - \theta) = \csc \theta$$

For angles in degrees, the equivalent formula is:

$$\csc (180 - \theta) = \csc \theta$$

The functions within the above equations are undefined, and therefore the formulas do not apply in the following cases:

$$\theta = 0$$
 radians (0 degrees)

$$\theta=\pi \ {
m radians} \ (180 \ {
m degrees})$$

## Secant of supplementary angle

The secant of the supplement of an angle is equal to the negative (additive inverse) of the secant of the angle. The following formula holds:

$$\sec (\pi - \theta) = -\sec \theta$$

For angles in degrees, the equivalent formula is:

$$\sec (180 - \theta) = -\sec \theta$$

The functions within the above equations are undefined, and therefore the formulas do not apply in the following cases:

$$\theta = \pi/2 \text{ radians (90 degrees)}$$

$$\theta = 3\pi/2 \text{ radians } (270 \text{ degrees})$$

#### Cotangent of supplementary angle

The cotangent of the supplement of an angle is equal to the negative (additive inverse) of the cotangent of the angle. The following formula holds:

$$\cot (\pi - \theta) = -\cot \theta$$

For angles in degrees, the equivalent formula is:

$$\cot (180 - \theta) = -\cot \theta$$

The functions within the above equations are undefined, and therefore the formulas do not apply in the following cases:

$$\theta = 0$$
 radians (0 degrees)

$$\theta = \pi \text{ radians (180 degrees)}$$

## **Hyperbolic Functions**

There are six *hyperbolic functions* that are analogous in some ways to the circular trigonometric functions. They are known as *hyperbolic sine*, *hyperbolic cosine*, *hyperbolic tangent*, *hyperbolic cosecant*, *hyperbolic secant*, and *hyperbolic cotangent*. In formulas and equations, they are abbreviated sinh, cosh, tanh, csch, sech, and coth respectively.

## Hyperbolic functions as powers of e

Let x be a real number. The values of the hyperbolic functions of x can be defined in exponential terms as powers of e, where e is the natural logarithm base and is equal to approximately 2.71828. As long as denominators are nonzero, the following equations hold:

$$\sinh x = (e^{x} - e^{-x})/2$$

$$\cosh x = (e^{x} + e^{-x})/2$$

$$\tanh x = \sinh x/\cosh x = (e^{x} - e^{-x})/(e^{x} + e^{-x})$$

$$\operatorname{csch} x = 1/\sinh x = 2/(e^{x} - e^{-x})$$

$$\operatorname{sech} x = 1/\cosh x = 2/(e^{x} + e^{-x})$$

$$\coth x = \cosh x/\sinh x = (e^{x} + e^{-x})/(e^{x} - e^{-x})$$

#### Hyperbolic functions as series

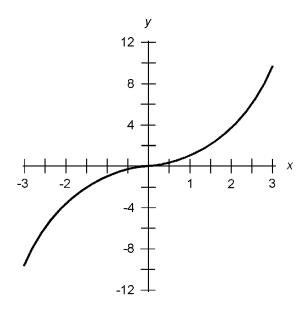
Let *x* be a real number. The exclamation symbol (!) denotes factorial. The following equations hold:

$$\sinh x = x + x^3/3! + x^5/5! + x^7/7! + \dots$$

$$\cosh x = 1 + x^2/2! + x^4/4! + x^6/6! + \dots$$

### Graph of hyperbolic sine function

Figure 2.69 is an approximate graph of the function  $y = \sinh x$ ; both its domain and range extend over the entire set of real numbers.



**Figure 2.69** Approximate graph of the hyperbolic sine function.

### Graph of hyperbolic cosine function

Figure 2.70 is an approximate graph of the function  $y = \cosh x$ . Its domain extends over the entire set of real numbers, and its range encompasses the set of real numbers y such that  $y \ge 1$ .

#### Graph of hyperbolic tangent function

Figure 2.71 is an approximate graph of the function  $y = \tanh x$ ; its domain encompasses the entire set of real numbers.

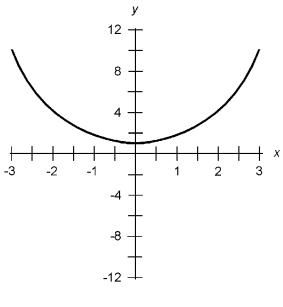


Figure 2.70 Approximate graph of the hyperbolic cosine function.

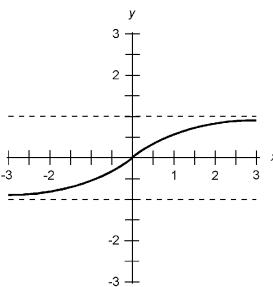


Figure 2.71 Approximate graph of the hyperbolic tangent function.

The range of the hyperbolic tangent function is limited to the set of real numbers y such that -1 < y < 1.

#### Graph of hyperbolic cosecant function

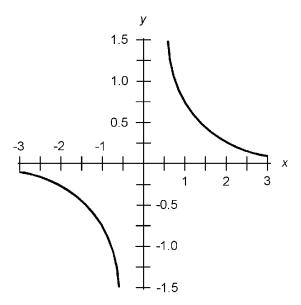
Figure 2.72 is an approximate graph of the function  $y = \operatorname{csch} x$ ; its domain encompasses the set of real numbers x such that  $x \neq 0$ . The range of the hyperbolic cotangent function encompasses the set of real numbers y such that  $y \neq 0$ .

#### Graph of hyperbolic secant function

Figure 2.73 is an approximate graph of the function  $y = \operatorname{sech} x$ . Its domain encompasses the entire set of real numbers. Its range is limited to the set of real numbers y such that  $0 < y \le 1$ .

#### Graph of hyperbolic cotangent function

Figure 2.74 is an approximate graph of the function  $y = \coth x$ ; its domain encompasses the entire set of real numbers x such that  $x \neq 0$ . The range of the hyperbolic cotangent function encompasses the set of real numbers y such that y < -1 or y > 1.



**Figure 2.72** Approximate graph of the hyperbolic cosecant function.

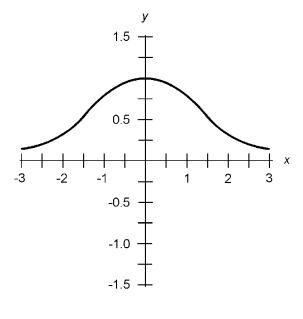
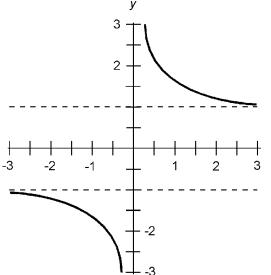


Figure 2.73 Approximate graph of the hyperbolic secant function.



**Figure 2.74** Approximate graph of the hyperbolic cotangent function.

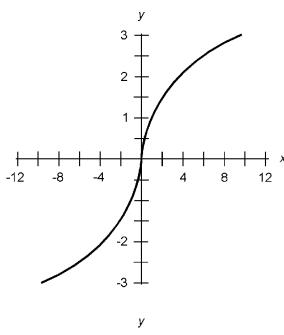
### Inverse hyperbolic functions

Each of the six hyperbolic functions has an inverse. These inverse relations are known as *hyperbolic arcsine*, *hyperbolic arccosecant*, *hyperbolic arccosecant*, *hyperbolic arcsecant*, and *hyperbolic arccotangent*. In formulas and equations, they are abbreviated arcsinh or sinh<sup>-1</sup>, arccosh or cosh<sup>-1</sup>, arctanh or tanh<sup>-1</sup>, arccsch or csch<sup>-1</sup>, arcsech or sech<sup>-1</sup>, and arccoth or coth<sup>-1</sup> respectively. They are functions when their do-

mains are restricted, as shown in the graphs of Figs. 2.75 through 2.80.

#### Graph of hyperbolic arcsine function

Figure 2.75 is an approximate graph of the function  $y = \sinh^{-1} x$ ; both its domain and range encompass the entire set of real numbers.



**Figure 2.75** Approximate graph of the hyperbolic arcsine function.

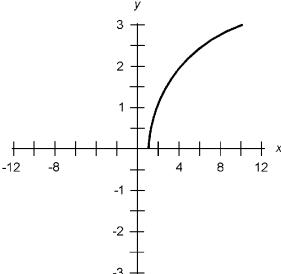


Figure 2.76 Approximate graph of the hyperbolic arccosine function.

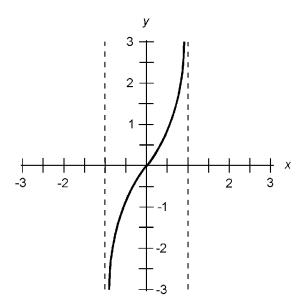


Figure 2.77 Approximate graph of the hyperbolic arctangent function.

#### Graph of hyperbolic arccosine function

Figure 2.76 is an approximate graph of the function  $y = \cosh^{-1} x$ . The domain includes real numbers x such that  $x \ge 1$ . The range of the hyperbolic arccosine function is limited to the non-negative reals, that is, to real numbers y such that  $y \ge 0$ .

## Graph of hyperbolic arctangent function

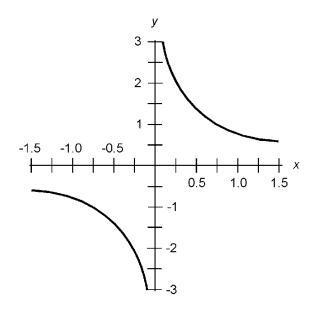
Figure 2.77 is an approximate graph of the function  $y = \tanh^{-1} x$ . The domain is limited to real numbers x such that -1 < x < 1. The range of the hyperbolic arctangent function spans the entire set of real numbers.

# Graph of hyperbolic arccosecant function

Figure 2.78 is an approximate graph of the function  $y = \operatorname{csch}^{-1} x$ . Both the domain and the range of the hyperbolic arc-cosecant function include all real numbers except zero.

## Graph of hyperbolic arcsecant function

Figure 2.79 is an approximate graph of the function  $y = \operatorname{sech}^{-1} x$ . The domain of this function is limited to real numbers



**Figure 2.78** Approximate graph of the hyperbolic arccosecant function.

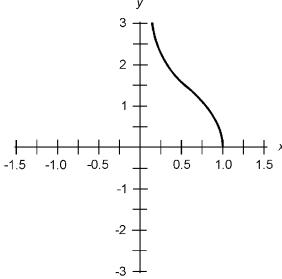
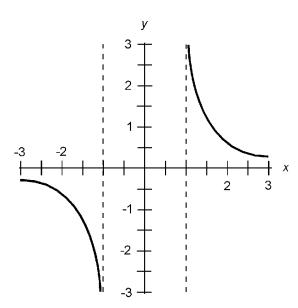


Figure 2.79 Approximate graph of the hyperbolic arcsecant function.

x such that  $0 < x \le 1$ . The range of the hyperbolic arcsecant function is limited to the non-negative reals, that is, to real numbers y such that  $y \ge 0$ .

# Graph of hyperbolic arccotangent function

Figure 2.80 is an approximate graph of the function  $y = \coth^{-1} x$ . The domain of this function includes all real numbers x such that x < -1 or x > 1. The range of the hyperbolic arccotangent function includes all real numbers except zero.



**Figure 2.80** Approximate graph of the hyperbolic arccotangent function.

# Inverse hyperbolic functions as natural logarithms

Let x be a real number. The values of the inverse hyperbolic functions of x can be defined in logarithmic terms, where ln represents the natural (base-e) logarithm function, and the domains (values of x) are restricted as defined in the preceding paragraphs and in Figs. 2.75 through 2.80. The following equations hold:

$$\sinh^{-1} x = \ln (x + (x^2 + 1)^{1/2})$$

$$\cosh^{-1} x = \ln (x + (x^2 - 1)^{1/2})$$

$$\tanh^{-1} x = 0.5 \ln ((1 + x)/(1 - x))$$

$$\operatorname{csch}^{-1} x = \ln (x^{-1} + (x^{-2} + 1)^{1/2})$$

$$\operatorname{sech}^{-1} x = \ln (x^{-1} + (x^{-2} - 1)^{1/2})$$

$$\coth^{-1} x = 0.5 \ln ((x + 1)/(x - 1))$$

## **Hyperbolic Identities**

The following paragraphs depict common identities for hyperbolic functions. Unless otherwise specified, values of variables can span the real-number domains of the hyperbolic functions as defined above.

## Pythagorean theorem for hyperbolic sine and cosine

The difference between the squares of the hyperbolic sine and hyperbolic cosine of a variable is always equal to either 1 or -1. The following formulas hold for all nonzero real numbers x:

$$\sinh^2 x - \cosh^2 x = -1$$
$$\cosh^2 x - \sinh^2 x = 1$$

# Pythagorean theorem for hyperbolic cotangent and cosecant

The difference between the squares of the hyperbolic cotangent and hyperbolic cosecant of a variable is always equal to either 1 or -1. The following formulas hold for all nonzero real numbers x:

$$\operatorname{csch}^{2} x - \operatorname{coth}^{2} x = -1$$
$$\operatorname{coth}^{2} x - \operatorname{csch}^{2} x = 1$$

# Pythagorean theorem for hyperbolic secant and tangent

The sum of the squares of the hyperbolic secant and hyperbolic tangent of a variable is always equal to 1. The following formula holds for all real numbers *x*:

$$\operatorname{sech}^2 x + \tanh^2 x = 1$$

## Hyperbolic sine of negative variable

The hyperbolic sine of the negative of a variable is equal to the negative (additive inverse) of the hyperbolic sine of the variable. The following formula holds for all real numbers x:

$$\sinh -x = -\sinh x$$

## Hyperbolic cosine of negative variable

The hyperbolic cosine of the negative of a variable is equal to the hyperbolic cosine of the variable. The following formula holds for all real numbers *x*:

$$\cosh -x = \cosh x$$

### Hyperbolic tangent of negative variable

The hyperbolic tangent of the negative of a variable is equal to the negative (additive inverse) of the hyperbolic tangent of the variable. The following formula holds for all real numbers x:

$$\tanh -x = -\tanh x$$

# Hyperbolic cosecant of negative variable

The hyperbolic cosecant of the negative of a variable is equal to the negative (additive inverse) of the hyperbolic cosecant of the variable. The following formula holds for all nonzero real numbers x:

$$\operatorname{csch} -x = -\operatorname{csch} x$$

#### Hyperbolic secant of negative variable

The hyperbolic secant of the negative of a variable is equal to the hyperbolic secant of the variable. The following formula holds for all real numbers *x*:

$$\operatorname{sech} -x = \operatorname{sech} x$$

## Hyperbolic cotangent of negative variable

The hyperbolic cotangent of the negative of a variable is equal to the negative (additive inverse) of the hyperbolic cotangent of the variable. The following formula holds for all nonzero real numbers x:

$$\coth -x = -\coth x$$

### Hyperbolic sine of double value

The hyperbolic sine of twice any given variable is equal to twice the hyperbolic sine of the original variable times the hyperbolic cosine of the original variable. The following formula holds for all real numbers x:

$$\sinh 2x = 2 \sinh x \cosh x$$

### Hyperbolic cosine of double value

The hyperbolic cosine of twice any given variable can be found according to any of the following three formulas for all real numbers x:

$$\cosh 2x = \cosh^2 x + \sinh^2 x$$

$$\cosh 2x = 1 + 2 \sinh^2 x$$

$$\cosh 2x = 2 \cosh^2 x - 1$$

#### Hyperbolic tangent of double value

The hyperbolic tangent of twice any given variable can be found according to the following formula for all real numbers x:

$$\tanh 2x = (2 \tanh x) / (1 + \tanh^2 x)$$

#### Hyperbolic sine of half value

The hyperbolic sine of half any given variable can be found according the following formula for all non-negative real numbers x:

$$\sinh (x/2) = ((1 - \cosh x)/2)^{1/2}$$

For negative real numbers x, the formula is:

$$\sinh (x/2) = -((1 - \cosh x)/2)^{1/2}$$

## Hyperbolic cosine of half value

The hyperbolic cosine of half any given variable can be found according to the following formula for all real numbers x:

$$\cos (x/2) = ((1 + \cos x)/2)^{1/2}$$

## Hyperbolic tangent of half value

The hyperbolic tangent of half any given variable can be found according to the following formula for all non-negative real numbers x:

$$\tanh (x/2) = ((\cosh x - 1)/(\cosh x + 1))^{1/2}$$

For negative real numbers x, the formula is:

$$\tanh (x/2) = -((\cosh x - 1) / (\cosh x + 1))^{1/2}$$

The following formula applies for all real numbers x:

$$tanh (x/2) = sinh x/(cosh x + 1)$$

The following formula applies for all nonzero real numbers *x*:

$$\tanh (x/2) = (\cosh x - 1)/\sinh x$$

## Hyperbolic sine of sum

The hyperbolic sine of the sum of two variables x and y can be found according to the following formula:

$$\sinh (x + y) = \sinh x \cosh y + \cosh x \sinh y$$

## Hyperbolic cosine of sum

The hyperbolic cosine of the sum of two variables x and y can be found according to the following formula:

$$\cosh (x + y) = \cosh x \cosh y + \sinh x \sinh y$$

## Hyperbolic tangent of sum

The hyperbolic tangent of the sum of two variables x and y can be found according to the following formula, provided  $\tanh x \tanh y \neq -1$ :

$$tanh (x + y) = (tanh x + tanh y)/(1 + tanh x tanh y)$$

## Hyperbolic sine of difference

The hyperbolic sine of the difference between two variables x and y can be found according to the following formula:

$$\sinh (x - y) = \sinh x \cosh y - \cosh x \sinh y$$

#### Hyperbolic cosine of difference

The hyperbolic cosine of the difference between two variables x and y can be found according to the following formula:

$$\cosh (x - y) = \cosh x \cosh y - \sinh x \sinh y$$

## Hyperbolic tangent of difference

The hyperbolic tangent of the difference between two variables x and y can be found according to the following formula, provided  $\tanh x \tanh y \neq 1$ :

$$\tanh (x - y) = (\tanh x - \tanh y)/(1 - \tanh x \tanh y)$$

## Logarithms

A *logarithm* (sometimes called a *log*) is an exponent to which a constant is raised to obtain a given number. Suppose the following relationship exists among three real numbers a, and x, and y:

$$a^y = x$$

Then y is the base-a logarithm of x. This expression is written

$$y = \log_a x$$

The two most common logarithm bases are a = 10 and  $a = e \approx 2.71828$ .

## Common logarithms

Base-10 logarithms are also known as *common logarithms* or *common logs*. In equations, common logarithms are denoted by writing "log" without a subscript. For example:

$$\log 10 = 1.000$$

Figure 2.81 is an approximate linear-coordinate graph of the function  $y = \log x$ . Figure 2.82 is the same graph in semilog coordinates. The domain is limited to the positive reals, that is, to real numbers x such that x > 0. The range of the common log function encompasses the entire set of real numbers.

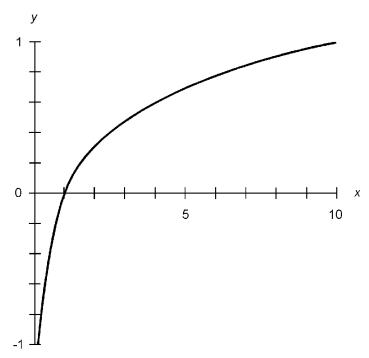
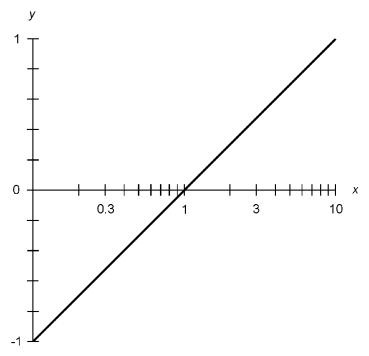


Figure 2.81 Approximate linear-coordinate graph of the common logarithm function.



 $\begin{tabular}{ll} \textbf{Figure 2.82} & Approximate semilog-coordinate graph of the common logarithm function.} \end{tabular}$ 

#### **Natural logarithms**

Base-*e* logarithms are also called *natural logs* or *Napierian logs*. In equations, the natural-log function is usually denoted "ln" or "log<sub>e</sub>." For example:

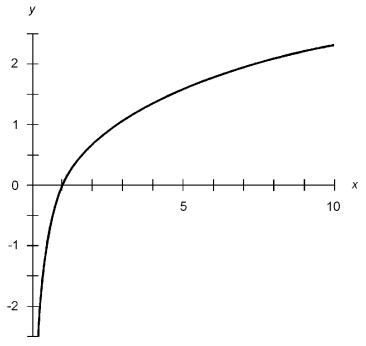
$$\ln 2.71828 = \log_e 2.71828 \approx 1.00000$$

Figure 2.83 is an approximate linear-coordinate graph of the function  $y = \ln x$ . Figure 2.84 is the same graph in semilog coordinates. The domain is limited to the positive reals, that is, to real numbers x such that x > 0. The range of the natural log function encompasses the entire set of real numbers.

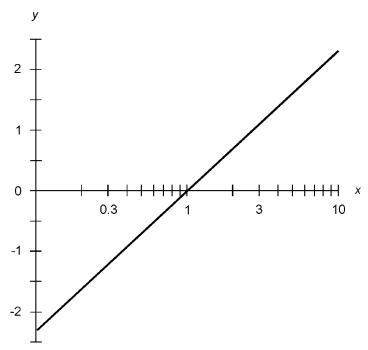
# Common logarithm in terms of natural logarithm

Let x be a positive real number. The common logarithm of x can be expressed in terms of the natural logarithms of x and 10:

$$\log x = \ln x / \ln 10 \approx 0.434 \ln x$$



**Figure 2.83** Approximate linear-coordinate graph of the natural logarithm function.



**Figure 2.84** Approximate semilog-coordinate graph of the natural logarithm function.

# Natural logarithm in terms of common logarithm

Let x be a positive real number. The natural logarithm of x can be expressed in terms of the common logarithms of x and e:

$$\ln x = \log x / \log e \approx 2.303 \log x$$

## Common logarithm of product

Let *x* and *y* be positive real numbers. The common logarithm of the product is equal to the sum of the common logarithms of the individual numbers:

$$\log xy = \log x + \log y$$

## Natural logarithm of product

Let *x* and *y* be positive real numbers. The natural logarithm of the product is equal to the sum of the natural logarithms of the individual numbers:

$$\ln xy = \ln x + \ln y$$

## Common logarithm of ratio

Let x and y be positive real numbers. The common logarithm of their ratio, or quotient, is equal to the difference between the common logarithms of the individual numbers:

$$\log (x/y) = -\log (y/x) = \log x - \log y$$

## Natural logarithm of ratio

Let *x* and *y* be positive real numbers. The natural logarithm of their ratio, or quotient, is equal to the difference between the natural logarithms of the individual numbers:

$$\ln (x/y) = -\ln (y/x) = \ln x - \ln y$$

## Common logarithm of power

Let x be a positive real number; let y be any real number. The common logarithm of x raised to the power y can be reduced to a product, as follows:

$$\log x^y = y \log x$$

## Natural logarithm of power

Let x be a positive real number; let y be any real number. The natural logarithm of x raised to the power y can be reduced to a product, as follows:

$$\ln x^y = y \ln x$$

## Common logarithm of reciprocal

Let x be a positive real number. The common logarithm of the reciprocal (multiplicative inverse) of x is equal to the additive inverse of the common logarithm of x, as follows:

$$\log (1/x) = -\log x$$

## Natural logarithm of reciprocal

Let x be a positive real number. The natural logarithm of the reciprocal (multiplicative inverse) of x is equal to the additive inverse of the natural logarithm of x, as follows:

$$\ln (1/x) = -\ln x$$

#### Common logarithm of root

Let x be a positive real number; let y be any real number except zero. The common logarithm of the yth root of x (also denoted as x to the 1/y power) is given by:

$$\log (x^{1/y}) = (\log x)/y$$

#### Natural logarithm of root

Let x be a positive real number; let y be any real number except zero. The natural logarithm of the yth root of x (also denoted as x to the 1/yth power) is given by:

$$\ln (x^{1/y}) = (\ln x)/y$$

## Common logarithm of power of 10

The common logarithm of 10 to any real-number power is always equal to that real number:

$$\log (10^x) = x$$

## Natural logarithm of power of e

The natural logarithm of e to any real-number power is always equal to that real number:

$$\ln (e^x) = x$$

## Natural logarithm of complex number

Let c be a complex number in polar form:

$$c = r \cos \theta + j(r \sin \theta)$$

where r represents the length of the complex vector in the

complex-number plane, and  $\theta$  represents the angle in radians counterclockwise from the abscissa (the positive real-number axis). Let k be an integer. The natural logarithm of c is periodic and can be depicted by the following formula:

$$\ln c = \ln r + j(\theta + 2k\pi)$$

## **Exponential Functions**

An *exponential* is a number that results from the raising of a constant to a given power. Suppose the following relationship exists among three real numbers a, x, and y:

$$a^x = y$$

Then y is the *base-a exponential* of x. The two most common exponential-function bases are a=10 and  $a=e\approx 2.71828$ .

#### **Common exponentials**

Base-10 exponentials are also known as *common exponentials*. For example:

$$10^{-3.000} = 0.001$$

Figure 2.85 is an approximate linear-coordinate graph of the function  $y = 10^x$ . Figure 2.86 is the same graph in semilog coordinates. The domain encompasses the entire set of real numbers. The range is limited to the positive reals, that is, to real numbers y such that y > 0.

## Natural exponentials

Base-*e* exponentials are also known as *natural exponentials*. For example:

$$e^{-3.000} \approx 2.71828^{-3.000} \approx 0.04979$$

Figure 2.87 is an approximate linear-coordinate graph of the function  $y = e^x$ . Figure 2.88 is the same graph in semilog coordinates. The domain encompasses the entire set of real numbers. The range is limited to the positive reals, that is, to real numbers y such that y > 0.

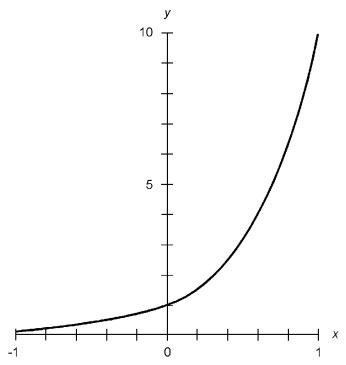


Figure 2.85 Approximate linear-coordinate graph of the common exponential function.

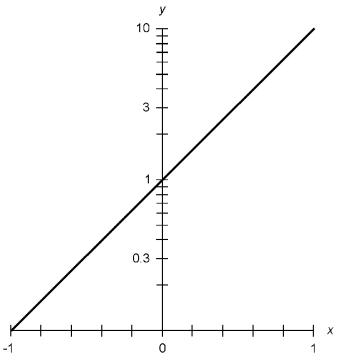
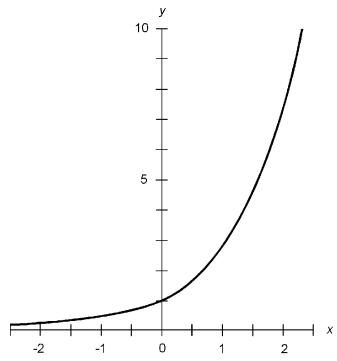


Figure 2.86 Approximate semilog graph of the common exponential function.



**Figure 2.87** Approximate linear-coordinate graph of the natural exponential function.

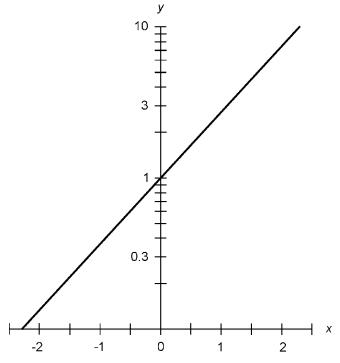


Figure 2.88 Approximate semilog graph of the natural exponential function.

#### Reciprocal of common exponential

Let x be a real number. The reciprocal of the common exponential of x is equal to the common exponential of the additive inverse of x:

$$1/(10^x) = 10^{-x}$$

## Reciprocal of natural exponential

Let x be a real number. The reciprocal of the natural exponential of x is equal to the natural exponential of the additive inverse of x:

$$1/(e^x) = e^{-x}$$

## **Product of common exponentials**

Let x and y be real numbers. The product of the common exponentials of x and y is equal to the common exponential of the sum of x and y:

$$(10^x)(10^y) = 10^{(x+y)}$$

## Product of natural exponentials

Let x and y be real numbers. The product of the natural exponentials of x and y is equal to the natural exponential of the sum of x and y:

$$(e^x)(e^y) = e^{(x+y)}$$

## Ratio of common exponentials

Let x and y be real numbers. The ratio (quotient) of the common exponentials of x and y is equal to the common exponential of the difference between x and y:

$$10^x/10^y = 10^{(x-y)}$$

## Ratio of natural exponentials

Let x and y be real numbers. The ratio (quotient) of the natural exponentials of x and y is equal to the natural exponential of the difference between x and y:

$$e^x/e^y = e^{(x-y)}$$

## **Exponential of common exponential**

Let x and y be real numbers. The yth power of the quantity  $10^x$  is equal to the common exponential of the product xy:

$$(10^x)^y = 10^{(xy)}$$

## **Exponential of natural exponential**

Let x and y be real numbers. The yth power of the quantity  $e^x$  is equal to the natural exponential of the product xy:

$$(e^x)^y = e^{(xy)}$$

# Product of common and natural exponentials

Let x be a real number. The product of the common and natural exponentials of x is equal to the exponential of x to the base 10e:

$$(10^x)(e^x) = (10e)^x \approx (27.1828)^x$$

Let x be a nonzero real number. The product of the common and natural exponentials of 1/x is equal to the exponential of 1/x to the base 10e:

$$(10^{1/x})(e^{1/x}) = (10e)^{1/x} \approx (27.1828)^{1/x}$$

## Ratio of common to natural exponential

Let x be a real number. The ratio (quotient) of the common exponential of x to the natural exponential of x is equal to the exponential of x to the base 10/e:

$$10^x/e^x = (10/e)^x \approx (3.6788)^x$$

Let x be a nonzero real number. The ratio (quotient) of the common exponential of 1/x to the natural exponential of 1/x is equal to the exponential of 1/x to the base 10/e:

$$(10^{1/x})/(e^{1/x}) = (10/e)^{1/x} \approx (3.6788)^{1/x}$$

#### Ratio of natural to common exponential

Let x be a real number. The ratio (quotient) of the natural exponential of x to the common exponential of x is equal to the exponential of x to the base e/10:

$$e^x/10^x = (e/10)^x \approx (0.271828)^x$$

Let x be a nonzero real number. The ratio (quotient) of the natural exponential of 1/x to the common exponential of 1/x is equal to the exponential of 1/x to the base e/10:

$$(e^{1/x})/(10^{1/x}) = (e/10)^{1/x} \approx (0.271828)^{1/x}$$

#### Common exponential of ratio

Let x and y be real numbers, with the restriction  $y \neq 0$ . The common exponential of the ratio (quotient) of x to y is equal to the exponential of 1/y to the base  $10^x$ :

$$10^{x/y} = (10^x)^{1/y}$$

## Natural exponential of ratio

Let x and y be real numbers, with the restriction  $y \neq 0$ . The natural exponential of the ratio (quotient) of x to y is equal to the exponential of 1/y to the base  $e^x$ :

$$e^{x/y} = (e^x)^{1/y}$$

# Natural exponential of imaginary number

Let jx be an imaginary number, where x is a non-negative real number expressed as an angle in radians, with the restriction that the angle be reduced to its simplest form, that is,  $0 \le x < 2\pi$ . (If  $x \ge 2\pi$ , a natural-number multiple of  $2\pi$  can be subtracted to obtain an equivalent value of x such that  $0 \le x < 2\pi$ . If x < 0, a natural-number multiple of  $2\pi$  can be added to obtain an equivalent value of x such that  $0 \le x < 2\pi$ .) The following equations hold:

$$e^{jx} = \cos x + j \sin x$$
$$e^{-jx} = \cos x - j \sin x$$

## Complex number in exponential form

Let c be a complex number a+jb, where a and b are real numbers. Let r represent the length of the complex vector in the complex-number plane, and x represent the angle of the vector in radians counterclockwise from the abscissa (the positive real-number axis). Then the following equations hold:

$$r = (a^2 + b^2)^{1/2}$$
$$x = \tan^{-1} (b/a)$$
$$c = r \cos x + j(r \sin x)$$

(If  $x \ge 2\pi$ , a natural-number multiple of  $2\pi$  can be subtracted to obtain an equivalent value of x such that  $0 \le x < 2\pi$ . If x < 0, a natural-number multiple of  $2\pi$  can be added to obtain an equivalent value of x such that  $0 \le x < 2\pi$ .) The value of x can be depicted as the natural exponential of an imaginary number:

$$c = re^{jx}$$

Chapter

3

# Applied Mathematics, Calculus, and Differential Equations

This chapter outlines principles and formulas in scientific notation, logic, sequences and series, differentiation, integration, differential equations, and probability.

#### **Scientific Notation**

The term *scientific notation* refers to various methods of expressing numbers and variables, including the use of subscripts, superscripts, and powers of 10.

## **Subscripts**

Subscripts modify the meanings of units, constants, and variables. A subscript is placed to the right of the main character (without spacing), is set in smaller type than the main character, and is set below the base line. Numeric subscripts are not italicized; alphabetic subscripts are sometimes italicized. Examples of subscripted quantities are:

```
Z_0 read "Z sub nought";
stands for characteristic impedance
R_{\mathrm{out}} read "R sub out";
stands for output resistance
y_n read "y sub n";
represents a variable
```

#### **Superscripts**

Superscripts represent exponents (the raising of a base quantity to a power). Superscripts are usually numerals, but they are sometimes alphabetic characters. Italicized, lowercase English letters from the second half of the alphabet (n through z) are generally used to represent variable exponents. A superscript is placed to the right of the main character (without spacing), is set in smaller type than the main character, and is set above the base line. Examples of superscripted quantities are:

 $2^3$  read "two cubed"; represents  $2 \times 2 \times 2$   $e^x$  read "e to the xth"; represents the exponential function of x  $y^{1/2}$  read "y to the one-half"; represents the square root of y

#### Power-of-10 notation

Extreme numerical values can be represented by an exponential scheme known as *power-of-10 notation*. A numeral in this form is written as follows:

$$m.n \times 10^z$$

where m (to the left of the radix point) is a number from the set  $\{1, 2, 3, 4, 5, 6, 7, 8, 9\}$ , n (to the right of the radix point) is a non-negative integer, and z (the power of 10) can be any integer. Here are some examples of numbers written in this form:

$$2.56 imes 10^{6}$$
  $8.0773 imes 10^{-18}$   $1.000 imes 10^{0}$ 

In some countries, power-of-10 notation requires that that m = 0. In this rarely-used form, the above numbers appear as:

$$0.256 imes 10^{7} \ 0.80773 imes 10^{-17} \ 0.1000 imes 10^{1}$$

## The "times sign"

The multiplication sign in a power-of-10 expression can be denoted in various ways. Instead of the common cross symbol  $(\times)$ , an asterisk (\*) can be used, so the above expressions become:

$$2.56 * 10^{6}$$
 $8.0773 * 10^{-18}$ 
 $1.000 * 10^{0}$ 

Another alternative is to use a small dot raised above the base line  $(\cdot)$ , so the expressions appear as:

$$2.56 \cdot 10^{6}$$
 $8.0773 \cdot 10^{-18}$ 
 $1.000 \cdot 10^{0}$ 

This small dot should not be confused with a radix point, as in the expression:

$$m.n \cdot 10^z$$

in which the dot between m and n is a radix point and lies along the base line, while the dot between n and  $10^z$  is a multiplication symbol and lies above the base line.

## Plain-text exponents

Sometimes it is necessary to express numbers in power-of-10 notation using plain text. This is the case, for example, when transmitting information within the body of an e-mail message (rather than as an attachment). Some electronic calculators and computers use this system. The uppercase letter E indicates that the quantity immediately following is an exponent. In this format, the above expressions are written as:

1.000E0

Sometimes the exponent is always written with two numerals

and always includes a plus sign or a minus sign, so the above expressions appear as:

$$2.56E + 06$$

$$8.0773E - 18$$

$$1.000E + 00$$

Another alternative is to use an asterisk to indicate multiplication, and the symbol \(^{\text{}}\) to indicate a superscript, so the expressions appear as:

$$2.56 * 10^{6}$$
 $8.0773 * 10^{-18}$ 
 $1.000 * 10^{0}$ 

In all of these examples, the numerical values represented are identical. Respectively, if written out in full, they are:

#### 0.00000000000000000080773

#### 1.000

#### Rules for use

In printed literature, it is common practice to use power-of-10 notation only when z (the power of 10) is fairly large or small. If  $-2 \le z \le 2$ , numbers are written out in full as a rule, and the power of 10 is not shown. If z = -3 or z = 3, numbers are sometimes written out in full, and are sometimes depicted in power-of-10 notation. If  $z \le -4$  or  $z \ge 4$ , values are expressed in power-of-10 notation as a rule. Calculators set to display quantities in power-of-10 notation usually do so for all numbers, even those for which the power of 10 is zero.

Addition and subtraction of numbers is best done by writing numbers out in full, if possible. Thus, for example:

$$(3.045 \times 10^{2}) + (6.853 \times 10^{3})$$
  
=  $304.5 + 6853 = 7157.5$   
=  $7.1575 \times 10^{3}$ 

When numbers are multiplied or divided in power-of-10 notation, the decimal numbers (to the left of the multiplication symbol) are multiplied or divided by each other. Then the powers of 10 are added (for multiplication) or subtracted (for division). Finally, the product or quotient is reduced to standard form. An example is:

$$(3.045 \times 10^{2})(6.853 \times 10^{3})$$
  
=  $20.867385 \times 10^{5} = 2.0867385 \times 10^{6}$ 

#### **Truncation**

The process of *truncation* deletes all the numerals to the right of a certain point in the decimal part of an expression. Some electronic calculators use this process to fit numbers within their displays. For example, the number 3.830175692803 can be shortened in steps as follows:

3.830175692803
3.83017569280
3.8301756928
3.830175692
3.8301756
3.8301756
3.830175
3.83017
3.8301
3.830
3.83
3.83
3.8

## Rounding

*Rounding* is a more accurate, and preferred, method of rendering numbers in shortened form. In this process, when a given digit (call it r) is deleted at the right-hand extreme of an expression, the digit q to its left (which becomes the new r after the old r is deleted) is not changed if  $0 \le r \le 4$ . If  $5 \le r \le 9$ , then q is increased by 1 ("rounded up"). Some electronic calcu-

lators use rounding rather than truncation. If rounding is used, the number 3.830175692803 can be shortened in steps as follows:

3.83017569280 3.83017569280 3.8301756928 3.830175693 3.83017569 3.8301757 3.830176 3.83018 3.8302 3.830 3.830

## Significant figures

When calculations are performed using power-of-10 notation, the number of significant figures in the result cannot be greater than the number of significant figures in the shortest expression in the calculation.

In the foregoing example showing addition, the sum,  $7.1575 \times 10^3$ , must be cut down to four significant figures because the addends have only four significant figures. If the resultant is truncated, it becomes  $7.157 \times 10^3$ . If rounded, it becomes  $7.158 \times 10^3$ .

In the foregoing example showing multiplication, the resultant,  $2.0867385 \times 10^6$ , must be cut down to four significant figures because the multiplicands have only four significant figures. If the resultant is truncated, it becomes  $2.086 \times 10^6$ . If rounded, it becomes  $2.087 \times 10^6$ .

"Downsizing" of resultants is best done at the termination of a calculation process, if that process involves more than one computation.

## **Boolean Algebra**

Boolean algebra is a simple system of mathematical logic using the numbers 0 and 1. These logic states are also called *low* and *high*, respectively. There are three fundamental operations: negation, multiplication, and addition. Boolean operations behave differently than their counterparts in conventional real-number and complex-number algebra.

## Negation

Let X be a logical quantity, also known as a *Boolean variable*. The negation of X is written as -X, X', or X with a line over it. In the following paragraphs, the dash (-) is used to represent Boolean negation. The following rules apply:

If 
$$X = 0$$
, then  $-X = 1$   
If  $X = 1$ , then  $-X = 0$ 

## Multiplication

Let X and Y be Boolean variables. The Boolean product can be written in any of these ways:

$$XY$$
 $X \times Y$ 
 $X \cdot Y$ 
 $X * Y$ 

In the following paragraphs, the  $\times$  symbol is used. The following rules apply:

If 
$$X = 0$$
 and  $Y = 0$ , then  $X \times Y = 0$   
If  $X = 0$  and  $Y = 1$ , then  $X \times Y = 0$   
If  $X = 1$  and  $Y = 0$ , then  $X \times Y = 0$   
If  $X = 1$  and  $Y = 1$ , then  $X \times Y = 1$ 

#### Addition

Let X and Y be Boolean variables. The Boolean sum is written X + Y. The following rules apply:

If 
$$X = 0$$
 and  $Y = 0$ , then  $X + Y = 0$   
If  $X = 0$  and  $Y = 1$ , then  $X + Y = 1$   
If  $X = 1$  and  $Y = 0$ , then  $X + Y = 1$   
If  $X = 1$  and  $Y = 1$ , then  $X + Y = 1$ 

#### **Even-multiple negation**

The negation of any logical quantity X, carried out an even number of times, is always equal to X. The following equations hold:

$$-(-X) = X$$
 $-(-(-(-(-X))) = X$ 
 $-(-(-(-(-(X))))) = X$ 
etc.

## **Odd-multiple negation**

The negation of any logical quantity X, carried out an odd number of times, is always equal to -X. The following equations hold:

$$-(-(-X)) = -X$$

$$-(-(-(-(-X)))) = -X$$

$$-(-(-(-(-(-X))))) = -X$$
etc.

## Additive identity

The sum of 0 and any logical quantity X is always equal to X. Therefore, 0 is known as the *additive identity element*. The following Boolean equations hold:

$$X + 0 = X$$

$$0 + X = X$$

#### Addition of 1

The sum of 1 and any logical quantity X is always equal to 1. The following Boolean equations hold:

$$X + 1 = 1$$

$$1 + X = 1$$

#### Addition of identical quantities

When any logical quantity X is added to itself, the result is equal to X. The following Boolean equation holds:

$$X + X = X$$

## **Addition of opposites**

The sum of any logical quantity X and its negative is always equal to 1. The following Boolean equations hold:

$$X + (-X) = 1$$

$$-X + X = 1$$

## Commutativity of addition

The order in which a sum is performed does not matter. For any two logical quantities X and Y, the following Boolean equation holds:

$$X + Y = Y + X$$

## Associativity of addition

The manner in which a sum is grouped does not matter. For any three logical quantities X, Y, and Z, the following Boolean equation holds:

$$(X + Y) + Z = X + (Y + Z)$$

## Negation of a sum

The negation of the sum of two quantities is equal to the product of the negations of the individual quantities. This is also known as *DeMorgan's rule for addition*. For any two logical quantities X and Y, the following Boolean equation holds:

$$-(X + Y) = (-X) \times (-Y)$$

#### **Multiplicative identity**

The product of 1 and any logical quantity X is always equal to X. Therefore, 1 is known as the *Boolean multiplicative identity element*. The following Boolean equations hold:

$$X \times 1 = X$$

$$1 \times X = X$$

## Multiplication by zero

The product of 0 and any logical quantity X is always equal to 0. The following Boolean equations hold:

$$X \times 0 = 0$$

$$0 \times X = 0$$

## Multiplication of identical quantities

When any logical quantity X is multiplied by itself, the result is equal to X. The following Boolean equation holds:

$$X \times X = X$$

## **Multiplication of opposites**

The product of any logical quantity X and its negative is always equal to 0. The following Boolean equations hold:

$$X \times (-X) = 0$$
$$-X \times X = 0$$

#### Commutativity of multiplication

The order in which a product is performed does not matter. For any two logical quantities X and Y, the following Boolean equation holds:

$$X \times Y = Y \times X$$

#### Associativity of multiplication

The manner in which a product is grouped does not matter. For any three logical quantities X, Y, and Z, the following Boolean equation holds:

$$(X \times Y) \times Z = X \times (Y \times Z)$$

## Negation of a product

The negation of the product of two quantities is equal to the sum of the negations of the individual quantities. This is also known as *DeMorgan's rule for multiplication*. For any two logical quantities X and Y, the following Boolean equation holds:

$$-(X \times Y) = (-X) + (-Y)$$

## Distributivity

Boolean multiplication distributes over Boolean addition. For any three logical quantities X, Y, and Z, the following equation holds:

$$X \times (Y + Z) = (X \times Y) + (X \times Z)$$

## Product added to a quantity

For any two logical quantities X and Y, the following Boolean equation holds:

$$X + (X \times Y) = X$$

## Quantity added to a product

For any two logical quantities X and Y, the following Boolean equation holds:

$$(X \times (-Y)) + Y = X + Y$$

## **Propositional Logic**

Propositional logic, also known as propositional calculus, sentential logic, or sentential calculus, is similar to Boolean algebra but involves more operations. Propositions or sentences are symbolized by letters from the middle of the alphabet, such as P, Q, R, and S. Logic values are T (true) and F (false). Standard operations and relations are negation, conjunction, disjunction, implication, and equivalence.

## **Negation**

Logical negation is also known as the *NOT operation*. Let P be a proposition. The negation of P is written as  $\neg P$  or  $\sim P$ . In the following paragraphs, the tilde  $(\sim)$  is used. See Table 3.1 for logic values.

## Conjunction

Logical conjunction is also known as the *AND operation*. Let P and Q be propositions. The conjunction of P and Q is written  $P \wedge Q$ . See Table 3.1 for logic values.

**TABLE 3.1 Propositional Logic Values** 

P	Q	~P	$\mathrm{P} \wedge \mathrm{Q}$	$\mathrm{P} \vee \mathrm{Q}$	$P \rightarrow Q$	$P \leftrightarrow Q$
$\overline{\mathbf{F}}$	F	Т	F	F	Т	T
$\mathbf{F}$	$\mathbf{T}$	${f T}$	$\mathbf{F}$	${f T}$	${f T}$	$\mathbf{F}$
$\mathbf{T}$	$\mathbf{F}$	$\mathbf{F}$	${f F}$	${f T}$	${f F}$	$\mathbf{F}$
T	$\mathbf{T}$	$\mathbf{F}$	${f T}$	${f T}$	${f T}$	${f T}$

#### Disjunction

Logical disjunction is also known as the *OR operation*. Let P and Q be propositions. The disjunction of P and Q is written  $P \lor Q$ . See Table 3.1 for logic values.

#### **Implication**

Logical implication is also known as *if-then*. Let P and Q be propositions. The statement "If P, then Q," also read as "P implies Q," is written  $P \rightarrow Q$ . (The arrow symbol is not to be confused with the identical symbol denoting the fact that the value of a sequence or series approaches a constant.) See Table 3.1 for logic values.

#### **Equivalence**

Logical equivalence is also know as *if-and-only-if* or *iff*. Let P and Q be propositions. The statement "P if and only if Q" is written  $P \leftrightarrow Q$ . See Table 3.1 for logic values.

#### **Even-multiple negation**

The negation of any proposition P, carried out an even number of times, is logically equivalent to the original proposition P. The following statements are valid:

$$\sim (\sim P) \leftrightarrow P$$

$$\sim (\sim (\sim (\sim P))) \leftrightarrow P$$

$$\sim (\sim (\sim (\sim (\sim P))))) \leftrightarrow P$$
etc.

## **Odd-multiple negation**

The negation of any proposition P, carried out an odd number of times, is logically equivalent to ~P. The following statements are valid:

$$\sim (\sim (\sim P)) \leftrightarrow \sim P$$

$$\sim (\sim (\sim (\sim (\sim P)))) \leftrightarrow \sim P$$

$$\sim (\sim (\sim (\sim (\sim (\sim P)))))) \leftrightarrow \sim P$$

## Idempotence of disjunction

The disjunction of any proposition P and itself is logically equivalent to P. The following statement is valid:

$$P \lor P \leftrightarrow P$$

#### **Excluded middle**

The disjunction of any proposition P and its negative is a logically valid statement. That is:

$$P \lor \sim P$$

#### Commutativity of disjunction

The order in which a disjunction is stated does not matter. For any two propositions P and Q, the following statement is valid:

$$P \lor Q \leftrightarrow Q \lor P$$

#### Associativity of disjunction

The manner in which a disjunction is grouped does not matter. For any three propositions P, Q, and R, the following statement is valid:

$$(P \bigvee Q) \bigvee R \leftrightarrow P \bigvee (Q \bigvee R)$$

## DeMorgan's law for disjunction

The negation of the disjunction of two propositions is equal to the conjunction of the negations of the propositions. For any two propositions P and Q, the following statement is valid:

$${\sim}(P\bigvee Q) \leftrightarrow ({\sim}P) \land ({\sim}Q)$$

## Idempotence of conjunction

The conjunction of any proposition P and itself is logically equivalent to P. The following statement is valid:

$$P \wedge P \leftrightarrow P$$

#### Commutativity of conjunction

The order in which a conjunction is stated does not matter. For any two propositions P and Q, the following statement is valid:

$$P \land Q \leftrightarrow Q \land P$$

## Associativity of conjunction

The manner in which a conjunction is grouped does not matter. For any three propositions P, Q, and R, the following statement is valid:

$$(P \land Q) \land R \leftrightarrow P \land (Q \land R)$$

#### DeMorgan's law for conjunction

The negation of the conjunction of two propositions is equal to the disjunction of the negations of the propositions. For any two propositions P and Q, the following statement is valid:

$$\sim$$
(P  $\land$  Q)  $\leftrightarrow$  ( $\sim$ P)  $\lor$  ( $\sim$ Q)

## Modus ponens

For any two propositions P and Q, if P is true and P implies Q, then Q is true. The following logical statement is valid:

$$(P \mathrel{\wedge} (P \mathrel{\rightarrow} Q)) \mathrel{\rightarrow} Q$$

#### **Modus tollens**

For any two propositions P and Q, if Q is false and P implies Q, then P is false. The following logical statement is valid:

$$({\sim}Q \mathrel{\wedge} (P \to Q)) \to {\sim}P$$

## **Proof by cases**

For any two propositions P and Q, if P implies Q and the negation of P implies Q, then Q is true. The following logical statement is valid:

$$((P \to Q) \ \land \ (\sim\!\!P \to Q)) \to Q$$

#### Elimination of cases

For any two propositions P and Q, the conjunction of  $\sim$ P with the disjunction of P and Q implies Q. The following logical statement is valid:

$$(\sim P \land (P \lor Q)) \rightarrow Q$$

#### Contradiction

For any proposition P, if P and  $\sim$ P are simultaneously true, then anything follows. The following statement is valid:

$$(P \land \sim P) \rightarrow Q$$

#### Contraposition

For any two propositions P and Q, if P implies Q, then  $\sim$ Q implies  $\sim$ P. Also, if  $\sim$ Q implies  $\sim$ P, then P implies Q. The following statement is valid:

$$(P \to Q) \leftrightarrow (\sim\! Q \to \sim\! P)$$

## Transitivity of implication

For any three propositions P, Q, and R, if P implies Q and Q implies R, then P implies R. The following statement is valid:

$$((P \to Q) \ \land \ (Q \to R)) \to (P \to R)$$

## Transitivity of equivalence

For any three propositions P, Q, and R, if P is logically equivalent to Q and Q is logically equivalent to R, then P is logically equivalent to R. The following statement is valid:

$$((P \leftrightarrow Q) \ \land \ (Q \leftrightarrow R)) \rightarrow (P \leftrightarrow R)$$

## Sequences and Series

This section contains definitions and formulas for sequences and series commonly encountered in engineering and science.

#### Infinite sequence

An *infinite sequence* A is a function f whose domain is the set N of positive integers. The following formula applies:

$$A = a_1, a_2, a_3, ..., a_n, ... = f(1), f(2), f(3), ...$$

Occasionally the set of non-negative integers is specified for N:

$$A = a_0, a_1, a_2, ..., a_n, ... = f(0), f(1), f(2), ...$$

## Positive infinite sequence

A *positive infinite sequence* is an infinite sequence, all of whose terms are real numbers greater than zero.

#### Negative infinite sequence

A *negative infinite sequence* is an infinite sequence, all of whose terms are real numbers less than zero.

#### Alternating infinite sequence

An alternating infinite sequence is an infinite sequence of positive and negative terms such that, if  $a_n$  and  $a_{n+1}$  are successive terms, the following statements hold:

If 
$$a_n < 0$$
, then  $a_{n+1} > 0$ 

If 
$$a_n > 0$$
, then  $a_{n+1} < 0$ 

## **Bounded infinite sequence**

A bounded infinite sequence is a sequence such that, for every  $n \in \mathbb{N}$ , the defining function f has the following property:

$$p \le f(n) \le q$$

for some  $p \in \mathbb{N}$  and some  $q \in \mathbb{N}$ .

## Nondecreasing infinite sequence

A nondecreasing infinite sequence is a sequence such that, for every  $n \in \mathbb{N}$ , the defining function f has the following property:

$$f(n+1) \ge f(n)$$

## Nonincreasing infinite sequence

A *nonincreasing infinite sequence* is a sequence such that, for every  $n \in \mathbb{N}$ , the defining function f has the following property:

$$f(n+1) \le f(n)$$

#### Convergent infinite sequence

A convergent infinite sequence is a sequence in which the value of the defining function f approaches a specific real number s as n increases without bound:

$$f(n) \to s \text{ as } n \to \infty$$

(The arrow symbol is not to be confused with the identical symbol denoting the fact that one logical proposition implies another.) Example of convergent infinite sequences are:

$$A = f(n) = 1/(2^n) = \frac{1}{2}, \frac{1}{4}, \frac{1}{8}, \frac{1}{16}, \frac{1}{32}, \dots$$

$$B = g(n) = 1/(-2^n) = -\frac{1}{2}, \frac{1}{4}, -\frac{1}{8}, \frac{1}{16}, -\frac{1}{32}, \dots$$

The values of both of these infinite sequences converge toward zero.

## Uniqueness of limit

Suppose A = f(n) is a convergent sequence such that the following statements are both valid:

$$f(n) \to s_1 \text{ as } n \to \infty$$
  
 $f(n) \to s_2 \text{ as } n \to \infty$ 

Then  $s_1 = s_2$ . In other words, an infinite sequence can never converge to more than one value.

## Divergent infinite sequence

A divergent infinite sequence is a sequence in which the value of the defining function f increases and/or decreases without bound as n increases without bound:

$$f(n) \to +\infty \text{ as } n \to \infty$$
  
and/or  
 $f(n) \to -\infty \text{ as } n \to \infty$ 

(The arrow symbol is not to be confused with the identical symbol denoting the fact that one logical proposition implies another.) Examples of a divergent infinite sequence are:

$$f(n) = 2^n = 2, 4, 8, 16, 32, ...$$
  
 $f(n) = (-2)^n = -2, 4, -8, 16, -32, ...$ 

#### Term-by-term reciprocal

Let A be an infinite sequence, none of whose terms are equal to zero. Let B be the infinite sequence whose terms are reciprocals of the corresponding terms of A:

$$A = a_1, a_2, a_3, ...$$
  
 $B = 1/a_1, 1/a_2, 1/a_3, ...$ 

Then if A diverges, B converges toward zero.

## **Boundedness and convergence**

Let A be an infinite sequence  $a_1, a_2, a_3, \ldots$ . The following statements are always true: if A is bounded and nondecreasing, then A is convergent; if A is bounded and nonincreasing, then A is convergent.

## Alteration of initial terms in sequence

Let A and B be infinite sequences that are identical except for the first k terms; the first k terms have different values  $a_n$  and  $b_n$ , as follows:

$$A = a_1, a_2, a_3, ..., a_k, a_{k+1}, a_{k+2}, a_{k+3},...$$
  
 $B = b_1, b_2, b_3, ..., b_k, a_{k+1}, a_{k+2}, a_{k+3},...$ 

Then the following statements are always true: if A is convergent, then B is convergent; and if A is divergent, then B is divergent.

#### Infinite series

An *infinite series* consists of the elements of an infinite sequence arranged in a specific order, separated by addition symbols:

$$a_1 + a_2 + a_3 + \dots + a_n + \dots$$
 or 
$$a_0 + a_1 + a_2 + \dots + a_n + \dots$$

#### Positive infinite series

A *positive infinite series* is the sum of an infinite sequence, all of whose terms are real numbers greater than zero.

## **Negative infinite series**

A *negative infinite series* is an the sum of an infinite sequence, all of whose terms are real numbers less than zero.

## Alternating infinite series

An *alternating infinite series* is the sum of an infinite sequence of positive and negative terms such that, if  $a_n$  and  $a_{n+1}$  are successive terms, the following statements hold:

If 
$$a_n < 0$$
, then  $a_{n+1} > 0$   
If  $a_n > 0$ , then  $a_{n+1} < 0$ 

#### Partial sum

The partial sum  $S_n$  of an infinite series is the sum of its first n terms:

$$S_n = a_1 + a_2 + a_3 + \dots + a_n$$

## Convergent infinite series

A convergent infinite series is an infinite series whose partial sum  $S_n$  approaches a specific finite number S as n increases without bound:

$$S_n \to S \text{ as } n \to \infty$$

$$\therefore$$

$$S = a_1 + a_2 + a_3 + \dots$$

An example of a convergent infinite series is:

$$C = \frac{1}{2} + \frac{1}{4} + \frac{1}{8} + \dots = 1$$

#### Uniqueness of sum

Suppose S is a convergent infinite series such that the following statements are both valid for the partial sums:

$$S_n \to T_1 \text{ as } n \to \infty$$

$$S_n \to T_2 \text{ as } n \to \infty$$

Then  $T_1 = T_2$ . In other words, the partial sum of an infinite series can never converge to more than one value.

## **Divergent infinite series**

A divergent infinite series is an infinite series that is not convergent; its partial sum  $S_n$  does not approach any specific finite number as n increases without bound. An example of a divergent infinite series is:

$$D = 1 + 2 + 3 + 4 + \dots$$

## Conditionally convergent infinite series

A conditionally convergent infinite series is an infinite series that is convergent for certain values of a parameter x, but is divergent for other values of x. An example of a conditionally convergent infinite series is:

$$C_{cc} = 1 - x + x^2 - x^3 + x^4 - x^5 + \dots$$

This infinite series converges to 1/(1 + x) if -1 < x < 1, but diverges if  $x \le -1$  or  $x \ge 1$ .

## Absolutely convergent infinite series

An absolutely convergent infinite series is an infinite series such that the sum of the absolute values of all its terms is convergent. Let

$$S = a_1 + a_2 + a_3 + \dots$$

be an infinite series. Then S is absolutely convergent if and only if the following series converges:

$$S_{\text{abs}} = |a_1| + |a_2| + |a_3| + \dots$$

#### Alteration of initial terms in series

Let S and T be infinite series that are identical except for the first k terms; the first k terms have different values  $a_n$  and  $b_n$ , as follows:

$$S = a_1 + a_2 + a_3 + \dots + a_k + a_{k+1} + a_{k+2} + a_{k+3}, \dots$$
 
$$T = b_1 + b_2 + b_3 + \dots + b_k + a_{k+1} + a_{k+2} + a_{k+3}, \dots$$

Then the following statements are always true: if S is convergent, then T is convergent; and if S is divergent, then T is divergent.

# Terms in convergent infinite series

If S is a convergent infinite series, then the corresponding sequence A converges toward zero. Let S, a partial sum  $S_n$ , and A be denoted as follows:

$$S = a_1 + a_2 + a_3 + ...$$
  $S_n = a_1 + a_2 + a_3 + ... + a_n$   $A = a_1, a_2, a_3, ...$ 

If  $S_n \to S$  as  $n \to \infty$ , then  $a_n \to 0$  as  $n \to \infty$ , where S is a specific, unique real number.

## Terms in divergent infinite series

Let S be an infinite series. Suppose the corresponding sequence A does not converge toward zero. Then S is divergent. Let S, a partial sum  $S_n$ , and A be denoted as follows:

$$S = a_1 + a_2 + a_3 + ...$$
  $S_n = a_1 + a_2 + a_3 + ... + a_n$   $A = a_1, a_2, a_3, ...$ 

If it is not the case that  $a_n \to 0$  as  $n \to \infty$ , then there exists no real number such that  $S_n \to S$  as  $n \to \infty$ .

### Multiple of convergent infinite series

Let S be a convergent infinite series, and let k be a nonzero real number. If each term of S is muliplied by k, the resulting series kS converges. Let S, a partial sum  $S_n$ , kS, and a partial sum  $kS_n$  be denoted as follows:

$$S = a_1 + a_2 + a_3 + ...$$
  $S_n = a_1 + a_2 + a_3 + ... + a_n$   $kS = ka_1 + ka_2 + ka_3 + ...$   $kS_n = ka_1 + ka_2 + ka_3 + ... + ka_n$ 

If  $S_n \to S$  as  $n \to \infty$ , then  $kS_n \to kS$  as  $n \to \infty$ .

#### **Factorial**

For a given positive integer n, the number n factorial (written n!) is the product of all the positive integers up to, and including, n:

$$n! = 1 \times 2 \times 3 \times 4 \times ... \times n$$

Factorials of n become large rapidly as n increases. Factorials of the first several positive integers are:

$$1! = 1$$
 $2! = 2$ 
 $3! = 6$ 
 $4! = 24$ 
 $5! = 120$ 
 $6! = 720$ 
 $7! = 5,040$ 
 $8! = 40,320$ 
 $9! = 362,880$ 
 $10! = 3,628,800$ 
 $11! = 39,916,800$ 
 $12! = 479,001,600$ 

#### **Arithmetic series**

An arithmetic series is a series A such that:

$$f(a_{n+1}) = a_n + d$$
$$\therefore$$

$$A = a_1 + (a_1 + d) + (a_1 + 2d) + (a_1 + 3d) + \dots$$

where d is a constant called the *difference*. For example, if  $a_1 = 5$  and d = 2, then:

$$A = 5 + 7 + 9 + 11 + 13 \dots$$

#### Geometric series

A geometric series is a series G such that:

$$f(a_{n+1}) = a_n/r$$
  $\therefore$   $G = a_1 + (a_1/r) + (a_1/r^2) + (a_1/r^3) + \dots$ 

where r is a constant called the ratio. For example, if  $a_1 = 3$  and r = 2, then:

$$G = 3 + \frac{3}{2} + \frac{3}{4} + \frac{3}{8} + \frac{3}{16} + \dots$$

#### Harmonic series

A *harmonic series* is a series  $H = a_1 + a_2 + a_3 + ... + a_n + ...$  such that the series consisting of the reciprocal of each term is an arithmetic series A:

$$1/f(a_{n+1}) = 1/(a_n + d)$$

*:*.

$$H = 1/b_1 + 1/b_2 + 1/b_3 + \dots + 1/b_n + \dots$$

Where *d* is a constant. For example, if  $a_1 = 1$  and d = 3, then:

$$H = 1, \frac{1}{4}, \frac{1}{7}, \frac{1}{10}, \frac{1}{13}, \dots$$

#### **Power series**

A *power series* is a series P such that the following equation holds for coefficients  $a_i$  (where i is a non-negative integer subscript) and a variable x:

$$P = a_0 + a_1 x + a_2 x^2 + a_3 x^3 + \dots + a_n x^n + \dots$$

where  $a_1$ ,  $a_2$ ,  $a_3$ , ... +  $a_n$ , ... is a sequence. For example, if the sequence of coefficients is 2, 4, 6, 8, ... then:

$$P = 2 + 4x + 6x^2 + 8x^3 + \dots$$

## **Arithmetic-geometric series**

An *arithmetic-geometric series* is a series C such that, for constants a and b and a variable x:

$$C = a + (a + b)x + (a + 2b)x^{2} + (a + 3b)x^{3} + \dots$$
$$+ (a + (n - 1)b)x^{(n-1)}$$

### **Taylor series**

A *Taylor series*, also known as a *Taylor expansion*, is a series T such that the following equation holds for some function f, its successive derivatives f', f'', f''', ..., some constant a, and some variable x:

$$T = f(a) + ((x - a)(f'(a)) + ((x - a)^{2}(f''(a))/2 + ((x - a)^{3}(f'''(a))/3! + ((x - a)^{3}(f''''(a))/3! + ((x - a)^{3}(f''''(a))/3! + ((x - a)^{3}(f''''(a))/3! + ((x - a)^{3}(f''$$

#### Maclaurin series

A *Maclaurin series* M is a Taylor series with a = 0. The following holds for some function f, its successive derivatives f', f'', f''', ..., and some variable x:

$$M = f(0)$$
+
 $(x(f'(0))$ 
+
 $(x^2(f''(0))/2$ 
+
 $(x^3(f'''(0))/3!$ 
+

#### **Binomial series**

Let x be a variable, let a be a real number, and let n be a positive integer. Then the value of  $(x + a)^n$  can be found by summing a finite series known as the *Binomial series*:

$$(x + a)^{n} = a^{n}$$

$$+ a^{n-1}x$$

$$+ (n(n-1)/2!)a^{n-2}x^{2}$$

$$+ (n(n-1)(n-2)/3!)a^{n-3}x^{3}$$

$$+ (n(n-1)(n-2)(n-3)/4!)a^{n-4}x^{4}$$

$$+ \dots$$

$$+ x^{n}$$

#### **General Fourier series**

A *Fourier series* represents a periodic function F having period 2L, such that the following equation holds for some variable x, some sequence  $a_1, a_2, a_3, \ldots + a_n, \ldots$ , and some sequence  $b_1, b_2, b_3, \ldots + b_n, \ldots$ :

$$F = \\ a_0/2 + a_1 \cos (\pi x/L) + b_1 \sin (\pi x/L) \\ + \\ a_2 \cos (2\pi x/L) + b_2 \sin (2\pi x/L) \\ + \\ + \\$$

$$a_3 \cos (3\pi x/L) + b_3 \sin (3\pi x/L) + \dots$$
 + 
$$a_n \cos (n\pi x/L) + b_n \sin (n\pi x/L)$$
 +

### Fourier series for square wave

Figure 3.1 is a graph of a *square wave* with peak values of  $\pi/4$  and  $-\pi/4$ , and with period  $2\pi$ . This function can be represented by the following infinite series:

$$f(x) = \sin x + (\sin 3x)/3 + (\sin 5x)/5 + (\sin 7x)/7 + (\sin 9x)/9 + \dots$$

## Fourier series for ramp wave

Figure 3.2 is a graph of a *ramp wave* with peak values of  $\pi/2$  and  $-\pi/2$ , and with period  $2\pi$ . This function can be represented by the following infinite series:

$$f(x) = \sin x - (\sin 2x)/2 + (\sin 3x)/3$$
$$-(\sin 4x)/4 + (\sin 5x)/5 - \dots$$

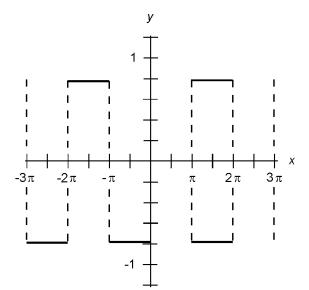


Figure 3.1 Square wave.

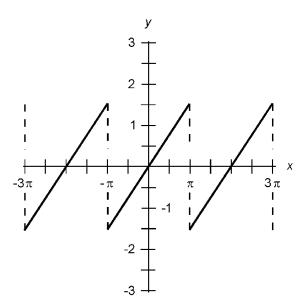


Figure 3.2 Ramp wave.

### Fourier series for triangular wave

Figure 3.3 is a graph of a *triangular wave* with peak values of  $\pi^2/8$  and  $-\pi^2/8$ , and with period  $2\pi$ . This function can be represented by the following infinite series:

$$f(x) = \cos x + (\cos 3x)/3^2 + (\cos 5x)/5^2 + (\cos 7x)/7^2 + (\cos 9x)/9^2 + \dots$$

# Fourier series for half-rectified sine wave

Figure 3.4 is a graph of a half-rectified sine wave with peak values of  $\pi/2$  and 0, and with period  $2\pi$ . This function can be represented by the following infinite series:

$$f(x) = \frac{1}{2} + (\pi/4) \sin x - (\cos 2x)/3 - (\cos 4x)/(3 \times 5)$$
$$- (\cos 6x)/(5 \times 7) - (\cos 8x)/(7 \times 9) - \dots$$

# Fourier series for full-rectified sine wave

Figure 3.5 is a graph of a *full-rectified sine wave* with peak values of  $\pi/4$  and 0, and with period  $\pi$ . This function can be represented by the following infinite series:

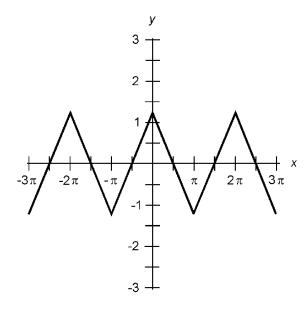
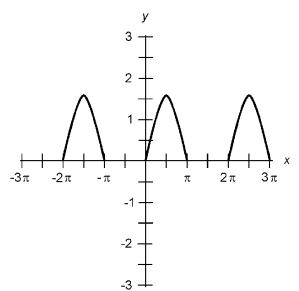


Figure 3.3 Triangular wave.



**Figure 3.4** Half-rectified sine wave.

$$f(x) = \frac{1}{2} - (\cos 2x)/3 - (\cos 4x)/(3 \times 5)$$
$$- (\cos 6x)/(5 \times 7) - (\cos 8x)/(7 \times 9) - \dots$$

## **Scalar Differentiation**

Let f be a real-number function, let  $x_0$  be an element of the domain of f, and let  $y_0$  be an element of the range of f such that  $y_0 = f(x_0)$ . Suppose that f is continuous in the vicinity of  $(x_0, y_0)$ 

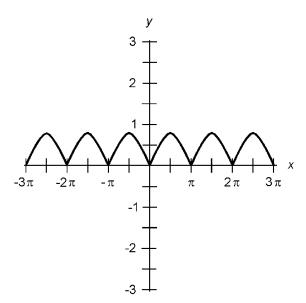


Figure 3.5 Full-rectified sine wave.

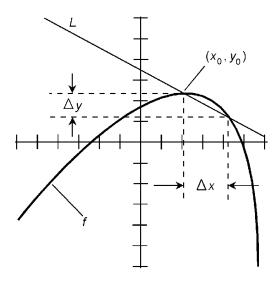
as shown in Fig. 3.6. Let  $\Delta x$  represent a small change in x, and let  $\Delta y$  represent the change in y = f(x) that occurs as a result of  $\Delta x$ . Then the *derivative* of f at  $(x_0, y_0)$  is defined as:

$$f'(x_0) = \operatorname{Lim}_{\Delta x \to 0} (\Delta y / \Delta x)$$

If *f* is differentiable at all points in its domain, then the *derivative* of *f* is defined and can be denoted in several ways:

$$f'(x) = d/dx (f) = df/dx = dy/dx$$

In Fig. 3.6, the slope of line *L* approaches  $f'(x_0)$  as  $\Delta x \to 0$ .



**Figure 3.6** Derivative represented by the slope of a curve at a point.

For this reason, the derivative  $f'(x_0)$  is graphically described as the slope of a line tangent to the curve of f at the point  $(x_0, y_0)$ .

### Second derivative

The *second derivative* of a function f is the derivative of its derivative. This can be denoted in various ways:

$$f''(x) = d^2/dx^2 (f) = d^2f/dx^2 = d^2y/dx^2$$

## **Higher-order derivatives**

The *nth derivative* of a function f is the derivative taken in succession n times, where n is a positive integer. This can be denoted as follows:

$$f^{(n)}(x) = d^n/dx^n (f) = d^nf/dx^n = d^ny/dx^n$$

#### **Derivative of constant**

The derivative of a constant is always equal to zero. Let f be a function of x such that f(x) = c, where c is a real number. Then:

$$d(c)/dx = 0$$

### Derivative of sum of two functions

Let f and g be two different functions, and let f + g = f(x) + g(x) for all x in the domains of both f and g. Then:

$$d(f+g)/dx = df/dx + dg/dx$$

# Derivative of difference of two functions

Let f and g be two different functions, and let f - g = f(x) - g(x) for all x in the domains of both f and g. Then:

$$d(f-g)/dx = df/dx - dg/dx$$

# Derivative of function multiplied by a constant

Let f be a function, let x be an element of the domain of f, and let c be a constant. Then:

$$d(cf)/dx = c(df/dx)$$

### **Derivative of product of two functions**

Let f and g be two different functions. Define the product of f and g as follows:

$$f \times g = f(x) \times g(x)$$

for all x in the domains of both f and g. Then:

$$d(f \times g)/dx = f \times (dg/dx) + g \times (df/dx)$$

## **Derivative of product of three functions**

Let f, g, and h be three different functions. Define the product of f, g, and h as follows:

$$f \times g \times h = f(x) \times g(x) \times h(x)$$

for all x in the domains of f, g, and h. Then:

$$d(f \times g \times h)/dx = f \times g \times (dh/dx)$$
  
+  $f \times h \times (dg/dx) + g \times h \times (df/dx)$ 

# Derivative of quotient of two functions

Let f and g be two different functions, and define f/g = f(x)/g(x) for all x in the domains of both f and g. Then:

$$d(f/g)/dx = (g \times (df/dx) - f \times (dg/dx))/g^2$$

where  $g^2 = g(x) \times g(x)$ , not to be confused with  $d^2g/dg^2$ .

# Reciprocal derivatives

Let f be a function, and let x and y be variables such that y = f(x). The following formulas hold:

$$dy/dx = 1/(dx/dy)$$

$$dx/dy = 1/(dy/dx)$$

### Derivative of function raised to a power

Let f be a function, let x be an element of the domain of f, and let n be a positive integer. Then:

$$d(f^n)/dx = n(f^{n-1}) \times df/dx$$

where  $f^n$  denotes f multiplied by itself n times, not to be confused with the nth derivative.

#### Chain rule

Let f and g be two different functions of a variable x. The derivative of the composite function f(g(x)) is given by the following formula:

$$(f(g(x)))' = f'(g(x)) \times g'(x)$$

# Partial derivative of two-variable function

Let f be a real-number function of two variables x and y. Let  $(x_0,y_0)$  be an element of the domain of f. Suppose that f is continuous in the vicinity of  $(x_0,y_0)$ . Let  $\Delta x$  represent a small change in x. The partial derivative of f with respect to x at the point  $(x_0,y_0)$  is obtained by treating y as a constant:

$$\partial f/\partial x = \operatorname{Lim}_{\Delta x \to 0} (f(x_0 + \Delta x, y_0) - f(x_0, y_0))/\Delta x$$

Let  $\Delta y$  represent a small change in y. The *partial derivative of* f with respect to y at the point  $(x_0, y_0)$  is obtained by treating x as a constant:

$$\partial f/\partial y = \operatorname{Lim}_{\Delta y \to 0} (f(x_0, y_0 + \Delta y) - f(x_0, y_0))/\Delta y$$

# Partial derivative of multivariable function

Let f be a real-number function of n variables  $x_1, x_2, ..., x_n$ . Let  $(x_{10}, x_{20}, ..., x_{n0})$  be an element of the domain of f. Suppose that f is continuous in the vicinity of  $(x_{10}, x_{20}, ..., x_{n0})$ . Let  $\Delta x_i$  represent a small change in  $x_i$ , where  $x_i$  is one of the variables of the domain of f. The partial derivative of f with respect to  $x_i$  at the point  $(x_{10}, x_{20}, ..., x_{n0})$  is defined as the following limit as  $\Delta x_i$  approaches zero:

$$\partial f/\partial x_i = \text{Lim} \left( f(x_{10}, x_{20}, ..., x_{i0} + \Delta x_i, ..., x_{n0}) - f(x_{10}, x_{20}, ..., x_{n0}) \right) / \Delta x_i$$

That is, all the variables except  $x_i$  are treated as constants.

## Tangent to curve at point $(x_0, y_0)$

Let f be a function such that y = f(x). Let  $(x_0, y_0)$  be a point on the graph of f, and suppose f is continuous at  $(x_0, y_0)$ . Let L be a line tangent to the graph of f, and suppose L passes through  $(x_0, y_0)$  as shown in Fig. 3.7. Suppose the derivative of f at  $(x_0, y_0)$  is equal to some real number m. Then the equation of line L is given by the following:

$$y - y_0 = m(x - x_0)$$

If the derivative of f at  $(x_0, y_0)$  is zero, then the equation of the line L tangent to f at that point is given by:

$$y = y_0$$

The derivative of f at  $(x_0, y_0)$  is undefined when the equation of the line L tangent to f at that point is given by:

$$x = x_0$$

# Normal to curve at point $(x_0,y_0)$

Let f be a function such that y = f(x). Let  $(x_0, y_0)$  be a point on the graph of f, and suppose f is continuous at  $(x_0, y_0)$ . Let L be a line normal (perpendicular) to the graph of f, and suppose L

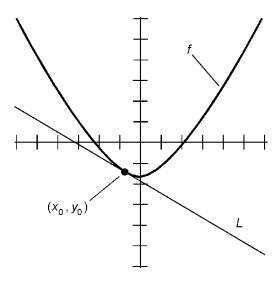


Figure 3.7 Line tangent to function at a point.

passes through  $(x_0,y_0)$  as shown in Fig. 3.8. Suppose the derivative of f at  $(x_0,y_0)$  is equal to some nonzero real number m. Then the equation of line L is given by the following:

$$y - y_0 = (-x + x_0)/m$$

If the derivative of f at  $(x_0, y_0)$  is zero, then the equation of the line L normal to f at that point is given by:

$$x = x_0$$

The derivative of f at  $(x_0, y_0)$  is undefined when the equation of the line L normal to f at that point is given by:

$$y = y_0$$

### Angle of intersection between curves

Let f and g be functions. Let  $(x_0,y_0)$  be a point at which the graphs of f and g intersect, and suppose f and g are both continuous at  $(x_0,y_0)$ , as shown in Fig. 3.9. Suppose the derivative of f at  $(x_0,y_0)$  is equal to some nonzero real number m, and the derivative of g at  $(x_0,y_0)$  is equal to some nonzero real number n. Then the acute angle  $\theta$  at which the graphs intersect is given by the following:

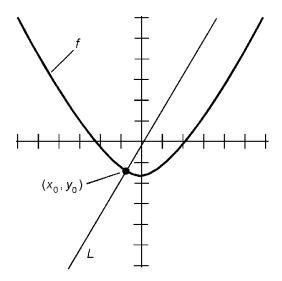
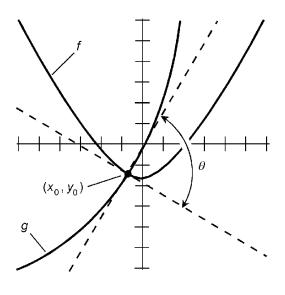


Figure 3.8 Line normal to function at a point.



**Figure 3.9** Angle of intersection between two curves at a point.

$$\theta = \tan^{-1} ((m - n)/(mn + 1))$$

if m > n, and

$$\theta = 180^{\circ} - \tan^{-1} ((m - n)/(mn + 1))$$

if m < n, for angle measures in degrees. If m = n, then  $\theta = 180^{\circ}$ , and the two curves are tangent to each other at the point  $(x_0, y_0)$ . For angle measures in radians, substitute  $\pi$  for  $180^{\circ}$ .

#### Local maximum

Let f be a function such that y = f(x). Let  $(x_0, y_0)$  be a point on the graph of f, and suppose f is twice differentiable at  $(x_0, y_0)$ . Suppose the following are both true:

$$f'(x_0) = 0$$

$$f''(x_0) < 0$$

Then  $(x_0, y_0)$  is a *local maximum* in the graph of f. An example is shown in Fig. 3.10.

#### Local minimum

Let f be a function such that y = f(x). Let  $(x_0, y_0)$  be a point on the graph of f, and suppose f is twice differentiable at  $(x_0, y_0)$ . Suppose the following are both true:

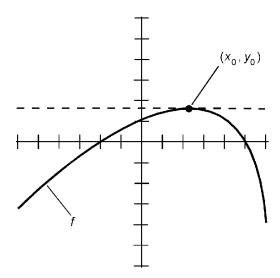


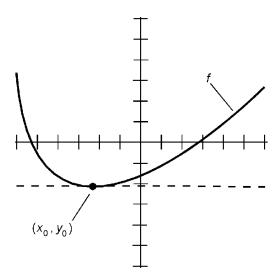
Figure 3.10 Local maximum value of a function.

$$f'(x_0) = 0$$
  
$$f''(x_0) > 0$$

Then  $(x_0, y_0)$  is a *local minimum* in the graph of f. An example is shown in Fig. 3.11.

## Inflection point

Let f be a function such that y = f(x). Let  $(x_0, y_0)$  be a point on the graph of f, and suppose f is twice differentiable at  $(x_0, y_0)$ . Suppose the following are both true:



**Figure 3.11** Local minimum value of a function.

$$f'(x_0) = 0$$

$$f''(x_0) = 0$$

Then  $(x_0,y_0)$  is an *inflection point* in the graph of f. Examples are shown in Fig. 3.12. At A, the curve is concave upward-to-downward:

$$f''(x) > 0 \text{ for } x < x_0$$

$$f''(x) < 0 \text{ for } x > x_0$$

At B, the curve is concave downward-to-upward:

$$f''(x) < 0 \text{ for } x < x_0$$
  
 $f''(x) > 0 \text{ for } x > x_0$ 

#### Derivative of sine wave

The derivative of a sine wave is a cosine wave. This is the equivalent of a 90-degree phase shift (Fig. 3.13). The amplitude of the resultant wave depends on the amplitude and frequency of the sine wave.

## Derivative of up-ramp wave

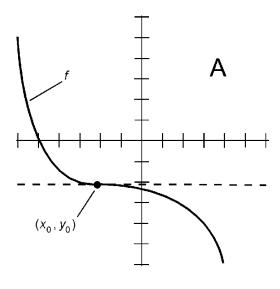
The derivative of an up-ramp wave is a positive constant (Fig. 3.14). The magnitude of the resultant depends on the amplitude and frequency of the up-ramp wave.

# Derivative of down-ramp wave

The derivative of a down-ramp wave is a negative constant (Fig. 3.15). The magnitude of the resultant depends on the amplitude and frequency of the down-ramp wave.

# Derivative of triangular wave

The derivative of a triangular wave is a square wave (Fig. 3.16). The amplitude of the resultant depends on the amplitude and frequency of the triangular wave.



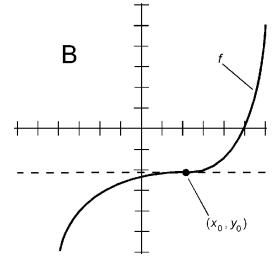


Figure 3.12 Inflection point in the graph of a function. At A, function decreasing in the region; at B, function increasing in the region.

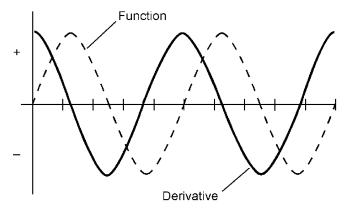


Figure 3.13 Derivative of a sine wave.

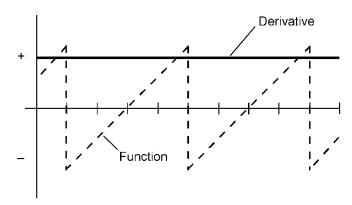


Figure 3.14 Derivative of an up-ramp wave.

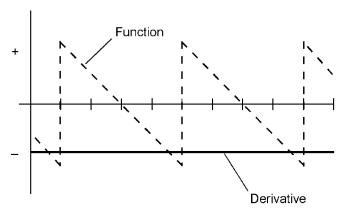


Figure 3.15 Derivative of a down-ramp wave.

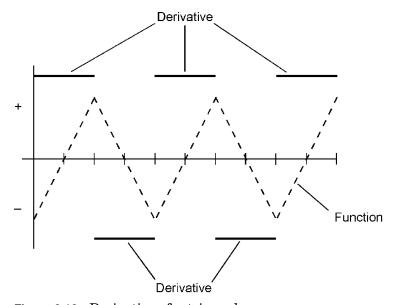


Figure 3.16 Derivative of a triangular wave.

### **Derivative of square wave**

The derivative of a square wave is zero (Fig. 3.17). This is true regardless of the amplitude or the frequency of the square wave.

#### **Derivatives of common functions**

Chapter 6 contains a table of derivatives of common mathematical functions.

## **Vector Differentiation**

Let  $\mathbf{i}$ ,  $\mathbf{j}$ , and  $\mathbf{k}$  represent unit vectors in Cartesian xyz-space, as follows:

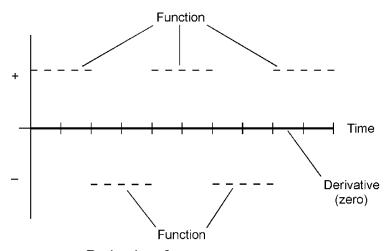
$$i = (1,0,0)$$
  
 $j = (0,1,0)$   
 $k = (0,0.1)$ 

A vector function **G** of a scalar variable v consists of the sum of three scalar functions  $G_1$ ,  $G_2$ , and  $G_3$ :

$$\mathbf{G}(v) = G_1(v)\mathbf{i} + G_2(v)\mathbf{j} + G_3(v)\mathbf{k}$$

The derivative of G(v) with respect to v is defined as:

$$d\mathbf{G}(v)/dv = \operatorname{Lim}_{\Delta v \to 0} (\mathbf{G}(v + \Delta v) - \mathbf{G}(v))/\Delta v$$
$$= (dG_1(v)/dv)\mathbf{i} + (dG_2(v)/dv)\mathbf{j} + (dG_3(v)/dv)\mathbf{k}$$



**Figure 3.17** Derivative of a square wave.

If G(x,y,z) is a vector function of three variables x, y, and z, the partial derivatives  $\partial G_1(x,y,z)/\partial x$ ,  $\partial G_2(x,y,z)/\partial y$ , and  $\partial G_3(x,y,z)/\partial z$  are determined for each variable by holding the other two variables constant.

# Derivative of dot product of two vector functions

Let  $\mathbf{F}(v)$  and  $\mathbf{G}(v)$  be vector functions of a scalar variable v. The derivative of the dot product  $\mathbf{F}(v) \cdot \mathbf{G}(v)$  with respect to v is given by the following formula:

$$d(\mathbf{F}(v) \cdot \mathbf{G}(v))/dv = \mathbf{F}(v) \cdot d\mathbf{G}(v)/dv + \mathbf{G}(v) \cdot d\mathbf{F}(v)/dv$$

# Derivative of cross product of two vector functions

Let  $\mathbf{F}(v)$  and  $\mathbf{G}(v)$  be vector functions of a scalar variable v. The derivative of the cross product  $\mathbf{F}(v) \times \mathbf{G}(v)$  with respect to v is given by the following formula:

$$d(\mathbf{F}(v) \times \mathbf{G}(v))/dv = \mathbf{F}(v) \times d\mathbf{G}(v)/dv + d\mathbf{F}(v)/dv \times \mathbf{G}(v)$$

# **Del** operator

The *del operator*, also called *nabla* and symbolized  $\nabla$ , is defined as follows:

$$\nabla = \mathbf{i}(\partial/\partial x) + \mathbf{j}(\partial/\partial y) + \mathbf{k}(\partial/\partial z)$$

# Distributivity of del involving scalar functions

Let F(x,y,z) and G(x,y,z) be scalar functions of three variables x, y, and z. Then the del operator distributes over addition of the functions. The following formula applies:

$$\nabla (F(x,y,z) + G(x,y,z)) = \nabla F(x,y,z) + \nabla G(x,y,z)$$

# Distributivity of del involving dot product

Let  $\mathbf{F}(v)$  and  $\mathbf{G}(v)$  be vector functions of a scalar variable v. Then the dot product of the del operator and the sum of the functions

is equal to the sum of the dot products of the del operator and the individual functions. The following formula applies:

$$\nabla \cdot (\mathbf{F}(v) + \mathbf{G}(v)) = \nabla \cdot \mathbf{F}(v) + \nabla \cdot \mathbf{G}(v)$$

# Distributivity of del involving cross product

Let  $\mathbf{F}(v)$  and  $\mathbf{G}(v)$  be vector functions of a scalar variable v. Then the cross product of the del operator and the sum of the functions is equal to the sum of the cross products of the del operator and the individual functions, taken in the same order. The following formula applies:

$$\nabla \times (\mathbf{F}(v) + \mathbf{G}(v)) = \nabla \times \mathbf{F}(v) + \nabla \times \mathbf{G}(v)$$

### Del of the dot product

Let  $\mathbf{F}(v)$  and  $\mathbf{G}(v)$  be vector functions of a scalar variable v. The following formula holds:

$$\nabla (\mathbf{F}(v) \cdot \mathbf{G}(v))$$

$$= (\mathbf{G}(v) \cdot \nabla)\mathbf{F}(v) + (\mathbf{F}(v) \cdot \nabla)\mathbf{G}(v)$$

$$+ \mathbf{G}(v) \times (\nabla \times \mathbf{F}(v)) + \mathbf{F}(v) \times (\nabla \times \mathbf{G}(v))$$

## Del dot the cross product

Let  $\mathbf{F}(v)$  and  $\mathbf{G}(v)$  be vector functions of a scalar variable v. The following formula holds:

$$\nabla \cdot (\mathbf{F}(v) \times \mathbf{G}(v))$$

$$= \mathbf{G}(v) \cdot (\nabla \times \mathbf{F}(v)) - \mathbf{F}(v) \cdot (\nabla \times \mathbf{G}(v))$$

## Del cross the cross product

Let  $\mathbf{F}(v)$  and  $\mathbf{G}(v)$  be vector functions of a scalar variable v. The following formula holds:

$$\nabla \times (\mathbf{F}(v) \times \mathbf{G}(v))$$

$$= (\mathbf{G}(v) \cdot \nabla)\mathbf{F}(v) - \mathbf{G}(v)(\nabla \cdot \mathbf{F}(v))$$

$$- (\mathbf{F}(v) \cdot \nabla)\mathbf{G}(v) + \mathbf{F}(v)(\nabla \cdot \mathbf{G}(v))$$

### **Divergence**

Let G(x,y,z) be a vector function of scalar variables x, y, and z as defined above. The *divergence* of G(x,y,z), written div G, is defined as the dot product of the del operator and G(x,y,z), as follows:

div 
$$\mathbf{G} = \nabla \cdot \mathbf{G}(x,y,z) = \partial G_1(x,y,z)/\partial x$$
  
  $+ \partial G_2(x,y,z)/\partial y + \partial G_3(x,y,z)/\partial z$ 

#### Curl

Let G(x,y,z) be a vector function of scalar variables x, y, and z as defined above. The *curl* of G(x,y,z), written curl G, is defined as the cross product of the del operator and G(x,y,z), as follows:

$$\begin{aligned} \text{curl } \mathbf{G} &= (\partial G_3(x,y,z)/\partial y \, - \, \partial G_2(x,y,z)/\partial x) \mathbf{i} \\ &+ (\partial G_1(x,y,z)/\partial z \, - \, \partial G_3(x,y,z)/\partial x) \mathbf{j} \\ &+ (\partial G_2(x,y,z)/\partial x \, - \, \partial G_1(x,y,z)/\partial y) \mathbf{k} \end{aligned}$$

## Laplacian

Let G(x,y,z) be a vector function of scalar variables x, y, and z as defined above. The *Laplacian* of G(x,y,z), written Laplacian G, is defined as follows:

Laplacian 
$$\mathbf{G} = \nabla^2 \mathbf{G} = \partial^2 \mathbf{G} / \partial x^2 + \partial^2 \mathbf{G} / \partial y^2 + \partial^2 \mathbf{G} / \partial z^2$$

For a scalar function F(x,y,z), the Laplacian is defined as follows:

Laplacian 
$$F = \nabla^2 F = \frac{\partial^2 F}{\partial x^2} + \frac{\partial^2 F}{\partial y^2} + \frac{\partial^2 F}{\partial z^2}$$

#### Gradient

Let F(x,y,z) be a scalar function of scalar variables x, y, and z as defined above. The *gradient* of F(x,y,z), written grad F, is defined as follows:

grad 
$$F = \nabla F = (\partial F/\partial x)\mathbf{i} + (\partial F/\partial y)\mathbf{j} + (\partial F/\partial z)\mathbf{k}$$

## **Scalar Integration**

In general, *integration* is the opposite of differentiation. *Integral calculus* is used to find areas, volumes, and accumulated quantities.

### Indefinite integral

Let f be a defined and continuous real-number function of a variable x. The *antiderivative* or *indefinite integral* of f is a function F such that dF/dx = f. This is written as follows:

$$\int f(x) \ dx = F(x) + c$$

where c is a real number and dx is the differential of x (customarily annotated with all indefinite integrals).

### **Definite integral**

Let f be a defined and continuous real-number function of a variable x. Let a and b be values in the domain of f such that a < b. Let F be the antiderivative of f as defined above. The *definite integral* of f from a to b is defined as follows:

$$\int_a^b f(x) \ dx = F(b) - F(a)$$

The constant of integration subtracts from itself, thereby canceling additively. The definite integral can be depicted as the area under the curve of f in rectangular coordinates (Fig. 3.18). Regions above the x axis are considered to have positive area; regions below the x axis are considered to have negative area.

# **Constant of integration**

There exist an infinite number of antiderivatives for any given function, all of which differ by real-number values. If the function  $F_a(x)$  is an antiderivative of f(x), then  $F_b(x) = F_a(x) + c$  is also an antiderivative of f(x), and c is known as the *constant of integration*.

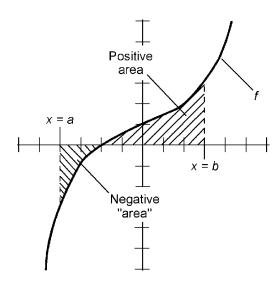


Figure 3.18 Definite integral represented as the area under a curve between two points.

### Linearity

Let f and g be defined, continuous functions of x. Let a and b be real-number constants. Then:

$$\int (a \times f(x) + b \times g(x)) dx = a \times \int f(x) dx + b \times \int g(x) dx$$

## Integration by parts

Let f and g be defined, continuous functions of x, and let F be an antiderivative of f. Then:

$$\int (f(x) \times g(x)) dx = F(x) \times g(x) - \int (F(x) \times dg/dx) dx$$

# Indefinite integral of constant

Let k be a constant; let c be the constant of integration. The following formula applies:

$$\int k \ dx = kx + c$$

# Indefinite integral of variable

Let x be a variable. Let c be the constant of integration. The following formula applies:

$$\int x \, dx = x^2/2 + c$$

# Indefinite integral of variable multiplied by constant

Let x be a variable. Let k be a constant, and let c be the constant of integration. The following formula applies:

$$\int kx \ dx = kx^2/2 + c$$

# Indefinite integral of function multiplied by constant

Let f(x) be a function of a variable x. Let k be a constant. The following formula applies:

$$\int kf(x) \ dx = k \int f(x) \ dx$$

### Indefinite integral of reciprocal

Let x be a variable. Let c be the constant of integration. The following formula applies:

$$\int (1/x) \ dx = \ln |x| + c$$

# Indefinite integral of reciprocal multiplied by constant

Let x be a variable. Let k be a constant, and let c be the constant of integration. The following formula applies:

$$\int (k/x) dx = k \ln |x| + c$$

# Indefinite integral of sum of functions

Let  $f_1(x)$ ,  $f_2(x)$ ,  $f_3(x)$ , ..., and  $f_n(x)$  be functions of a variable x. The following formula applies:

$$\int (f_1(x) + f_2(x) + f_3(x) + \dots + f_n(x)) dx$$

$$= \int f_1(x) dx + \int f_2(x) dx + \int f_3(x) dx + \dots + \int f_n(x) dx$$

# Indefinite integral of variable raised to integer power

Let x be a variable. Let k be an integer with the restriction that  $k \neq -1$ , and let c be the constant of integration. The following formula applies:

$$\int x^k \ dx = (x^{k+1}/(k+1)) + c$$

# Indefinite integral of constant raised to variable power

Let x be a variable. Let k be a constant such that k > 0 and  $k \neq 1$ . Let c be the constant of integration. The following formula applies:

$$\int k^x dx = (k^x/(\ln k)) + c$$

# Indefinite integral of sine wave

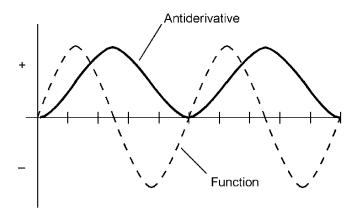
The antiderivative (indefinite integral) of a sine wave is shown in Fig. 3.19. The amplitude and displacement of the resultant wave depend on the amplitude and frequency of the sine wave.

# Indefinite integral of up-ramp wave

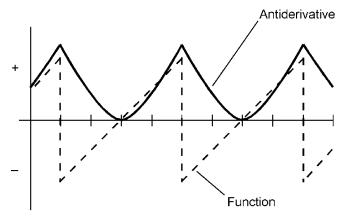
The antiderivative (indefinite integral) of an up-ramp wave is shown in Fig. 3.20. The magnitude of the resultant depends on the amplitude and frequency of the up-ramp wave.

# Indefinite integral of down-ramp wave

The antiderivative (indefinite integral) of a down-ramp wave is shown in Fig. 3.21. The magnitude of the resultant depends on the amplitude and frequency of the down-ramp wave.



**Figure 3.19** Antiderivative (indefinite integral) of a sine wave.



 $\begin{tabular}{ll} \textbf{Figure 3.20} & Antiderivative (indefinite integral) of an up-ramp wave. \end{tabular}$ 

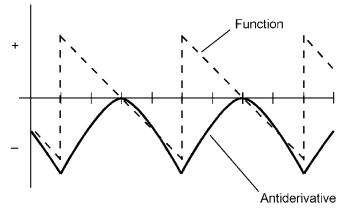


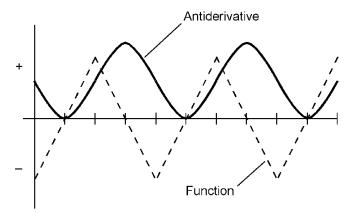
Figure 3.21 Antiderivative (indefinite integral) of a down-ramp wave.

### Indefinite integral of triangular wave

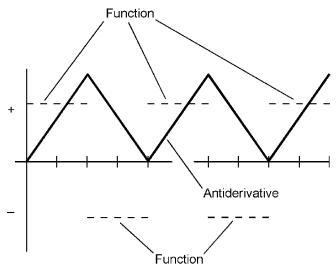
The antiderivative (indefinite integral) of a triangular wave is shown in Fig. 3.22. The amplitude of the resultant depends on the amplitude and frequency of the triangular wave.

### Indefinite integral of square wave

The antiderivative (indefinite integral) of a square wave is shown in Fig. 3.23. The amplitude of the resultant depends on the amplitude of the square wave.



**Figure 3.22** Antiderivative (indefinite integral) of a triangular wave.



**Figure 3.23** Antiderivative (indefinite integral) of a square wave.

## Average value of function over interval

Let f(x) be a function that is continuous over the domain from x = a to x = b, where a and b are real numbers and a < b. Let F(x) be the antiderivative of f(x). Then the average value, A, of f(x) over the open, half-open, or closed interval bounded by a and b is given by the following formula (Fig. 3.24):

$$A = (F(b) - F(a))/(b - a)$$

# Indefinite integrals of common functions

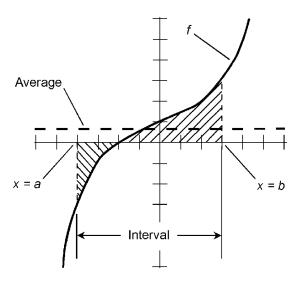
Chapter 6 contains a table of indefinite integrals of common mathematical functions.

## **Vector Integration**

Let **F** be a defined and continuous vector function of a scalar variable v. The *antiderivative* or *indefinite integral* of **F** is a vector function **G** such that  $d\mathbf{G}/dv = \mathbf{F}$ . This is written as follows:

$$\int \mathbf{F}(v) \ dv = \mathbf{G}(v) + \mathbf{c}$$

where  $\mathbf{c}$  is a constant vector and dv is the differential of v (customarily annotated with all indefinite integrals).



**Figure 3.24** Determination of the average value of a function over an interval.

### **Definite integral**

Let **F** be a defined and continuous vector function of a variable v. Let a and b be values in the domain of **F** such that a < b. Let **G** be the antiderivative of **F** as defined above. The *definite integral* of **F** from a to b is defined as follows:

$$\int_{a}^{b} \mathbf{F}(v) \ dv = \mathbf{G}(b) - \mathbf{G}(a)$$

The constant vector of integration subtracts from itself, thereby vanishing.

## Line integral

Let P and Q be two points in Cartesian xyz-space, connected by a curve C. Define the following:

$$d\mathbf{r} = dx\mathbf{i} + dy\mathbf{j} + dz\mathbf{k}$$
where
$$\mathbf{i} = (1,0,0)$$

$$\mathbf{j} = (0,1,0)$$

$$\mathbf{k} = (0,0,1)$$

Let **G** be a vector function that follows C from P and Q, consisting of three scalar functions  $G_1$ ,  $G_2$ , and  $G_3$  such that:

$$\mathbf{G} = G_1 \mathbf{i} + G_2 \mathbf{j} + G_3 \mathbf{k}$$

The *line integral* of G over the curve C is defined as follows:

$$\int_C \mathbf{G} \cdot d\mathbf{r} = \int G_1 dx + \int G_2 dy + \int G_3 dz$$

# Direction of line integral

The line integral along a curve in a given direction is equal to the negative of the line integral along the same curve in the opposite direction. The following formula holds for a vector function G as defined above:

$$\int_{P}^{Q} \mathbf{G} \cdot d\mathbf{r} = -\int_{Q}^{P} \mathbf{G} \cdot d\mathbf{r}$$

### Separation of paths

Let C be a curve connecting points P and Q; let R be some intermediate point on the curve between P and Q. The following formula holds for a vector function **G** as defined above:

$$\int_{P}^{Q} \mathbf{G} \cdot d\mathbf{r} = \int_{P}^{R} \mathbf{G} \cdot d\mathbf{r} + \int_{R}^{Q} \mathbf{G} \cdot d\mathbf{r}$$

Alternatively, let C be a curve connecting points P and R, let Dbe a curve connecting points R and Q, and let C + D denote the composite curve connecting points P and Q. The following formula holds:

$$\int_{C+D} \mathbf{G} \cdot d\mathbf{r} = \int_{C} \mathbf{G} \cdot d\mathbf{r} + \int_{D} \mathbf{G} \cdot d\mathbf{r}$$

### Integration around a closed curve

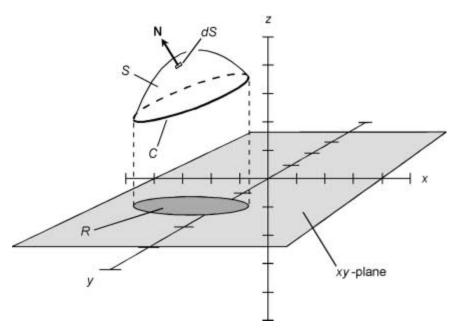
The line integral of a conservative vector field around a closed curve is always equal to zero. A conservative vector field is one that can be written as the del of a function, for example, G = $\nabla f(x,y,z)$ . The line integral along a closed curve in the counterclockwise direction is generally symboled as follows:

$$\oint_C \mathbf{G} \cdot d\mathbf{r}$$

# Surface integral

Let S be a surface in xyz-space; let R be the projection of S onto the xy-plane. Let G be a vector function; let N be a unit vector normal to S in a region dS (Fig. 3.25). The surface integral of **G** over S is given by the following formula:

$$\int_{S} \mathbf{G} \cdot \mathbf{N} \ dS = \iint_{D} \mathbf{G} \cdot (\mathbf{r}_{u} \times \mathbf{r}_{v}) \ dR$$



**Figure 3.25** Integral over surface S, expressed as double integral over projection R in xy-plane; Stokes' theorem.

### **Divergence Theorem**

Let S be a surface in Cartesian xyz-space that encloses a solid having volume V. Let G be a vector function; let N be a vector normal to S in an arbitrarily small region dS as shown in Fig. 3.26. The following formula, known as the *Divergence Theorem* or Gauss' theorem, states that:

$$\int_{V} \nabla \cdot \mathbf{G} \ dV = \int_{S} \mathbf{G} \cdot dS$$

#### Stokes' theorem

Let S be a surface in Cartesian xyz-space that is bounded by a closed curve C, as shown in Fig. 3.25. Let G be a vector function; let N be a vector normal to S in an arbitrarily small region dS. Let  $d\mathbf{r}$  be defined as follows:

$$d\mathbf{r} = dx\mathbf{i} + dy\mathbf{j} + dz\mathbf{k}$$
 where

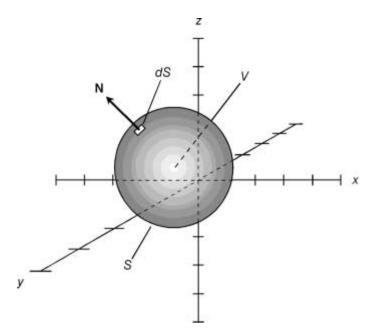


Figure 3.26 Divergence Theorem.

$$i = (1,0,0)$$

$$\mathbf{j} = (0,1,0)$$

$$\mathbf{k} = (0,0,1)$$

The following formula, known as Stokes' theorem, states that:

$$\oint_C \mathbf{G} \cdot d\mathbf{r} = \int_S (\nabla \times \mathbf{G}) \cdot dS$$

# **Differential Equations**

A differential equation contains one or more derivatives or differentials as variables. The derivatives can be of any order (first, second, third, etc.). There are numerous forms. Some of the most common forms, and their solutions, are given in this section.

# Linear differential equation of first order

Let f(x) and g(x) be distinct functions. Let x and y be variables. Let c be the constant of integration. A *linear differential equation of first order* takes the following form:

$$dy/dx + y f(x) = g(x)$$

The solution is given by:

$$y e^{\int f(x) dx} = \int g(x) e^{\int f(x) dx} dx + c$$

### Homogeneous differential equation

Let f be a function; let x and y be variables, with the restriction that  $x \neq 0$ . Let v = y/x. Let c be the constant of integration. A homogeneous differential equation takes the following form:

$$dy/dx = f(v)$$

The solution is given by:

$$\ln |x| = \int 1/((f(v) - v) \, dv + c$$

# Separation of variables

Let F, G, M, and N be functions; let x and y be variables, with the restriction that  $M(x) \neq 0$  and  $G(y) \neq 0$ . Let k be a constant. Suppose we are given a differential equation of the following form:

$$F(x) G(y) dx + M(x) N(y) dy = 0$$

The solution, according to separation of variables, is as follows:

$$\int (F(x)/M(x)) dx + \int (N(y)/G(y)) dy = k$$

# Linear, homogeneous, second-order differential equation

Let x, y, and z be variables; let a, b, m, n, p, and q be real-number constants. Let j represent the unit imaginary number (the positive square root of -1). Let s and t be the roots of the following quadratic equation:

$$z^2 + az + b = 0$$

A linear, homogeneous, second-order differential equation takes the following form:

$$d^2y/dx^2 + a(dy/dx) + by = 0$$

The solution(s) of the differential equation can occur in any of three different ways, depending on the nature of the solutions s, t to the quadratic equation.

1. If *s* and *t* are both real numbers and  $s \neq t$ , then the general solution to the differential equation is given by:

$$y = me^{sx} + ne^{tx}$$

2. If s and t are both real numbers and s = t (call them both s in this situation), then the general solution to the differential equation is given by:

$$y = me^{sx} + nxe^{sx}$$

3. If s and t are complex conjugates such that s = p + jq and t = p - jq, then the general solution to the differential equation is given by:

$$y = e^{px} (m \cos qx + n \sin qx)$$

In this instance, p and q can be derived from a and b via the quadratic formula:

$$p = -a/2$$

$$q = (b - a^2/4)^{1/2}$$

# Linear, non-homogeneous, secondorder differential equation

Let x, y, and z be variables; let a, b, m, n, p, and q be real-number constants. Let j represent the unit imaginary number (the positive square root of -1). Let s and t be the roots of the following quadratic equation:

$$z^2 + az + b = 0$$

A linear, non-homogeneous, second-order differential equation takes the following form:

$$\frac{d^2y}{dx^2} + a(\frac{dy}{dx}) + by = F(x)$$

The solution(s) of the differential equation can occur in any of three different ways, depending on the nature of the solutions to the quadratic equation.

1. If *s* and *t* are both real numbers and  $s \neq t$ , then the solution to the differential equation is given by:

$$y = me^{sx} + ne^{tx}$$

$$+ (e^{sx}/(s-t)) \int e^{-sx} F(x) dx$$

$$+ (e^{tx}/(s-t)) \int e^{-tx} F(x) dx$$

2. If s and t are both real numbers and s = t (call them both s in this situation), then the solution to the differential equation is given by:

$$y = me^{sx} + nxe^{sx}$$

$$+ xe^{sx} \int e^{-sx} F(x) dx$$

$$- e^{sx} \int xe^{-sx} F(x) dx$$

3. If s and t are complex conjugates such that s = p + jq and t = p - jq, then the solution to the differential equation is given by:

$$y = e^{px} (m \cos qx + n \sin qx)$$

$$+ (e^{px} \sin qx/q) \int e^{-px} F(x) \cos qx \, dx$$

$$- (e^{px} \cos qx/q) \int e^{-px} F(x) \sin qx \, dx$$

In this instance, p and q can be derived from a and b via the quadratic formula:

$$p = -a/2$$

$$q = (b - a^2/4)^{1/2}$$

# **Euler differential equation**

Let x and y be variables; let t be a parameter such that  $x = e^t$ . Let a and b be constants, and let F(x) be a function of x. A *Euler differential equation* takes the following form:

$$x^2(d^2y/dx^2) + ax(dy/dx) + by = F(x)$$

This equation can be put into the following form:

$$d^2y/dt^2 + (a - 1)(dy/dt) + by = F(e^t)$$

The Euler equation can then solved as a linear, second-order, non-homogeneous differential equation.

# Bernoulli differential equation

Let F(x) and G(x) be distinct functions. Let x and y be variables. Let n be a natural number, and let c be the constant of integration. A *Bernoulli differential equation* takes the following form:

$$dy/dx + yF(x) = y^nG(x)$$

The solution is given by:

$$y^{(1-n)} e^{(1-n) \int F(x) dx} = (1-n) \int G(x) e^{(1-n) \int F(x) dx} dx + c$$

# **Exact differential equation**

Let f(x,y) and g(x,y) be distinct functions of two variables x and y. Let c be a constant. An *exact differential equation* takes the following form:

$$f(x,y) dx + g(x,y) dy = 0$$

such that

$$\partial f(x,y)/\partial y = \partial g(x,y)/\partial x$$

The solution is given by the following equation, where  $\partial x$  denotes integration with respect to x, treating y as a constant:

$$\int f(x,y) \, \partial x + (g(x,y) - \partial/\partial y) \int f(x,y) \, \partial x \, dy = c$$

# **Probability**

*Probability* can be expressed as a ratio between 0 and 1, or as a percentage between 0 and 100 inclusive. The probability of an event H taking place in a given situation is written p(H). This section outlines important principles in probability theory.

# Probability with discrete random variable

Let X be a discrete random variable, that is, one that can attain n possible values, all equally likely. Suppose an event H results from exactly m different values of X, where  $m \leq n$ . Then the probability p(H) that the event H will result from any given value of X, expressed as a ratio, is given by the following formula:

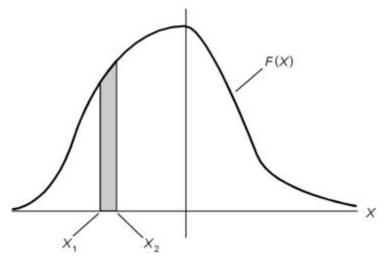
$$p(H) = m/n$$

Expressed as a percentage, the probability  $p_{\mathcal{R}}(H)$  is:

$$p_{\%}(H) = 100m/n$$

# Probability with continuous random variable

Let X be a continuous random variable, that is, one that can attain all possible real values. Let F(X) be the distribution function that defines the probability associated with defined regions of the domain, represented by open, half-open, or closed intervals bounded by  $X_1$  and  $X_2$ , where  $X_1 < X_2$  as shown in Fig. 3.27. Let H be the event that results from situations defined as follows:



**Figure 3.27** Probability defined with continuous random variable.

$$X_1 < X < X_2 ext{ for } (X_1, X_2)$$
  $X_1 < X \le X_2 ext{ for } (X_1, X_2]$   $X_1 \le X < X_2 ext{ for } [X_1, X_2)$   $X_1 \le X \le X_2 ext{ for } [X_1, X_2]$ 

Then the probability p(H) that H will result from any given value of X, expressed as a ratio, is given by the following formula:

$$p(H) = \frac{\int_{X_1}^{X_2} F(X) \ dX}{\int_{-\infty}^{\infty} F(X) \ dX}$$

Expressed as a percentage, the probability  $p_{\%}(H)$  is:

$$p_{\%}(H) = 100 \frac{\int_{X_1}^{X_2} F(X) \ dX}{\int_{-\infty}^{\infty} F(X) \ dX}$$

# Independent events

Two events  $H_1$  and  $H_2$  are said to be *independent* if and only if the probability, expressed as a ratio, of their occurring simultaneously is equal to the product of the probabilities, expressed as ratios, of their occurring separately. The following equation holds:

$$p(H_1 \cap H_2) = p(H_1) \ p(H_2)$$

# Mutually exclusive events

Let  $H_1$  and  $H_2$  be two events that are *mutually exclusive*; that is, they have no elements in common:

$$H_1 \cap H_2 = \emptyset$$

The probability, expressed as a ratio, of either event occurring is equal to the sum of the probabilities, expressed as ratios, of their occurring separately. The following equation holds:

$$p(H_1 \cup H_2) = p(H_1) + p(H_2)$$

# **Complementary events**

If two events  $H_1$  and  $H_2$  are *complementary*, then the probability, expressed as a ratio, of either event occurring is equal to 1 minus the probability, expressed as a ratio, of the other event occurring. The following equations hold:

$$p(H_2) = 1 - p(H_1)$$

$$p(H_1) = 1 - p(H_2)$$

# Nondisjoint events

Let  $H_1$  and  $H_2$  be two events that are *nondisjoint*; that is, they have at least one element in common:

$$H_1 \cap H_2 \neq \emptyset$$

The probability, expressed as a ratio, of either event occurring is equal to the sum of the probabilities, expressed as ratios, of their occurring separately, minus the probability, expressed as a ratio, of both occurring simultaneously. The following equation holds:

$$p(H_1 \cup H_2) = p(H_1) + p(H_2) - p(H_1 \cap H_2)$$

# Conditional probability

Let  $H_1$  and  $H_2$  be two events. Suppose that  $H_1$  has occurred. The probability that  $H_2$  will occur is called the *conditional probability* of  $H_2$  given  $H_1$ . This is determined mathematically as follows:

$$p(H_2|H_1) = (p(H_1 \cap H_2))/p(H_2)$$

# Tree diagrams

Suppose there are  $n_1$  ways in which an event  $H_1$  can occur, and  $n_2$  ways in which an event  $H_2$  can occur. The total number of ways, n, in which the two events, taken together, can occur, is equal to the product of the ways in which either event can occur:

$$n = n_1 n_2$$

This can be illustrated by means of a branched figure called a *tree diagram*. The diagram shows all the various combinations geometrically. If  $n_1 \neq n_2$ , there are two different ways in which a given situation can be depicted using tree diagrams. An example is shown in Fig. 3.28 for  $n_1 = 3$  and  $n_2 = 4$ .

#### **Permutations**

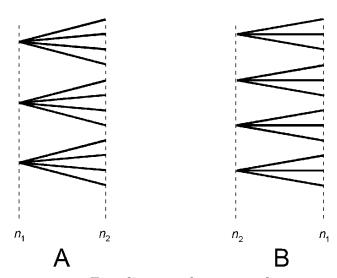
Suppose that, out of q objects, r objects are taken at a time in a specific order. Also suppose that  $q \ge r$ , where both q and r are positive integers. The possible number of choices is symbolized  ${}_{q}P_{r}$  and can be calculated as follows:

$$_{q}P_{r}=q!/(q-r)!$$

where ! denotes *factorial*, the product of all positive integers less than or equal to a specified integer.

#### **Combinations**

Suppose that, out of q objects, r objects are taken at a time in no particular order. Also suppose that  $q \ge r$ , where both q and



**Figure 3.28** Tree diagrams for events where  $n_1 = 3$  and  $n_2 = 4$ . At A, branch points are from  $n_1$ ; at B, branch points are from  $n_2$ .

r are positive integers. The possible number of such *combinations* is symbolized  ${}_{q}C_{r}$  and can be calculated as follows:

$$_{q}C_{r} = {_{n}P_{r}/r!} = q!/(r!(q-r)!)$$

# **Expectation**

Let X be a discrete random variable. The *expectation* of X, also called the *mean* and symbolized  $\mu$ , is equal to the sum of the products of all possible values of X and their respective probabilities. Suppose there are n possible values of X, such that:

$$x_i \in \{x_1, x_2, ..., x_n\}$$

Then the following formula applies:

$$\mu = \sum x_i \ p(x_i)$$
  
=  $x_1 \ p(x_1) + x_2 \ p(x_2) + \dots + x_n \ p(x_n)$ 

#### **Variance**

Let X be a discrete random variable. The *variance* of X, symbolized  $\sigma^2$ , is equal to the sum of the squares of the differences of the expectation  $\mu$  and all possible values of X, multiplied by the probability of X. Suppose there are n possible values of X, such that:

$$x_i \in \{x_1, x_2, ..., x_n\}$$

Then the following formula applies:

$$\begin{split} \sigma^2 &= \sum \; (x_i \, - \, \mu)^2 \; p(x_i) \\ &= (x_1 \, - \, \mu)^2 \; p(x_1) \, + \, (x_2 \, - \, \mu)^2 \; p(x_2) \, + \, \dots \, + \, (x_n \, - \, \mu)^2 \; p(x_n) \end{split}$$

#### Binomial random variable formula

Let X be a *binomial random variable*, that is, a discrete random variable in an experiment having these characteristics:

- $\blacksquare$  A specific number *n* of trials, all of which are identical
- Two possible outcomes, say 0 and 1, for each trial
- Equal probability for either outcome in any given trial

Let q represent the probability of the outcome 1 in a given trial; let r represent the probability of the outcome 0 in a given trial. Let X be the number of outcomes equal to 1 in n trials, then the following formula holds:

$$p(X) = {}_{n}C_{X}q^{X} r^{n-X}$$

# **Expectation of binomial distribution**

Let n be the number of trials in a binomial distribution. Let q represent the probability of the outcome 1 in any given trial. The *expectation*,  $\mu$ , in this case is given by:

$$\mu = nq$$

#### Variance of binomial distribution

Let n be the number of trials in a binomial distribution. Let q represent the probability of the outcome 1 in any given trial; let r represent the probability of the outcome 0 in a given trial. The variance,  $\sigma^2$ , in this case is given by:

$$\sigma^2 = nqr = \mu r$$

# Standard deviation of binomial distribution

Let n be the number of trials in a binomial distribution. Let q represent the probability of the outcome 1 in any given trial; let r represent the probability of the outcome 0 in a given trial. The  $standard\ deviation$ , denoted  $\sigma$ , is given by:

$$\sigma = (nqr)^{1/2} = (\mu r)^{1/2}$$

#### Normal distribution

Let X be a continuous random variable. Let x be any given data point in X. Let E(z) represent the exponential function for a real-number variable z:

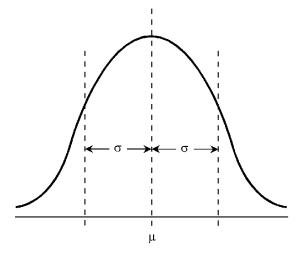
$$E(z) = e^z$$

where e is the natural logarithm base and  $e \approx 2.71828$ . In a *normal distribution, X* has a density function of the form:

$$g(x) = (E(-(x - \mu)^2/2\sigma^2))/\sigma(2\pi)^{1/2}$$

The normal distribution has a well-known symmetry, and is sometimes called the *bell-shaped curve* for this reason (Fig. 3.29). It has these characteristics:

■ Approximately 68% of the data points are within the range  $\pm \sigma$  of  $\mu$ .



**Figure 3.29** The normal distribution (bell-shaped curve) has a characteristic symmetry.

- Approximately 95% of the data points are within the range  $\pm 2\sigma$  of  $\mu$ .
- More than 99.5% of the data points are within the range  $\pm 3\sigma$  of  $\mu$ .

#### **Uniform distribution**

Let X be a continuous random variable. Let x be any given data point in X. Let a and b be real numbers. In a *uniform distribution*, X has a density function of the form:

$$g(x) = (b - a)^{-1}$$

The following constraint applies:

The mean, variance, and standard deviation are given by:

$$\mu = (a + b)/2$$

$$\sigma^2 = (b - a)^2/2$$

$$\sigma = ((b - a)^2/2)^{1/2}$$

#### **Beta distribution**

Define the *gamma function*,  $\Gamma(z)$ , of a complex variable z and a parameter t as follows:

$$\Gamma(z) = \int_0^\infty t^{z-1} e^{-t} dt$$

Let X be a continuous random variable. Let x be any given data point in X. Let a and b be real numbers. In a *beta distribution*, X has a density function of the form:

$$g(x) = (\Gamma(a + b + 2) x^{a} (1 - x)^{b}) / (\Gamma(a + 1)(\Gamma(b + 1))$$

The following constraints apply:

$$0 < x < 1$$
 $a > -1$ 
 $b > -1$ 

The mean, variance, and standard deviation are given by:

$$\mu = (a + 1)/(a + b + 2)$$
 
$$\sigma^2 = (a + 1)(b + 1)/((a + b + 2)^2(a + b + 3))$$
 
$$\sigma = (a + 1)^{1/2}(b + 1)^{1/2}/((a + b + 2)(a + b + 3)^{1/2})$$

#### Gamma distribution

Let X be a continuous random variable. Let x be any given data point in X. Let a and b be real numbers. In a *gamma distribution*, X has a density function of the form:

$$g(x) = x^a e^{-x/b}/(\Gamma(1+a)b^{1+a})$$

The following constraints apply:

$$x > 0$$

$$a > -1$$

$$b > 0$$

The mean, variance, and standard deviation are given by:

$$\mu = ab + b$$

$$\sigma^2 = ab^2 + b^2$$

$$\sigma = (a + 1)^{1/2}b$$

# **Chi-square distribution**

Let X be a continuous random variable. Let x be any given data point in X. Let n be a natural number. In a *chi-square distribution with n degrees of freedom*, X has a density function of the form:

$$g(x) = (x^{(n-2)/2} e^{-x/2})/(2^{n/2} \Gamma(n/2))$$

The following constraint applies:

The mean, variance, and standard deviation are given by:

$$\mu=n$$
  $\sigma^2=2n$   $\sigma=(2n)^{1/2}$ 

# **Exponential distribution**

Let X be a continuous random variable. Let x be any given data point in X. Let a be a real number. In an *exponential distribution*, X has a density function of the form:

$$g(x) = e^{-x/a}/a$$

The following constraints apply:

The mean, variance, and standard deviation are given by:

$$\mu = a$$

$$\sigma^2 = a^2$$

$$\sigma = a$$

# Linear pseudorandom number generation

A string of pseudorandom numbers can be obtained by repeatedly performing a linear function on integers, thereby obtaining an infinite sequence of digits. Choose an initial modulus (radix) number k. Common choices are prime numbers less than 10, that is, k = 3, k = 5, and k = 7, and also k = 10. This yields the following digit sets:

$$k = 3: \{0, 1, 2\}$$
 $k = 5: \{0, 1, 2, 3, 4\}$ 
 $k = 7: \{0, 1, 2, 3, 4, 5, 6\}$ 
 $k = 10: \{0, 1, 2, 3, 4, 5, 6, 7, 8, 9\}$ 

Let  $n_1$  be the starting number, taken from one of the sets above. Let

$$n_2 = pn_1 + q$$

calculated in the radix k, where p and q are integer constants taken from one of the sets above. In general, let

$$n_i + 1 = pn_i + q$$

where *i* designates the position of a given number in the sequence. The digits are simply put down end-to-end. Suppose k = 10, p = 2, q = 3, and  $n_1 = 5$ . Then:

$$n_1 = 5$$
 $n_2 = 2 \times 5 + 3 = 13$ 
 $n_3 = 2 \times 13 + 3 = 29$ 
 $n_4 = 2 \times 29 + 3 = 61$ 
 $n_5 = 2 \times 61 + 3 = 125$ 

The resulting sequence S of pseudorandom numbers starts out as follows:

$$S = 5, 1, 3, 2, 9, 6, 1, ...$$

#### Measurement error

Let  $x_a$  represent the actual value of a quantity to be measured. Let  $x_m$  represent the measured value of the quantity, in the same units as  $x_a$ . Then the *absolute error*,  $D_a$  (in the same units as  $x_a$ ), is given by:

$$D_{\rm a}=x_{\rm m}-x_{\rm a}$$

The proportional error,  $D_{\rm p}$ , is given by:

$$D_{\rm p} = (x_{\rm m} - x_{\rm a})/x_{\rm a}$$

# 260 Chapter Three

The percentage error,  $D_{\%}$ , is given by:

$$D_{\%} = 100(x_{\rm m} - x_{\rm a})/x_{\rm a}$$

Error values and percentages are positive if  $x_{\rm m} > x_{\rm a}$ , and negative if  $x_{\rm m} < x_{\rm a}$ .

Chapter

4

# **Electricity, Electronics, and Communications**

This chapter contains information relevant to direct current, alternating current, magnetism, transformers, digital circuits, filters, semiconductors, electron tubes, antennas, and measurement apparatus.

#### **Direct Current**

This section contains formulas involving direct-current (DC) charge quantity, amperage, voltage, resistance, power, and energy.

#### The coulomb

The standard unit of electrical charge quantity, symbolized by Q, is the *coulomb*, equivalent to the charge contained in approximately  $6.24 \times 10^{18}$  electrons.

# Charge vs current and time

Let Q represent charge quantity in coulombs, let I represent direct current in amperes, and let t represent time in seconds. Then:

$$Q = \int I \, dt$$

This principle is illustrated in Fig. 4.1. If the current remains constant over time, then the above formula can be simplified to:

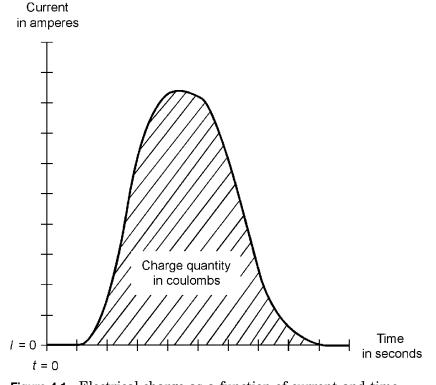
$$Q = It$$

#### Coulomb's Law

Let F represent force in newtons, let  $Q_X$  and  $Q_Y$  represent the charges on two distinct objects X and Y, and let d represent the distance between the charge centers of X and Y. Then:

$$F = (Q_{\rm X}Q_{\rm Y})/d^2$$

If the charges are alike in polarity (+/+ or -/-), then F is positive (repulsive). If the charges are opposite in polarity (-/+ or +/-), then F is negative (attractive).



**Figure 4.1** Electrical charge as a function of current and time.

# The ampere

The standard unit of direct current, also called *DC amperage* and symbolized by *I*, is the *ampere*, equivalent to one coulomb of charge moving past a point in one second, always in the same direction.

# Charging and discharging

Let  $I_{c/d}$  represent instantaneous charging or discharging current in amperes. Let t represent time in hours. Then the accumulated charge or discharge quantity  $Q_{Ab}$ , in ampere-hours, is:

$$Q_{
m Ah} = \int I_{
m c/d} \ dt$$

If the rate of charging or discharging is constant, then:

$$Q_{\mathrm{Ah}} = I_{\mathrm{c/d}}t$$

# Current vs charge and time

Let Q represent charge quantity in coulombs. Let t represent time in seconds. Then the instantaneous charging or discharging current  $I_{c/d}$ , in amperes, is:

$$I_{\rm c/d} = dQ/dt$$

If the rate of charge or discharge is constant over an interval beginning at time  $t_1$  and ending at time  $t_2$ , then:

$$I_{c/d} = (Q_2 - Q_1)/(t_2 - t_1)$$

where  $Q_1$  is the charge at time  $t_1$ , and  $Q_2$  is the charge at time  $t_2$ . In these formulas, positive values of  $I_{\rm c/d}$  represent a charging condition; negative values of  $I_{\rm c/d}$  represent a discharging condition.

# Ohm's Law for DC amperage

Let V represent the voltage (in volts) across a component or device; let R represent the resistance (in ohms) of the component or device. Then the current I (in amperes) through the component or device is:

$$I = V/R$$

# Current vs voltage and power

Let V represent the potential difference (in volts) across a component or device; let P represent the power (in watts) dissipated, radiated, or supplied by the component or device. Then the current I (in amperes) through the component or device is:

$$I = P/V$$

# Current vs voltage, energy, and time

Let V represent the potential difference (in volts) across a component or device; let E represent the energy (in joules) dissipated, radiated, or supplied by the component or device over a period of time t (in seconds). Then the current I (in amperes) through the component or device is:

$$I = E/(Vt)$$

# Current vs resistance and power

Let R represent the resistance (in ohms) of a component or device; let P represent the power (in watts) radiated, dissipated, or supplied by the component or device. Then the current I (in amperes) through the component or device is:

$$I = (P/R)^{1/2}$$

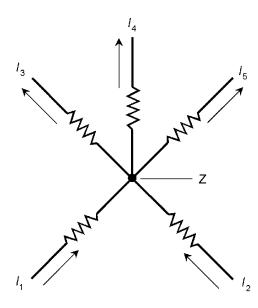
# Current vs resistance, energy, and time

Let R represent the resistance (in ohms) of a component or device; let E represent the energy (in joules) dissipated, radiated, or supplied by the component or device over a period of time t (in seconds). Then the current I (in amperes) through the component or device is:

$$I = (E/(Rt))^{1/2}$$

# Kirchhoff's Law for DC amperage

The current going into any point in a DC circuit is the same as the current going out. An example is shown at Fig. 4.2. If  $I_{\rm in}$ 



**Figure 4.2** Kirchhoff's current law.

represents the total current entering the branch point Z and  $I_{\rm out}$  represents the total current emerging from point Z, then:

$$I_{
m in} = I_{
m out}$$
  $I_{
m in} = I_1 + I_2$   $I_{
m out} = I_3 + I_4 + I_5$   $\therefore$   $I_1 + I_2 = I_3 + I_4 + I_5$ 

#### The volt

The standard unit of DC voltage, also called *potential difference* or *electromotive force* (EMF), is the *volt*. Voltage is symbolized by V in this chapter; alternatively it can be symbolized by E unless doing so would confuse it with energy. One volt is the EMF required to drive one ampere of current through a resistance of one ohm.

# Ohm's Law for DC voltage

Let I be the current (in amperes) through a component, and let R be the resistance (in ohms) of that component. Then the potential difference V (in volts) across the component is:

$$V = IR$$

# Voltage vs current and power

Let I represent the current (in amperes) through a component or device; let P represent the power (in watts) dissipated, radiated, or supplied by the component or device. Then the potential difference V (in volts) across the component or device is:

$$V = P/I$$

# Voltage vs current, energy, and time

Let I represent the current (in amperes) through a component or device; let E represent the energy (in joules) dissipated, radiated, or supplied by the component or device over a period of time t (in seconds). Then the potential difference V (in volts) across the component or device is:

$$V = E/(It)$$

# Voltage vs resistance and power

Let R represent the resistance (in ohms) of a component or device; let P represent the power (in watts) dissipated, radiated, or supplied by the component or device. Then the potential difference V (in volts) across the component or device is:

$$V = (PR)^{1/2}$$

# Voltage vs resistance, energy, and time

Let R represent the resistance (in ohms) of a component or device; let E represent the energy (in joules) dissipated, radiated, or supplied by the component or device over a period of time t (in seconds). Then the potential difference V (in volts) across the component or device is:

$$V = (ER/t)^{1/2}$$

# Kirchhoff's Law for DC voltage

In a closed DC network, the sum of the voltages across all the components in any given loop, taking polarity into account, is

zero. An example is shown at Fig. 4.3. The EMF of the battery is V; there are four components across which the potential differences are  $V_1$ ,  $V_2$ ,  $V_3$ , and  $V_4$ . The following equations hold in this case:

$$V + V_1 + V_2 + V_3 + V_4 = 0$$
 
$$V_1 + V_2 + V_3 + V_4 = -V$$
 
$$V = -(V_1 + V_2 + V_3 + V_4)$$

#### The ohm

The standard unit of DC resistance, symbolized by R, is the ohm. A component has a resistance of one ohm when an applied EMF of one volt across it results in a current of one ampere through it, or when a current of one ampere through the component produces a potential difference of one volt across it.

#### Ohm's Law for DC resistance

Let I be the current (in amperes) through a component, and let V be the potential difference (in volts) across it. Then the resistance R (in ohms) of the component is:

$$R = V/I$$

# Resistance vs current and power

Let I be the current (in amperes) through a component or device, and let P be the power (in watts) radiated or supplied. Then the resistance R (in ohms) of the component or device is:

$$R = P/I^2$$

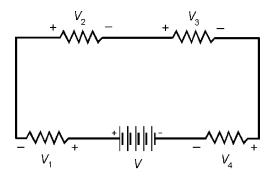


Figure 4.3 Kirchhoff's voltage law.

# Resistance vs current, energy, and time

Let I be the current (in amperes) through a component or device, and let E be the energy (in joules) dissipated, radiated, or supplied over a period of time t (in seconds). Then the resistance R (in ohms) of the component or device is:

$$R = E/(I^2t)$$

# Resistance vs voltage and power

Let V be the potential difference (in volts) across a component or device, and let P be the power (in watts) dissipated, radiated, or supplied. Then the resistance R (in ohms) of the component or device is:

$$R = V^2/P$$

# Resistance vs voltage, energy, and time

Let V be the potential difference (in volts) across a component or device, and let E be the energy (in joules) dissipated, radiated, or supplied over a period of time t (in seconds). Then the resistance R (in ohms) of the component or device is:

$$R = V^2 t / E$$

#### The watt

The standard unit of DC power, symbolized by *P*, is the *watt*. A component dissipates, radiates, or supplies one watt when it carries or provides a current of one ampere, and when the potential difference across it is one volt.

# Power vs energy and time

Let E be the energy (in joules) dissipated, radiated, or supplied by a component or device over a period of time t (in seconds). Then the dissipated, radiated, or supplied power P (in watts) is:

$$P = E/t$$

# Power vs current and voltage

Let I be the current (in amperes) through a component or device, and let V be the potential difference (in volts) across it. Then the dissipated, radiated, or supplied power P (in watts) is:

$$P = VI$$

#### Power vs current and resistance

Let I be the current (in amperes) through a component or device, and let R be its resistance (in ohms). Then the dissipated, radiated, or supplied power P (in watts) is:

$$P = I^2 R$$

# Power vs voltage and resistance

Let V be the potential difference (in volts) across a component or device, and let R be its resistance (in ohms). Then the dissipated, radiated, or supplied power P (in watts) is:

$$P = V^2/R$$

# The joule

The standard unit of DC energy, symbolized by E, is the *joule*. A component dissipates, radiates, or supplies one joule when it dissipates, radiates, or supplies an average power of one watt over a time interval of one second.

# Energy vs power and time

Let P be the power (in watts) dissipated, radiated, or supplied by a component or device over a period of time t (in seconds). Then the energy E (in joules) is:

$$E = \int P \, dt$$

If the power remains constant over the entire time interval, then

$$E = Pt$$

# Energy vs current, voltage, and time

Let I be the current (in amperes) through a component or device, and let V be the potential difference (in volts) across it. Then the dissipated, radiated, or supplied energy E (in joules) over a period of time t (in seconds) is:

$$E = \int VI dt$$

If the current and voltage remain constant over the entire time interval, then

$$E = VIt$$

# Energy vs current, resistance, and time

Let I be the current (in amperes) through a component or device, and let R be its resistance (in ohms). Then the dissipated or radiated energy E (in joules) over a period of time t (in seconds) is:

$$E = \int I^2 R \ dt$$

If the current and resistance remain constant over the entire time interval, then

$$E = I^2Rt$$

# Energy vs voltage, resistance, and time

Let V be the potential difference (in volts) across a component or device, and let R be its resistance (in ohms). Then the dissipated or radiated energy E (in joules) over a period of time t (in seconds) is:

$$E = \int (V^2/R) dt$$

If the current and resistance remain constant over the entire time interval, then

$$E = V^2 t/R$$

# **Alternating Current**

This section contains formulas involving alternating-current (AC) frequency, phase, amperage, voltage, impedance, power, and energy.

# Frequency and phase

Frequency is usually symbolized by the letter f, period by the letter T, and phase angle by the Greek letter  $\phi$ .

# Frequency vs period

Let f be the frequency of an AC wave (in hertz), and let T be the period (in seconds). Then the following relations hold:

$$f = 1/T$$

$$T = 1/f$$

These relations are also valid for T in milliseconds (ms) and f in kilohertz (kHz); for T in microseconds ( $\mu$ s) and f in megahertz (MHz); for T in nanoseconds (ns) and f in gigahertz (GHz); and for T in picoseconds (ps) and f in terahertz (THz).

# Phase angle vs time and frequency

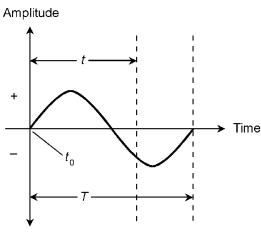
Let f be the frequency of an AC wave (in hertz), and let t be the time (in seconds) following the instant  $t_0$  at which the wave amplitude is zero and positive-going (Fig. 4.4). Then the phase angle  $\phi$ , in degrees, is:

$$\phi = 360 ft$$

If  $\phi$  is expressed in radians, then:

$$\phi = 2\pi ft$$

These formulas are also valid for t in milliseconds (ms) and f in kilohertz (kHz); for t in microseconds ( $\mu$ s) and f in megahertz (MHz); for t in nanoseconds (ns) and f in gigahertz (GHz); and for t in picoseconds (ps) and f in terahertz (THz).



Phase angle =  $\phi$ Frequency = f

**Figure 4.4** Relations among frequency (f), period (T), phase  $(\phi)$ , and time (t) for an AC sine wave cycle beginning at  $t = t_0$ .

# Phase angle vs time and period

Let T be the period of an AC wave (in seconds) and let t be the time (in seconds) following the instant  $t_0$  at which the wave amplitude is zero and positive-going. Then the phase angle  $\phi$ , in degrees, is:

$$\phi = 360t/T$$

If  $\phi$  is expressed in radians, then:

$$\phi = 2\pi t/T$$

These formulas are also valid for t and T in milliseconds (ms), microseconds ( $\mu$ s), nanoseconds (ns), and picoseconds (ps).

# AC amplitude

The *amplitude* of an AC wave can be expressed in several ways. The definitions and formulas in the next several paragraphs apply to sinusoidal waveforms, and are expressed in terms of voltage (V). However, these definitions and formulas can also be used for current (I).

# Instantaneous amplitude

The *instantaneous amplitude* ( $V_{\rm inst}$ ) of an AC sine wave constantly varies. In the example at Fig. 4.5, instantaneous amplitudes are shown as vertical displacement on the waveform.



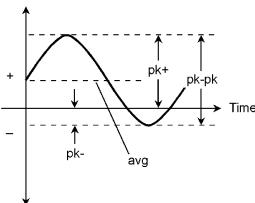


Figure 4.5 Positive peak (pk+), negative peak (pk-), peak-to-peak (pk-pk), and average (avg) values for an AC sine wave. See text for definition of root-mean-square (rms).

# Positive peak amplitude

The positive peak amplitude  $(V_{\rm pk+})$  of an AC sine wave is the maximum deviation of  $V_{\rm inst}$  in the positive direction. See Fig. 4.5.

# Negative peak amplitude

The *negative peak amplitude*  $(V_{pk-})$  of an AC sine wave is the maximum deviation of  $V_{inst}$  in the negative direction. See Fig. 4.5.

# **DC** component

The DC component  $(V_{DC})$  of an AC sine wave is the arithmetic mean of the positive and negative peak amplitudes:

$$V_{
m DC} = (V_{
m pk+} + V_{
m pk-})/2$$

# Average amplitude

The average amplitude  $(V_{avg})$  of an AC sine wave is the same as the DC component.

# Peak amplitude when $V_{DC} = 0$

If  $V_{\rm DC}=0$ , then the positive and negative peak amplitudes are equal and opposite. This can be generalized as the *peak amplitude*  $(V_{\rm pk})$ :

$$V_{
m pk} = V_{
m pk+} = -V_{
m pk-}$$

# Peak-to-peak amplitude

The *peak-to-peak amplitude* ( $V_{pk-pk}$ ) of an AC wave is the difference between the positive and negative peak amplitudes:

$$V_{
m pk-pk} = V_{
m pk+} - V_{
m pk-}$$

If  $V_{\rm DC} = 0$ , then:

$$V_{\rm pk-pk}\,=\,2V_{\rm pk+}\,=\,-2V_{\rm pk-}$$

# Instantaneous amplitude vs phase angle

Let  $V_{\rm pk+}$  represent the positive peak amplitude of a wave. Let  $V_{\rm DC}$  represent the DC component, and let  $\phi$  represent the phase angle as measured from the point in time at which the instantaneous amplitude  $V_{\rm inst} = V_{\rm DC}$  and is increasing positively. Then:

$$V_{\rm inst} = V_{\rm DC} + V_{\rm pk+} \sin \phi$$

# **Effective amplitude**

The effective amplitude of an AC wave is also known as the direct-current (DC) equivalent amplitude or the root-mean-square (rms) amplitude. Let  $V_{\rm DC}$  represent the DC component. Then the rms amplitude,  $V_{\rm rms}$ , is given by:

$$V_{
m rms} = V_{
m DC} + 2^{-1/2} (V_{
m pk+} - V_{
m DC})$$
  $pprox V_{
m DC} + 0.707 (V_{
m pk+} - V_{
m DC})$ 

If there is no DC component, then:

$$V_{
m rms} = \, 2^{-1/2} \; V_{
m pk} pprox \, 0.707 \; V_{
m pk}$$

# **Impedance**

*Impedance*, symbolized by the letter Z, is the opposition that a component or circuit offers to AC. Impedance is a two-dimensional quantity, consisting of two independent components, *resistance* and *reactance*.

#### Inductive reactance

Inductive reactance is symbolized  $jX_L$ . Its real-number coefficient,  $X_L$ , is always positive or zero.

# jX<sub>L</sub> vs frequency

If the frequency of an AC source is given (in hertz) as f, and the inductance of a component is given (in henrys) as L, then the vector expression for inductive reactance (in imaginary-number ohms),  $jX_L$ , is:

$$jX_{\rm L} = j(2\pi fL) \approx j(6.28fL)$$

This formula also applies for f in kilohertz (kHz) and L in millihenrys (mH); for f in megahertz (MHz) and L in microhenrys ( $\mu$ H); for f in gigahertz (GHz) and L in nanohenrys (nH); and for f in terahertz (THz) and L in picohenrys ( $\mu$ H).

# RL phase angle

The phase angle  $\phi_{\rm RL}$  in a resistance-inductance (RL) circuit is the arctangent of the ratio of the real-number coefficient of the inductive reactance to the resistance:

$$\phi_{\rm RL} = \tan^{-1}(X_{\rm L}/R)$$

# Capacitive reactance

Capacitive reactance is symbolized  $jX_{\rm C}$ . Its real-number coefficient,  $X_{\rm C}$ , is always negative or zero.

# jX<sub>c</sub> vs frequency

If the frequency of an AC source is given (in hertz) as f, and the value of a capacitor is given (in farads) as C, then the vector expression for capacitive reactance (in imaginary-number ohms),  $jX_C$ , is given by:

$$j X_{\rm C} = -j (1/(2\pi f C)) \approx -j (1/(6.28 f C))$$

This formula also applies for f in megahertz (MHz) and C in

microfarads ( $\mu$ F), and for f in terahertz (THz) and C in picofarads ( $\mu$ F).

# RC phase angle

The phase angle  $\phi_{\rm RC}$  in a resistance-capacitance (RC) circuit is the arctangent of the ratio of the real-number coefficient of the capacitive reactance to the resistance:

$$\phi_{\rm RC} = \tan^{-1}(X_{\rm C}/R)$$

# Complex impedances in series

Given two complex impedances  $Z_1 = R_1 + jX_1$  and  $Z_2 = R_2 + jX_2$  connected in series, the resultant complex impedance Z is their vector sum, given by:

$$Z = (R_1 + R_2) + j(X_1 + X_2)$$

#### **Admittance**

Admittance, symbolized by the letter *Y*, is the ease with which a component or circuit conducts AC. Admittance is a two-dimensional quantity, consisting of two independent components, *conductance* and *susceptance*.

#### AC conductance

In an AC circuit, electrical conductance behaves the same way as in a DC circuit. Conductance is symbolized by the capital letter G. The relationship between conductance and resistance is:

$$G = 1/R$$

The unit of conductance is the *siemens*, sometimes called the *mho*.

# Inductive susceptance

Inductive susceptance is symbolized  $jB_{\rm L}$ . Its real-number coefficient,  $B_{\rm L}$ , is always negative or zero, being the negative reciprocal of the real-number coefficient of inductive reactance:

$$B_{\rm L} = -1/X_{\rm L}$$

The vector expression of inductive susceptance requires the j operator, as does the vector expression of inductive reactance. The reciprocal of j is its negative, so when calculating vector quantities  $B_L$  in terms of vector quantities  $X_L$ , the sign changes.

# jB<sub>1</sub> vs frequency

If the frequency of an AC source is given (in hertz) as f, and the value of an inductor is given (in henrys) as L, then the vector expression for inductive susceptance (in imaginary-number siemens),  $jB_{\rm L}$ , is given by:

$$jB_{\rm L} = -j(1/(2\pi f L)) \approx -j(1/(6.28 f L))$$

The above formula also applies for f in kilohertz (kHz) and L in millihenrys (mH); for f in megahertz (MHz) and L in microhenrys ( $\mu$ H); for f in gigahertz (GHz) and L in nanohenrys (nH); and for f in terahertz (THz) and L in picohenrys (pH).

# Capacitive susceptance

Capacitive susceptance is symbolized  $jB_{\rm C}$ . Its real-number coefficient,  $B_{\rm C}$ , is always positive or zero, being the negative reciprocal of the real-number coefficient of capacitive reactance:

$$B_{\rm C} = -1/X_{\rm C}$$

The expression of capacitive susceptance requires the j operator, as does the expression of capacitive reactance. The reciprocal of j is its negative, so when calculating  $B_{\rm C}$  in terms of  $X_{\rm C}$ , the sign changes.

# jB<sub>c</sub> vs frequency

If the frequency of an AC source is given (in hertz) as f, and the value of a capacitor is given (in farads) as C, then the vector expression for capacitive susceptance (in imaginary-number siemens),  $jB_C$ , is given by:

$$jB_{\rm C}=j~(2\pi fC)\approx j(6.28fC)$$

This formula also applies for f in megahertz (MHz) and C in

microfarads ( $\mu$ F), and for f in terahertz (THz) and C in picofarads ( $\mu$ F).

# Complex admittances in parallel

Given two complex admittances  $Y_1 = G_1 + jB_1$  and  $Y_2 = G_2 + jB_2$  connected in parallel, the resultant complex admittance Y is their vector sum, given by:

$$Y = (G_1 + G_2) + j (B_1 + B_2)$$

# Complex impedances in parallel

To find the resultant complex impedance of two components in parallel, follow these steps in order:

- 1. Convert each real-number resistance to conductance:  $G_n = 1/R_n$
- 2. Convert each imaginary-number reactance to susceptance, paying careful attention to the changes in sign of the real-number coefficients:  $B_n = -1/X_n$
- 3. Sum the conductances and susceptances to get complex admittances
- 4. Use the above formula to find net complex admittance, consisting of a resultant conductance and a resultant susceptance
- 5. Convert the resultant real-number conductance back to resistance
- 6. Convert the resultant imaginary-number susceptance back to reactance, paying careful attention to the change in sign of the real-number coefficient:  $X_n = -1/B_n$

The resulting expression R + jX is the complex impedance of the two components in parallel.

# **AC** amperage

The standard unit of alternating current, also called AC amperage and symbolized by  $I_{rms}$ , is the ampere rms.

# Current vs voltage and reactance

Let  $V_{\rm rms}$  be the AC voltage (in volts rms) across a component or device; let X be the real-number coefficient of the reactance (in ohms) of the component or device. Then the alternating current (in amperes rms),  $I_{\rm rms}$ , is given by:

$$I_{\rm rms} = |V_{\rm rms}/X|$$

# Current vs voltage, frequency, and inductance

Let  $V_{\rm rms}$  be the AC voltage (in volts rms) across a component or device; let f be the AC frequency (in hertz); let L be the inductance (in henrys) of the component or device. Then the alternating current (in amperes rms),  $I_{\rm rms}$ , is given by:

$$I_{\rm rms} = V_{\rm rms} / (2\pi f L) \approx V_{\rm rms} / (6.28 f L)$$

This formula also applies for f in kilohertz (kHz) and L in millihenrys (mH); for f in megahertz (MHz) and L in microhenrys ( $\mu$ H); for f in gigahertz (GHz) and L in nanohenrys (nH); and for f in terahertz (THz) and L in picohenrys (pH).

# Current vs voltage, frequency, and capacitance

Let  $V_{\rm rms}$  be the AC voltage (in volts rms) across a component or device; let f be the AC frequency (in hertz); let C be the capacitance (in farads) of the component or device. Then the alternating current (in amperes rms),  $I_{\rm rms}$ , is given by:

$$I_{\rm rms} = 2\pi V_{\rm rms} fC \approx 6.28 V_{\rm rms} fC$$

This formula also applies for f in megahertz (MHz) and C in microfarads ( $\mu$ F), and for f in terahertz (THz) and C in picofarads (pF).

# Current vs voltage and complex impedance

Let  $V_{\rm rms}$  be the AC voltage (in volts rms) across a component or device; let the complex impedance of the component or device

be Z=R+jX, where X is the real-number coefficient of the reactance (in ohms) of the component or device and R is the resistance (in ohms) of the component or device. Then the alternating current (in amperes rms),  $I_{\rm rms}$ , is given by:

$$I_{\rm rms} = V_{\rm rms}/(R^2 + X^2)^{1/2}$$

# AC voltage

The standard unit of AC voltage, also called AC electromotive force (AC EMF) and symbolized by  $V_{\rm rms}$ , is the volt rms.

# Voltage vs current and reactance

Let  $I_{\rm rms}$  be the alternating current (in amperes rms) through a component or device; let X be the real-number coefficient of the reactance (in ohms) of the component or device. Then the AC voltage (in volts rms),  $V_{\rm rms}$ , across the component or device is given by:

$$V_{\rm rms} = |I_{\rm rms}X|$$

# Voltage vs current, frequency, and inductance

Let  $I_{\rm rms}$  be the alternating current (in amperes rms) through a component or device; let f be the AC frequency (in hertz); let L be the inductance (in henrys) of the component or device. Then the AC voltage (in volts rms),  $V_{\rm rms}$ , across the component or device is given by:

$$V_{\rm rms} = 2\pi I_{\rm rms} fL \approx 6.28 I_{\rm rms} fL$$

This formula also applies for f in kilohertz (kHz) and L in millihenrys (mH); for f in megahertz (MHz) and L in microhenrys ( $\mu$ H); for f in gigahertz (GHz) and L in nanohenrys (nH); and for f in terahertz (THz) and L in picohenrys (pH).

# Voltage vs current, frequency, and capacitance

Let  $I_{\rm rms}$  be the alternating current (in amperes rms) through a component or device; let f be the AC frequency (in hertz); let C

be the capacitance (in farads) of the component or device. Then the AC voltage (in volts rms),  $V_{\rm rms}$ , across the component or device is given by:

$$V_{\rm rms} = I_{\rm rms}/(2\pi fC) \approx I_{\rm rms}/(6.28 fC)$$

This formula also applies for f in megahertz (MHz) and C in microfarads ( $\mu$ F), and for f in terahertz (THz) and C in picofarads ( $\mu$ F).

# Voltage vs current and complex impedance

Let  $I_{\rm rms}$  be the alternating current (in amperes rms) through a component or device; let the complex impedance of the component or device be Z=R+jX, where X is the real-number coefficient of the reactance (in ohms) of the component or device and R is the resistance (in ohms) of the component or device. Then the AC voltage (in volts rms),  $V_{\rm rms}$ , is given by:

$$V_{\rm rms} = I_{\rm rms} (R^2 + X^2)^{1/2}$$

## **AC** power

There are three ways of expressing AC power: as *real power* (in watts rms), as *reactive power* (in watts reactive), or as *apparent power* (in volt-amperes).

### Real power

Let  $V_{\rm rms}$  be the AC voltage across a component or device (in volts rms); let  $I_{\rm rms}$  be the alternating current through the component or device (in amperes rms); let  $\phi$  be the phase angle between the voltage and current waves. Then the real power,  $P_{\rm R}$ , dissipated or radiated by the component or device (in watts rms) is given by the following formula:

$$P_{\mathrm{R}} = V_{\mathrm{rms}} I_{\mathrm{rms}} \cos \phi$$

#### Reactive power

Let  $V_{\rm rms}$  be the AC voltage across a component or device (in volts rms); let  $I_{\rm rms}$  be the alternating current through the component or device (in amperes rms); let  $\phi$  be the phase angle between the voltage and current waves. Then the reactive power,  $P_{\rm X}$ , manifested in the component or device (in watts reactive) is given by the following formula:

$$P_{\rm X} = V_{\rm rms} I_{\rm rms} \sin \phi$$

#### Apparent power

Let  $V_{\rm rms}$  be the AC voltage across a component or device (in volts rms); let  $I_{\rm rms}$  be the alternating current through the component or device (in amperes rms); let  $P_{\rm R}$  be the real power dissipated or radiated by the component or device (in watts rms); let  $P_{\rm X}$  be the reactive power manifested in the component or device (in watts reactive). Then the apparent power,  $P_{\rm VA}$ , dissipated or radiated by the component or device (in volt-amperes) is given by the following formulas:

$$P_{\rm VA} = \, V_{\rm rms} \, I_{\rm rms}$$

$$P_{\rm VA} = (P_{\rm R}^{2} + P_{\rm X}^{2})^{1/2}$$

# AC energy

There are three ways of expressing AC energy: as *real energy* (in joules), as *reactive energy* (in joules reactive), or as *apparent energy* (in volt-ampere-seconds).

# Real energy

Let  $V_{\rm rms}$  be the AC voltage across a component or device (in volts rms); let  $I_{\rm rms}$  be the alternating current through the component or device (in amperes rms); let  $\phi$  be the phase angle between

the voltage and current waves. Then the real energy,  $E_{\rm R}$ , dissipated or radiated by the component or device (in joules) over a period of time t (in seconds) is given by the following formula:

$$E_{\rm R} = V_{\rm rms} I_{\rm rms} t \cos \phi$$

#### Reactive energy

Let  $V_{\rm rms}$  be the AC voltage across a component or device (in volts rms); let  $I_{\rm rms}$  be the alternating current through the component or device (in amperes rms); let  $\phi$  be the phase angle between the voltage and current waves. Then the reactive energy,  $E_{\rm X}$ , manifested in the component or device (in joules reactive) over a period of time t (in seconds) is given by the following formula:

$$E_{\rm X} = V_{\rm rms} I_{\rm rms} t \sin \phi$$

## Apparent energy

Let  $V_{\rm rms}$  be the AC voltage across a component or device (in volts rms); let  $I_{\rm rms}$  be the alternating current through the component or device (in amperes rms); let  $E_{\rm R}$  be the real energy dissipated or radiated by the component or device (in joules); let  $E_{\rm X}$  be the reactive energy manifested in the component or device (in joules reactive). Then the apparent energy,  $E_{\rm VAS}$ , dissipated or radiated by the component or device (in volt-ampere-seconds) over a period of time t (in seconds) is given by the following formulas:

$$E_{
m VAS} = V_{
m rms}\,I_{
m rms}t$$
 
$$E_{
m VAS} = (E_{
m R}^{-2} + E_{
m X}^{-2})^{1/2}$$

## Magnetism, Inductors, and Transformers

This section contains formulas involving magnetic fields, magnetic circuits, and the behavior of inductor coils and transformers.

#### Reluctance

Reluctance is a measure of the opposition that a circuit offers to the establishment of a magnetic field. It is symbolized R and is measured in *ampere-turns per weber* in the SI system of units.

### Reluctance of a magnetic core

Let s represent the length (in meters) of a path through a magnetic core; let  $\mu$  represent the magnetic permeability of the core material (in tesla-meters per ampere); let A represent the cross-sectional area of the core (in square meters). Then the reluctance R (in ampere-turns per weber) is:

$$R = s/(A\mu)$$

The above formula also holds for s in centimeters,  $\mu$  in gauss per oersted, and A in square centimeters.

#### Reluctances in series

Reluctances in series add like resistances in series. If  $R_1$ ,  $R_2$ ,  $R_3$ , ...  $R_n$  represent reluctances and  $R_S$  represents their series combination, then:

$$R_{\rm S} = R_1 + R_2 + R_3 + \dots + R_n$$

# Reluctances in parallel

Reluctances in parallel add like resistances in parallel. If  $R_1$ ,  $R_2$ ,  $R_3$ , ...  $R_n$  represent reluctances and  $R_P$  represents their parallel combination, then:

$$R_{\rm P} = 1/(1/R_1 + 1/R_2 + 1/R_3 + \dots + 1/R_n)$$

For only two reluctances  $R_1$  and  $R_2$  in parallel, the composite parallel reluctance,  $R_p$ , is given by:

$$R_{\rm P} = R_1 R_2 / (R_1 + R_2)$$

#### Magnetic flux density

Let  $\Phi$  represent magnetic flux (in webers); let A represent the cross-sectional area of a region through which the flux lines pass at right angles (in square meters). Then the *magnetic flux density* (in teslas) is denoted B and is given by:

$$B = \Phi/A$$

The above formula also holds when B is specified in gauss,  $\Phi$  is specified in maxwells, and A is specified in square centimeters.

#### Magnetic permeability

Let B represent magnetic flux density (in teslas); let H represent magnetic field intensity (in amperes per meter). Then the magnetic permeability (in tesla-meters per ampere) is denoted  $\mu$  and is given by:

$$\mu = B/H$$

The above formula also holds when  $\mu$  is expressed in gauss per oersted, B is expressed in gauss, and H is expressed in oersteds.

# Magnetomotive force

Let N represent the number of turns in an air-core coil; let I represent the current through the coil (in amperes). Then the *magnetomotive force* (in ampere-turns) is denoted F and is given by:

$$F = NI$$

If F is specified in gilberts, then

$$F = 0.4\pi NI \approx 1.256NI$$

# Magnetizing force

Let N represent the number of turns in an air-core coil; let I represent the current through the coil (in amperes); let s rep-

resent the length of a magnetic path through the coil (in meters). Then the *magnetizing force* (in ampere-turns per meter) is denoted H and is given by:

$$H = NI/s$$

If H is specified in oersteds and s is specified in centimeters, then

$$H = 0.4\pi NI/s \approx 1.256NI/s$$

# Voltage induced by motion of conductor

Let B represent the intensity of a stationary, constant magnetic field (in webers per square meter); let s represent the length of a conductor (in meters); let v represent the velocity of the conductor (in meters per second) at right angles to the magnetic lines of flux. Then the  $induced\ voltage$  (in volts) between the ends of the conductor is denoted V and is given by:

$$V = Bsv$$

# Voltage induced by variable magnetic flux

Let N represent the number of turns in a coil; let  $d\Phi/dt$  represent the change in magnetic flux (in webers per second). Then the induced voltage (in volts), V, between the ends of the coil is given by:

$$V = N(d\Phi/dt)$$

# Transformer efficiency

Let  $I_{\rm pri}$  represent the current (in amperes) in the primary winding of a transformer; let  $I_{\rm sec}$  represent the current (in amperes) in the secondary; let  $V_{\rm pri}$  represent the rms sine-wave AC voltage across the primary; let  $V_{\rm sec}$  represent the rms sine-wave AC voltage across the secondary. Then the  $transformer\ efficiency$  (as a ratio) is denoted Eff and is given by:

$$\mathit{Eff} = V_{\mathrm{sec}}I_{\mathrm{sec}}/(V_{\mathrm{pri}}I_{\mathrm{pri}})$$

Expressed as a percentage and denoted  $Eff_{\%}$ , the efficiency of the transformer is:

$$\mathit{Eff}_\% = 100 \ V_{\rm sec} I_{\rm sec} / (V_{\rm pri} I_{\rm pri})$$

#### PS turns ratio

Let  $N_{\rm pri}$  represent the number of turns in the primary winding of a transformer; let  $N_{\rm sec}$  represent the number of turns in the secondary winding. Then the *primary-to-secondary turns ratio* is denoted P:S and is given by:

$$P:S = N_{\rm pri}/N_{\rm sec}$$

#### SP turns ratio

The *secondary-to-primary turns ratio* of a transformer is denoted *S:P* and is given by:

$$S:P = N_{\text{sec}}/N_{\text{pri}} = 1/(P:S)$$

## Voltage transformation

Let  $V_{\rm pri}$  represent the rms sine-wave AC voltage across the primary winding of a transformer (in volts). Then the rms sine-wave AC voltage across the secondary,  $V_{\rm sec}$  (in volts), neglecting transformer losses, is given by either of the following formulas:

$$V_{\text{sec}} = (S:P) V_{\text{pri}}$$

$$V_{\rm sec} = V_{\rm pri}/(P:S)$$

#### Impedance transformation

Let S:P represent the secondary-to-primary turns ratio of a transformer; let  $Z_{\rm in} = R_{\rm in} + j0$  represent a purely resistive (zero-reactance) impedance at the input (across the primary winding). Then the impedance at the output (across the secondary winding),  $Z_{\rm out}$ , is also purely resistive, and is given by:

$$Z_{\text{out}} = (S:P)^2 Z_{\text{in}} = (S:P)^2 R_{\text{in}} + j0$$

Let P:S represent the primary-to-secondary turns ratio of a transformer; let  $Z_{\rm sec} = R_{\rm sec} + j0$  represent a purely resistive (zero-reactance) impedance connected across the secondary winding. Then the reflected impedance across the primary winding,  $Z_{\rm pri}$ , is also purely resistive, and is given by:

$$Z_{\rm pri} = (P:S)^2 Z_{\rm sec} = (P:S)^2 R_{\rm sec} + j0$$

#### **Current demand**

Let  $I_{\rm load}$  represent the rms sine-wave alternating current drawn by a load connected to the secondary winding of a transformer (in amperes). Then the rms sine-wave alternating current demanded from a power source connected to the primary,  $I_{\rm src}$  (in amperes), neglecting transformer losses, is given by:

$$I_{\rm src} = (S:P) I_{\rm load}$$

#### Ohmic power loss

Let  $I_{\rm rms}$  represent the alternating current (in amperes rms) through an inductor or transformer winding; let  $V_{\rm rms}$  represent the AC voltage (in volts rms) across the inductor or winding; let R represent the resistive component of the complex impedance of the inductor or winding (in ohms). Then the *ohmic power loss*, denoted  $P_{\Omega}$  and expressed in watts, is given by either of the following two formulas:

$$P_{\Omega} = I_{\rm rms}^{2} R$$

$$P_{\Omega} = V_{\rm rms}^2 / R$$

# **Eddy-current power loss**

Let B represent the maximum flux density in an inductor or transformer core (in gauss); let s represent the thickness of the core material (in centimeters); let U represent the volume of the core material (in cubic centimeters); let f represent the frequency of the applied alternating current (in hertz); let f represent the core constant as specified by the manufacturer. Then the eddy-current power loss (in watts) is denoted  $P_{\rm I}$  and is given by:

$$P_{\rm I} = kUBs^2f^2$$

At 60 Hz, the utility line frequency commonly used in the United States:

$$P_{\rm I} = 3600kUBs^2$$

In circuits where the AC line frequency is 50 Hz:

$$P_{\rm I} = 2500kUBs^2$$

For silicon steel, a core material used in AC power-supply transformers, the core constant k is typically in the neighborhood of  $4 \times 10^{-12}$ . However, the value of k can differ substantially from this in the case of powerdered-iron cores.

#### Hysteresis power loss

Let  $A_{\rm B-H}$  represent the area of the measured hysteresis curve (B-H curve) for a core material at a specific frequency, where B is the flux density in gauss and H is the magnetizing force in oersteds. Then the *hysteresis power loss* (in watts) is denoted  $P_{\rm H}$  and is given by:

$$P_{\rm H} = (0.796 \times 10^{-8}) \, A_{\rm B-H}$$

# Total power loss in transformer

Let  $V_{\rm pri}$  represent the AC voltage (in volts rms) across the primary winding of a transformer operating with a specific constant load. Let  $V_{\rm sec}$  represent the AC voltage (in volts rms) across the secondary; let  $I_{\rm pri}$  represent the alternating current (in amperes rms) through the primary; let  $I_{\rm sec}$  represent the alternating current (in amperes rms) through the secondary. Then, assuming zero reactance in the source or the load, the total power loss in the transformer,  $P_{\rm loss}$  (in watts) is given by:

$$P_{
m loss} = V_{
m pri} \, I_{
m pri} \, - \, V_{
m sec} \, I_{
m sec}$$

# Total power loss in inductor or winding

Let  $P_{\Omega}$  represent the ohmic power loss (in watts) in an inductor or transformer winding; let  $P_{\mathrm{I}}$  represent the eddy-current power loss (in watts); let  $P_{\mathrm{H}}$  represent the hysteresis power loss (in

watts); let  $P_{\Phi}$  represent flux-leakage power loss (in watts). Then the total power loss  $P_{loss}$  (in watts) is given by:

$$P_{\rm loss} = P_{\Omega} + P_{\rm I} + P_{\rm H} + P_{\Phi}$$

### Resonance, Filters, and Noise

This section contains formulas relevant to resonance, filter design, and noise characteristics.

### LC resonant frequency

Let L be the inductance (in henrys) and C be the capacitance (in farads) in an inductance-capacitance (LC) resonant circuit. Then the LC resonant frequency (in hertz) is denoted  $f_0$  and is given by:

$$f_0 = 1/(2\pi L^{1/2}C^{1/2})$$

This formula also holds for  $f_0$  in megahertz, L in microhenrys, and C in microfarads.

# Quarter-wave cavity resonant frequency

Let s be the end-to-end length (in inches) of an air cavity. Then the fundamental *quarter-wave cavity resonant frequency* (in megahertz) is denoted  $f_0$  and is given by:

$$f_0 = 2950/s$$

If s is in centimeters, then:

$$f_0 = 7500/s$$

Harmonic quarter-wave resonances occur at odd integral multiples of this frequency.

# Half-wave cavity resonant frequency

Let s be the end-to-end length (in inches) of an air cavity. Then the fundamental *half-wave cavity resonant frequency* (in megahertz) is denoted  $f_0$  and is given by:

$$f_0 = 4900/s$$

If s is in centimeters, then:

$$f_0 = 15,000/s$$

Harmonic half-wave resonances occur at all integral multiples of this frequency.

# Quarter-wave transmission-line resonant frequency

Let s be the end-to-end length (in inches) of a section of transmission line whose velocity factor (as a ratio between 0 and 1) is v. Then the fundamental *quarter-wave transmission-line resonant frequency* (in megahertz) is denoted  $f_0$  and is given by:

$$f_0 = 2950v/s$$

If s is in centimeters, then:

$$f_0 = 7500v/s$$

If s is in feet, then:

$$f_0 = 246v/s$$

Harmonic quarter-wave resonances occur at odd integral multiples of this frequency.

# Half-wave transmission-line resonant frequency

Let s be the end-to-end length (in inches) of a section of transmission line whose velocity factor (as a ratio between 0 and 1) is v. Then the fundamental *half-wave transmission-line resonant frequency* (in megahertz) is denoted  $f_0$  and is given by:

$$f_0 = 4900v/s$$

If s is in centimeters, then:

$$f_0 = 15,000v/s$$

If s is in feet, then:

$$f_0 = 492v/s$$

Harmonic half-wave resonances occur at all integral multiples of this frequency.

#### Lowpass filter

A *lowpass filter* offers little or no attenuation of signals at frequencies less than the *cutoff*, and significant attenuation of signals at frequencies greater than the cutoff.

## Constant-k lowpass filter

Let f be the cutoff frequency (in hertz) for a constant-k lowpass LC filter as shown in Fig. 4.6. Let R be the load resistance (in ohms). Then the optimum inductance L (in henrys) is given by:

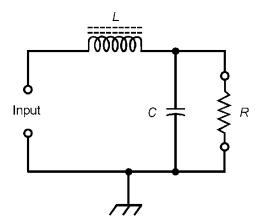
$$L = R/(\pi f)$$

The optimum capacitance  ${\it C}$  (in farads) for the filter shown in Fig. 4.6 is given by:

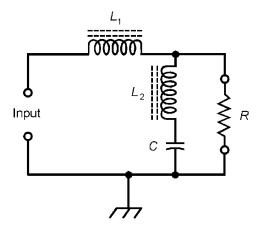
$$C = 1/(\pi f R)$$

# Series m-derived lowpass filter

Let  $f_1$  be the highest frequency of maximum transmission (in hertz) for a series m-derived lowpass LC filter as shown in Fig. 4.7. Let  $f_2$  be the lowest frequency of maximum attenuation (in hertz); let R be the load resistance (in ohms). Then the *filter* constant is denoted m and is given by:



**Figure 4.6** Constant-k low-pass filter.



**Figure 4.7** Series m-derived lowpass filter.

$$m = (1 - f_1^2 / f_2^2)^{1/2}$$

The optimum inductance  $L_1$  (in henrys) for the filter shown in Fig. 4.7 is given by:

$$L_1 = mR/(\pi f_1)$$

The optimum inductance  $L_2$  (in henrys) for the filter shown in Fig. 4.7 is given by:

$$L_2 = R (1 - m^2)/(4\pi m f_1)$$

The optimum capacitance C (in farads) for the filter shown in Fig. 4.7 is given by:

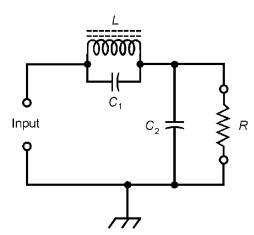
$$C = (1 - m^2)/(\pi R f_1)$$

## Shunt m-derived lowpass filter

Let  $f_1$  be the highest frequency of maximum transmission (in hertz) for a shunt m-derived lowpass LC filter as shown in Fig. 4.8. Let  $f_2$  be the lowest frequency of maximum attenuation (in hertz); let R be the load resistance (in ohms). Then the filter constant m is given by:

$$m = (1 - f_1^2 / f_2^2)^{1/2}$$

The optimum inductance L (in henrys) for the filter shown in Fig. 4.8 is given by:



**Figure 4.8** Shunt m-derived lowpass filter.

$$L = mR/(\pi f_1)$$

The optimum capacitance  $C_1$  (in farads) for the filter shown in Fig. 4.8 is given by:

$$C_1 = (1 - m^2)/(4\pi Rmf_1)$$

The optimum capacitance  $C_2$  (in farads) for the filter shown in Fig. 4.8 is given by:

$$C_2 = m/(\pi R f_2)$$

# Highpass filter

A *highpass filter* offers little or no attenuation of signals at frequencies greater than the *cutoff*, and significant attenuation of signals at frequencies less than the cutoff.

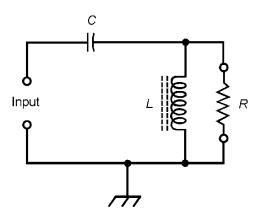
# Constant-k highpass filter

Let f be the cutoff frequency (in hertz) for a constant-k highpass LC filter as shown in Fig. 4.9. Let R be the load resistance (in ohms). Then the optimum inductance L (in henrys) is given by:

$$L = R/(4\pi f)$$

The optimum capacitance C (in farads) for the filter shown in Fig. 4.9 is given by:

$$C = 1/(4\pi fR)$$



**Figure 4.9** Constant-*k* high-pass filter.

## Series m-derived highpass filter

Let  $f_1$  be the highest frequency of maximum attenuation (in hertz) for a series m-derived highpass LC filter as shown in Fig. 4.10. Let  $f_2$  be the lowest frequency of maximum transmission (in hertz); let R be the load resistance (in ohms). Then the filter constant m is given by:

$$m = (1 - f_1^2 / f_2^2)^{1/2}$$

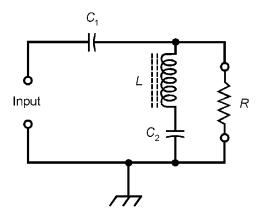
The optimum inductance L (in henrys) for the filter shown in Fig. 4.10 is given by:

$$L = R/(4\pi m f_2)$$

The optimum capacitance  $C_1$  (in farads) for the filter shown in Fig. 4.10 is given by:

$$C_1 = 1/(4\pi m f_2 R)$$

The optimum capacitance  $C_2$  (in farads) for the filter shown in Fig. 4.10 is given by:



**Figure 4.10** Series m-derived highpass filter.

$$C_2 = m/(\pi f_2 R(1 - m^2))$$

#### Shunt *m*-derived highpass filter

Let  $f_1$  be the highest frequency of maximum attenuation (in hertz) for a shunt m-derived highpass LC filter as shown in Fig. 4.11. Let  $f_2$  be the lowest frequency of maximum transmission (in hertz); let R be the load resistance (in ohms). Then the filter constant m is given by:

$$m = (1 - f_1^2 / f_2^2)^{1/2}$$

The optimum inductance  $L_1$  (in henrys) for the filter shown in Fig. 4.11 is given by:

$$L_1 = mR/(\pi f_2(1-m^2))$$

The optimum inductance  $L_2$  (in henrys) for the filter shown in Fig. 4.11 is given by:

$$L_2 = R/(4\pi m f_2)$$

The optimum capacitance C (in farads) for the filter shown in Fig. 4.11 is given by:

$$C = 1/(4\pi m f_2 R)$$

## **Bandpass filter**

A bandpass filter offers little or no attenuation of signals whose frequencies are between a lower cutoff and an upper cutoff, and

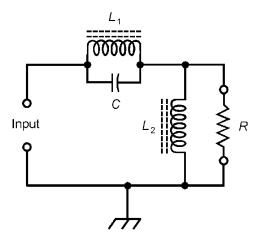


Figure 4.11 Shunt *m*-derived highpass filter.

significant attenuation of signals whose frequencies are outside this range.

#### Constant-k bandpass filter

Let  $f_1$  be the lower cutoff frequency (in hertz) for a constant-k bandpass LC filter as shown in Fig. 4.12. Let  $f_2$  be the upper cutoff frequency (in hertz). Let R be the load resistance (in ohms). Then the optimum inductances (in henrys) are given by:

$$L_1 = R/(\pi(f_2 - f_1))$$
 
$$L_2 = (f_2 - f_1)R/(4\pi f_1 f_2)$$

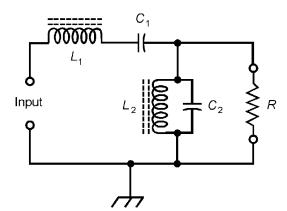
The optimum capacitances (in farads) for the filter shown in Fig. 4.12 are given by:

$$C_1 = (f_2 - f_1)/(4\pi f_1 f_2 R)$$
 
$$C_2 = 1/(\pi R (f_2 - f_1))$$

## Series *m*-derived bandpass filter

Let frequencies  $f_1$ ,  $f_2$ ,  $f_3$ , and  $f_4$  be expressed in hertz and defined as shown in Fig. 4.13. Let R be the load resistance (in ohms). Define the quantities x, m (the filter constant), y, and z as follows:

$$x = ((1 - f_2^2/f_3^2)(1 - f_3^2/f_4^2))^{1/2}$$
$$m = x/(1 - f_2f_3/f_4^2)$$



**Figure 4.12** Constant-*k* bandpass filter.

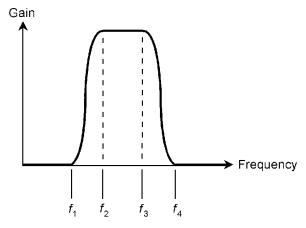


Figure 4.13 Bandpass filter response curve.

$$y = (1 - m^2)(1 - f_1^2/f_4^2)f_2f_3/(4xf_1^2)$$
$$z = (1 - m^2)(1 - f_1^2/f_4^2)/(4x)$$

The optimum inductances (in henrys) for the filter shown in Fig. 4.14 are given by:

$$L_1 = mR/(\pi(f_3 - f_2))$$
 
$$L_2 = zR/(\pi(f_3 - f_2))$$
 
$$L_3 = yR/(\pi(f_3 - f_2))$$

The optimum capacitances (in farads) for the filter shown in Fig. 4.14 are given by:

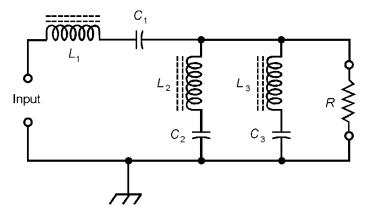


Figure 4.14 Series m-derived bandpass filter.

$$\begin{split} C_1 &= (f_3 - f_2)/(4\pi mRf_2f_3) \\ C_2 &= (f_3 - f_2)/(4\pi yRf_2f_3) \\ C_3 &= (f_3 - f_2)/(4\pi zRf_2f_3) \end{split}$$

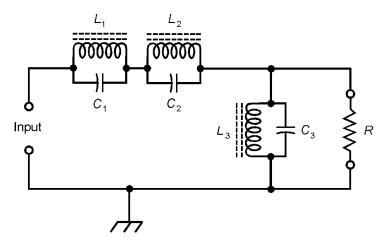
#### Shunt m-derived bandpass filter

Let frequencies  $f_1$ ,  $f_2$ ,  $f_3$ , and  $f_4$  be expressed in hertz and defined as shown in Fig. 4.13. Let R be the load resistance (in ohms). Define the quantities x, m (the filter constant), y, and z as in the preceding section for the series m-derived bandpass filter. Then the optimum inductances (in henrys) for the filter shown in Fig. 4.15 are given by:

$$L_1 = (f_3 - f_2)R/(4\pi z f_2 f_3)$$
 
$$L_2 = (f_3 - f_2)R/(4\pi y f_2 f_3)$$
 
$$L_3 = (f_3 - f_2)R/(4\pi m f_2 f_3)$$

The optimum capacitances (in farads) for the filter shown in Fig. 4.15 are given by:

$$C_1 = z/(\pi R(f_3 - f_2))$$
 
$$C_2 = y/(\pi R(f_3 - f_2))$$
 
$$C_3 = m/(\pi R(f_3 - f_2))$$



**Figure 4.15** Shunt *m*-derived bandpass filter.

#### **Bandstop filter**

A bandstop filter, also called a band-rejection filter, offers significant attenuation of signals whose frequencies are between a lower cutoff and an upper cutoff, and little or no attenuation of signals whose frequencies are outside this range.

#### Constant-k bandstop filter

Let  $f_1$  be the lower cutoff frequency (in hertz) for a constant-k bandstop LC filter as shown in Fig. 4.16. Let  $f_2$  be the upper cutoff frequency (in hertz). Let R be the load resistance (in ohms). Then the optimum inductances (in henrys) are given by:

$$L_1 = R(f_2 - f_1)/(\pi f_1 f_2)$$
 
$$L_2 = R/(4\pi (f_2 - f_1))$$

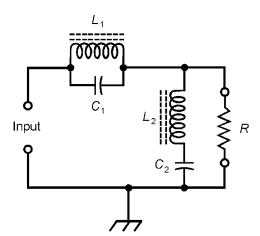
The optimum capacitances (in farads) for the filter shown in Fig. 4.16 are given by:

$$C_1 = 1/((4\pi R(f_2 - f_1))$$

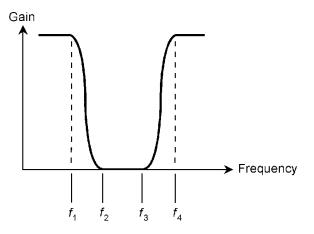
$$C_2 = (f_2 - f_1)/(\pi R f_1 f_2)$$

# Series m-derived bandstop filter

Let frequencies  $f_1$ ,  $f_2$ ,  $f_3$ , and  $f_4$  be expressed in hertz and defined as shown in Fig. 4.17. Let R be the load resistance (in ohms). Define the quantities m (the filter constant), x, and y as follows:



**Figure 4.16** Constant-k bandstop filter.



**Figure 4.17** Bandstop filter response curve.

$$m = ((1 - f_1^2/f_3^2)(1 - f_3^2/f_4^2)/(1 - f_1/f_4))^{1/2}$$

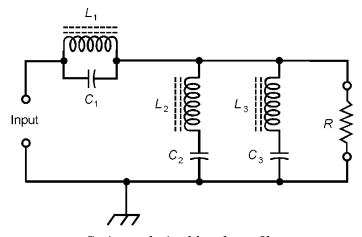
$$x = (1/m)(1 + f_1f_4/f_3^2)$$

$$y = (1/m)(1 + f_3^2/(f_1f_4))$$

The optimum inductances (in henrys) for the filter shown in Fig. 4.18 are given by:

$$L_1 = mR(f_4 - f_1)/(\pi f_1 f_4)$$
 
$$L_2 = R/(4\pi m(f_4 - f_1))$$
 
$$L_3 = yR/(4\pi (f_4 - f_1))$$

The optimum capacitances (in farads) for the filter shown in Fig. 4.18 are given by:



**Figure 4.18** Series *m*-derived bandstop filter.

$$\begin{split} C_1 &= 1/(4\pi mR(f_4-f_1)) \\ C_2 &= (f_4-f_1)/(\pi yRf_1f_4) \\ C_3 &= (f_4-f_1)/(\pi xRf_1f_4) \end{split}$$

#### Shunt m-derived bandstop filter

Let frequencies  $f_1$ ,  $f_2$ ,  $f_3$ , and  $f_4$  be expressed in hertz and defined as shown in Fig. 4.17. Let R be the load resistance (in ohms). Define the quantities m (the filter constant), x, and y as in the preceding section for the series m-derived bandstop filter. The optimum inductances (in henrys) for the filter shown in Fig. 4.19 are given by:

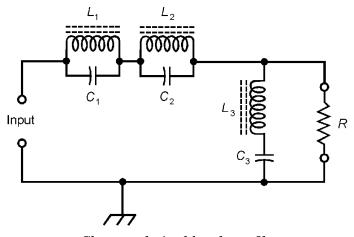
$$L_{1} = (f_{4} - f_{1})R/(\pi y f_{1} f_{4})$$
 
$$L_{2} = (f_{4} - f_{1})R/(\pi x f_{1} f_{4})$$
 
$$L_{3} = R/(4\pi m (f_{4} - f_{1}))$$

The optimum capacitances (in farads) for the filter shown in Fig. 4.19 are given by:

$$C_1 = x/(4\pi R(f_4 - f_1))$$

$$C_2 = y/(4\pi R(f_4 - f_1))$$

$$C_3 = m(f_4 - f_1)/(\pi R f_1 f_4)$$



**Figure 4.19** Shunt m-derived bandstop filter.

#### Thermal noise power

Let k represent Boltzmann's constant (approximately  $1.3807 \times 10^{-23}$  joules per degree Kelvin); let T represent the absolute temperature (in degrees Kelvin); let B represent the bandwidth (in hertz). Then the *thermal noise power* (in watts),  $P_{\rm nt}$ , is given by:

$$P_{\rm nt} = kTB$$

### Thermal noise voltage

Let R represent the resistance of a noise source (in ohms); let  $P_{\rm nt}$  represent the thermal noise power (in watts). Then the thermal noise voltage (in volts),  $V_{\rm nt}$ , is given by:

$$V_{\rm nt} = (P_{\rm nt} R)^{1/2}$$

#### Signal-to-noise ratio

Let  $P_n$  represent the noise power (in watts) at the output of a circuit; let  $P_s$  represent the signal power (in watts) at the output of the same circuit. Then the *signal-to-noise ratio* (in decibels) is denoted S:N and is given by:

$$S:N = 10 \log_{10} (P_s/P_p)$$

The value of S:N can also be calculated in terms of voltages or currents. Let  $V_{\rm n}$  represent the noise voltage (in volts) at the output of a circuit; let  $I_{\rm n}$  represent the noise current (in amperes) at that point; let  $V_{\rm s}$  represent the signal voltage (in volts) at that point; let  $I_{\rm s}$  represent the signal current (in amperes) at that point. Then the signal-to-noise ratio S:N (in decibels), assuming constant impedance, is given by either of these formulas:

$$S:N = 20 \log_{10} (V_{\rm s}/V_{\rm n})$$

$$S:N = 20 \log_{10} (I_s/I_n)$$

# Signal-plus-noise-to-noise ratio

Let  $P_n$  represent the noise power (in watts) at the output of a circuit; let  $P_s$  represent the signal power (in watts) at the output

of the same circuit. Then the *signal-plus-noise-to-noise ratio* (in decibels) is denoted (S+N):N and is given by:

$$(S+N):N = 10 \log_{10} ((P_s + P_n)/P_n)$$

The value of (S+N):N can also be calculated in terms of voltages or currents. Let  $V_n$  represent the noise voltage (in volts) at the output of a circuit; let  $I_n$  represent the noise current (in amperes) at that point; let  $V_s$  represent the signal voltage (in volts) at that point; let  $I_s$  represent the signal current (in amperes) at that point. Then the signal-plus-noise-to-noise ratio (S+N):N (in decibels), assuming constant impedance, is given by either of these formulas:

$$(S+N):N = 20 \log_{10} ((V_s + V_n)/V_n)$$

$$(S+N):N = 20 \log_{10} ((I_s + I_n)/I_n)$$

#### Noise figure

Let  $P_i$  represent the noise power (in watts) at the output of an ideal circuit; let  $P_a$  represent the noise power (in watts) at the output of an actual circuit. Then the *noise figure* (in decibels) of the actual circuit is denoted N and is given by:

$$N = 10 \log_{10} (P_{\rm a}/P_{\rm i})$$

The noise figure can also be calculated in terms of S:N ratios. Let  $S:N_i$  be the S:N ratio (in decibels) at the output of an ideal circuit; let  $S:N_a$  be the S:N ratio (in decibels) at the output of an actual circuit receiving the same signal. Then the noise figure N (in decibels) of the actual circuit is given by:

$$N = S:N_i - S:N_a$$

#### **Semiconductor Diodes**

A *diode* exhibits a nonlinear relationship between voltage and current. This relationship differs in the forward direction compared with the reverse direction. It also differs in the dynamic (changing) sense compared with the static (unchanging) sense. The following several formulas are relevant to semiconductor diodes.

#### **Forward current**

Let  $I_{\rm rs}$  represent the reverse saturation current (in amperes) for a particular diode. Let q represent the charge on an electron (approximately  $1.602 \times 10^{-19}$  coulomb); let  $V_{\rm f}$  represent the forward voltage (in volts); let k represent Boltzmann's constant (approximately  $1.3807 \times 10^{-23}$  joules per degree Kelvin); let T represent the absolute temperature (in degrees Kelvin); let T represent the exponential constant (approximately T 2.718). Consider T to be defined as follows:

$$x = qV_{\rm f}/(kT)$$

Then the forward current,  $I_{\rm f}$  (in amperes), is given by:

$$I_{\rm f} = I_{\rm rs} \left( e^x - 1 \right)$$

#### Static resistance

Let  $V_{\rm DC}$  represent the DC voltage drop (in volts) across a diode; let  $I_{\rm DC}$  represent the direct current (in amperes) through the diode. Then the  $static\ resistance,\ R_{\rm s}$  (in ohms), of the diode is given by:

$$R_{\rm s} = V_{\rm DC}/I_{\rm DC}$$

# Dynamic resistance

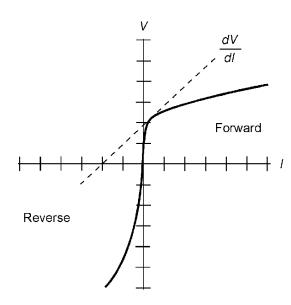
Let V represent the instantaneous voltage drop (in volts) across a diode; let I represent the instantaneous current (in amperes) through the diode. Then the  $dynamic\ resistance,\ R_{\rm d}$  (in ohms), of the diode is given by:

$$R_{\rm d} = dV / dI$$

That is,  $R_{\rm d}$  is the derivative of the voltage with respect to the current, or the slope of the characteristic curve V versus I (Fig. 4.20) at a specified point.

# **Rectification efficiency**

Let  $V_{\rm DC}$  represent the DC output voltage of a diode rectifier (in volts); let  $V_{\rm pk}$  represent the peak AC input voltage (in volts). Then the *rectification efficiency*,  $\eta$  (as a ratio), is given by:



**Figure 4.20** Characteristic curve for a semiconductor diode.

$$\eta = V_{\rm DC}/V_{\rm pk}$$

The rectification efficiency,  $\eta_{\%}$  (in percent), is given by:

$$\eta_{\%} = 100 V_{\mathrm{DC}} / V_{\mathrm{pk}}$$

## **Bipolar Transistors**

The following several formulas are relevant to *bipolar transistors*, both the NPN type and the PNP type.

#### Static forward current transfer ratio

Assume the collector voltage,  $V_{\rm c}$ , in a common-emitter circuit (Fig. 4.21) is constant. Let  $I_{\rm c}$  represent the collector current (in amperes); let  $I_{\rm b}$  represent the base current (in amperes). Then the static forward current transfer ratio,  $H_{\rm FE}$ , is given by:

$$H_{
m FE} = I_{
m c}/I_{
m b}$$

## Dynamic base resistance

Assume the collector voltage,  $V_{\rm c}$ , is constant. Let  $V_{\rm b}$  represent the base voltage (in volts); let  $I_{\rm b}$  represent the base current (in amperes). Then the *dynamic base resistance*,  $R_{\rm b}$  (in ohms), is:

$$R_{\rm b} = dV_{\rm b}/dI_{\rm b}$$

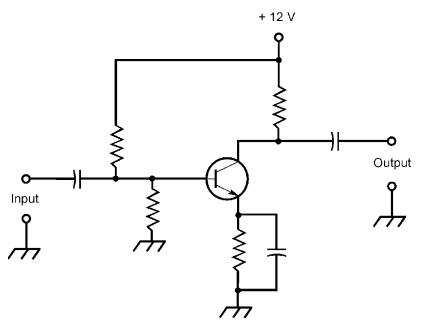


Figure 4.21 Common-emitter bipolar transistor circuit.

#### Dynamic emitter resistance

Assume the collector voltage,  $V_{\rm c}$ , applied to a transistor is constant. Let  $V_{\rm e}$  represent the emitter voltage (in volts); let  $I_{\rm e}$  represent the emitter current (in amperes). Then the *dynamic emitter resistance*,  $R_{\rm e}$  (in ohms), is given by:

$$R_{
m e} = dV_{
m e}/dI_{
m e}$$

# Dynamic collector resistance

Assume the emitter current,  $I_{\rm e}$ , through a transistor is constant. Let  $V_{\rm c}$  represent the collector voltage (in volts); let  $I_{\rm c}$  represent the collector current (in amperes). Then the *dynamic collector resistance*,  $R_{\rm c}$  (in ohms), is given by:

$$R_c = dV_c/dI_c$$

## Dynamic emitter feedback conductance

Assume the emitter voltage,  $V_{\rm e}$ , applied to a transistor is constant. Let  $I_{\rm e}$  represent the emitter current (in amperes); let  $V_{\rm c}$ 

represent the collector voltage (in volts). Then the *dynamic* emitter feedback conductance,  $G_{\rm ec}$  (in siemens), is given by:

$$G_{\rm ec} = dI_{\rm e}/dV_{\rm c}$$

### **Alpha**

Assume the collector voltage,  $V_{\rm c}$ , in a common-base circuit (Fig. 4.22) is constant. Let  $I_{\rm c}$  represent the collector current (in amperes); let  $I_{\rm e}$  represent the emitter current (in amperes). Then the dynamic current amplification in common-base arrangement, or alpha (symbolized  $\alpha$ ), is given by:

$$\alpha = dI_{\rm c}/dI_{\rm e}$$

This quantity is always greater than 0 but less than 1.

#### **Beta**

Assume the collector voltage,  $V_c$ , applied to a transistor in a common-emitter circuit (Fig. 4.21) is constant. Let  $I_c$  represent the collector current (in amperes); let  $I_b$  represent the base current (in amperes). Then the *dynamic current amplification in common-emitter arrangement*, or *beta* (symbolized  $\beta$ ), is:

$$\beta = dI_c/dI_b$$

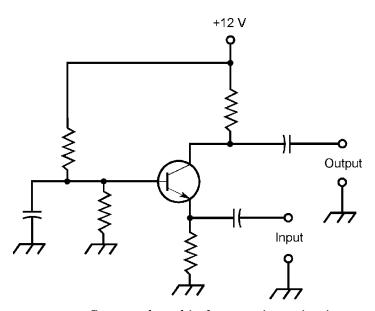


Figure 4.22 Common-base bipolar transistor circuit.

#### Alpha as a function of beta

Suppose the beta  $(\beta)$  of a bipolar transistor is known. The alpha  $(\alpha)$  of that transistor, assuming the collector voltage  $V_c$  remains constant, is given by:

$$\alpha = \beta/(1 + \beta)$$

#### Beta as a function of alpha

Suppose the alpha  $(\alpha)$  of a bipolar transistor is known. The beta  $(\beta)$  of that transistor, assuming the collector voltage  $V_c$  remains constant, is given by:

$$\beta = \alpha/(1 - \alpha)$$

#### **Dynamic stability factor**

Let  $I_c$  represent the collector current through a bipolar transistor (in amperes); let  $I_{\omega}$  represent the collector leakage current (in amperes). Then the *dynamic stability factor*, S, of the transistor is given by:

$$S = dI_{\rm c}/dI_{\rm \omega}$$

# Resistance parameters (common base)

Let  $\alpha$  represent the dynamic current amplification of a bipolar transistor in the common-base arrangement. Let the following symbols represent resistances (in ohms):

 $R_{\rm b}$  = dynamic base resistance

 $R_c$  = dynamic collector resistance

 $R_{\rm e}$  = dynamic emitter resistance

 $R_{\rm in} = {
m input \ resistance}$ 

 $R_{\rm rt}$  = reverse transfer resistance

 $R_{\rm ft}$  = forward transfer resistance

 $R_{\rm out} = {
m output} \ {
m resistance}$ 

Then the following equations hold:

$$R_{
m in}=R_{
m e}+R_{
m b}$$
  $R_{
m rt}=R_{
m b}$   $R_{
m ft}=R_{
m b}+lpha R_{
m c}$   $R_{
m out}=R_{
m c}+R_{
m b}$ 

# Resistance parameters (common emitter)

Let  $\alpha$  represent the dynamic current amplification of a bipolar transistor in the common-base arrangement. Let the following symbols represent resistances (in ohms) in a common-emitter circuit:

 $R_{\rm b}$  = dynamic base resistance

 $R_{\rm c}$  = dynamic collector resistance

 $R_{\rm e}$  = dynamic emitter resistance

 $R_{\rm in} = {\rm input \ resistance}$ 

 $R_{\rm rt}$  = reverse transfer resistance

 $R_{\rm ft}$  = forward transfer resistance

 $R_{\rm out} = {
m output} \ {
m resistance}$ 

Then the following equations hold:

$$egin{aligned} R_{
m in} &= R_{
m e} + R_{
m b} \ &R_{
m rt} &= R_{
m e} \ &R_{
m ft} &= R_{
m e} - lpha R_{
m c} \ &R_{
m out} &= R_{
m c} + R_{
m e} - lpha R_{
m c} \end{aligned}$$

# Resistance parameters (common collector)

Let  $\alpha$  represent the dynamic current amplification of a bipolar transistor in the common-base arrangement. Let the following symbols represent resistances (in ohms) in a common-collector circuit (Fig. 4.23):

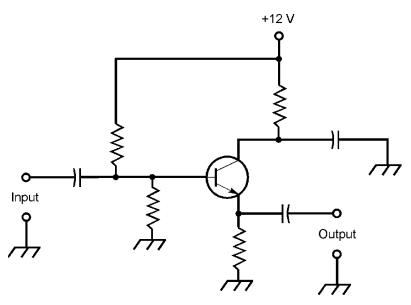


Figure 4.23 Common-collector bipolar transistor circuit, also known as emitter follower.

 $R_{\rm b}$  = dynamic base resistance

 $R_{\rm c}$  = dynamic collector resistance

 $R_{\rm e}$  = dynamic emitter resistance

 $R_{\rm in} = {\rm input \ resistance}$ 

 $R_{\rm rt}$  = reverse transfer resistance

 $R_{\rm ft}$  = forward transfer resistance

 $R_{\rm out} = {
m output} \ {
m resistance}$ 

Then the following equations hold:

$$egin{aligned} R_{
m in} &= R_{
m b} + R_{
m c} \ R_{
m rt} &= R_{
m c} - lpha R_{
m c} \ R_{
m ft} &= R_{
m e} \left( 1 - lpha 
ight) \ R_{
m out} &= R_{
m e} + R_{
m c} - lpha R_{
m c} \end{aligned}$$

# Hybrid parameters (common emitter)

In a common-emitter bipolar-transistor circuit, let the following symbols represent the indicated parameters. Currents are in amperes, resistances are in ohms, conductances are in siemens, and voltages are in volts.

 $I_{\rm b}$  = base current

 $I_c = \text{collector current}$ 

 $V_{\rm eb}$  = emitter-base voltage

 $V_{ce} = collector-emitter voltage$ 

 $R_{\rm in} = {
m input} \ {
m resistance} \ {
m for} \ {
m constant} \ V_{
m ce}$ 

 $G_{\mathrm{out}} = \mathrm{output}$  conductance for constant  $I_{\mathrm{b}}$ 

 $h_{
m f}=$  forward transfer characteristic for constant  $V_{
m ce}$ 

 $h_{\mathrm{r}}=$  reverse transfer characteristic for constant  $I_{\mathrm{b}}$ 

Then the following equations hold:

$$R_{
m in} = dV_{
m eb}/dI_{
m b}$$
  $G_{
m out} = dI_{
m c}/dV_{
m ce}$ 

$$h_{\rm f} = dI_{\rm c}/dI_{\rm b}$$

$$h_{\rm r} = dV_{\rm eb}/dV_{\rm ce}$$

# Hybrid parameters (common base)

In a common-base bipolar-transistor circuit, let the following symbols represent the indicated parameters. Currents are in amperes, resistances are in ohms, conductances are in siemens, and voltages are in volts.

 $I_{\rm e} = {
m emitter} {
m current}$ 

 $I_{\rm c} = {
m collector} \ {
m current}$ 

 $V_{
m cb} = {
m collector}{
m -base}$  voltage

 $V_{
m eb} = {
m emitter-base \ voltage}$ 

 $R_{
m in}={
m input} {
m \ resistance \ for \ constant \ } V_{
m cb}$ 

 $G_{\text{out}} = \text{output conductance for constant } I_{\text{e}}$ 

 $h_{\rm f}=$  forward transfer characteristic for constant  $V_{
m ch}$ 

 $h_{
m r}=$  reverse transfer characteristic for constant  $I_{
m e}$ 

Then the following equations hold:

$$R_{
m in} = dV_{
m eb}/dI_{
m e}$$
  $G_{
m out} = dI_{
m c}/dV_{
m cb}$   $h_{
m f} = dI_{
m c}/dI_{
m e}$   $h_{
m r} = dV_{
m eb}/dV_{
m cb}$ 

## Hybrid parameters (common collector)

In a common-collector bipolar-transistor circuit, let the following symbols represent the indicated parameters. Currents are in amperes, resistances are in ohms, conductances are in siemens, and voltages are in volts.

 $I_{\rm b}={\rm base\ current}$ 

 $I_{\rm e} = {
m emitter} {
m current}$ 

 $V_{\rm ec} = {
m emitter-collector\ voltage}$ 

 $V_{
m bc} = {
m base\text{-}collector}$  voltage

 $R_{\rm in} = {\rm input\ resistance\ for\ constant\ } V_{\rm ec}$ 

 $G_{
m out} = {
m output} \ {
m conductance} \ {
m for} \ {
m constant} \ I_{
m b}$ 

 $h_{\rm f}=$  forward transfer characteristic for constant  $V_{\rm ec}$ 

 $h_{\rm r}$  = reverse transfer characteristic for constant  $I_{\rm b}$ 

Then the following equations hold:

$$R_{
m in} = dV_{
m ec}/dI_{
m e}$$
  $G_{
m out} = dI_{
m e}/dV_{
m ec}$   $h_{
m f} = dV_{
m bc}/dI_{
m b}$   $h_{
m r} = dV_{
m bc}/dV_{
m ec}$ 

#### **Field-effect Transistors**

The following several formulas are relevant to *field-effect transistors* (FETs), both the N-channel type and the P-channel type.

# Forward transconductance (common source)

Let  $I_{\rm d}$  represent drain current (in amperes) in a common-source FET circuit (Fig. 4.24 or 4.25). Let  $V_{\rm g}$  represent gate voltage (in volts). Forward transconductance,  $G_{\rm fs}$  (in siemens), is:

$$G_{\rm fs} = dI_{\rm d}/dV_{\rm g}$$

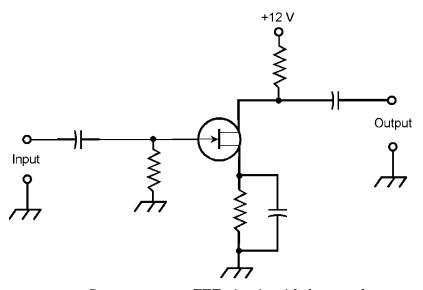


Figure 4.24 Common-source FET circuit with bypassed source resistor.

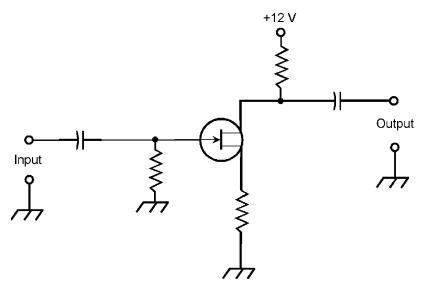


Figure 4.25 Common-source FET circuit with unbypassed source resistor.

#### Voltage amplification (common source)

Let  $G_{\rm fs}$  represent the forward transconductance (in siemens) for a common-source circuit with an unbypassed source resistor (Fig. 4.25). Let  $R_{\rm d}$  represent the resistance (in ohms) of an external drain resistor. Let  $R_{\rm s}$  represent the resistance (in ohms) of an external source resistor. Then the *voltage amplification*,  $A_{\rm V}$  (as a ratio), is given by:

$$A_{\rm V} = G_{\rm fs} R_{\rm d}/(1 + G_{\rm fs} R_{\rm s})$$

If the source resistor is bypassed (Fig. 4.24), then:

$$A_{
m V} = G_{
m fs} \, R_{
m d}$$

#### Voltage amplification (source follower)

Let  $G_{\rm fs}$  represent the forward transconductance (in siemens) for a source-follower FET circuit (Fig. 4.26). Let  $R_{\rm d}$  represent the resistance (in ohms) of an external drain resistor. Let  $R_{\rm s}$  represent the resistance (in ohms) of an external source resistor. Then the *voltage amplification*,  $A_{\rm V}$  (as a ratio), is given by:

$$A_{\rm V} = G_{\rm fs} R_{\rm s} / (1 + G_{\rm fs} R_{\rm s})$$

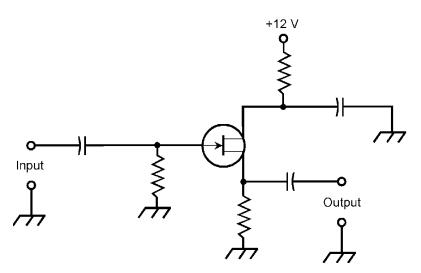


Figure 4.26 Common-drain FET circuit, also known as source follower.

#### Output impedance (source follower)

Let  $G_{\rm fs}$  represent the forward transconductance (in siemens) for a source-follower FET circuit (Fig. 4.26). Let  $R_{\rm s}$  represent the resistance (in ohms) of an external source resistor. Then the *output impedance*,  $Z_{\rm out}$  (in ohms), is given by:

$$Z_{\rm out} = R_{\rm s}/(1 + G_{\rm fs} R_{\rm s})$$

#### **Electron Tubes**

This section contains formulas relevant to *electron tubes* (often called simply *tubes*, or *valves* in England).

#### Diode tube perveance

Let  $A_{\rm p}$  represent the surface area of the anode (plate) of a diode tube (in square centimeters); let  $s_{\rm cp}$  represent the separation between the cathode and the plate (in centimeters). Then the diode perveance,  $G_{\rm d}$ , is given by:

$$G_{\rm d} = 2.3 \times 10^{-6} \, (A_{\rm p}/s_{\rm cp})$$

# Triode tube perveance

Let  $A_p$  represent the surface area of the anode (plate) of a diode tube (in square centimeters); let  $s_{cg}$  represent the separation between the cathode and the grid (in centimeters). Then the *triode perveance*,  $G_t$ , is given by:

$$G_{\rm t} = 2.3 \times 10^{-6} \, (A_{\rm p}/s_{\rm cg})$$

# 3/2-power law for diode tube

Let  $V_{\rm p}$  represent the plate voltage (in volts) in a diode tube; let  $G_{\rm d}$  represent the diode perveance. Then the *plate current*,  $I_{\rm p}$  (in amperes) is approximately given by:

$$I_{\rm p} = V_{\rm p}^{~3/2} ~G_{\rm d}$$

### 3/2-power law for triode tube

Let  $\mu$  represent the amplification factor of a triode tube; let  $V_{\rm g}$  represent the grid voltage (in volts); let  $V_{\rm p}$  represent the plate voltage (in volts); let  $G_{\rm t}$  represent the triode perveance. Then the plate current,  $I_{\rm p}$  (in amperes) is approximately given by:

$$I_{\rm p} = (\mu V_{\rm g} + V_{\rm p})^{3/2} G_{\rm t}$$

### Plate current vs perveance in triode

Let  $V_{\rm g}$  represent the grid voltage (in volts) in a triode; let  $V_{\rm p}$  represent the plate voltage (in volts); let  $G_{\rm t}$  represent the triode perveance; let  $\mu$  represent the amplification factor. Then the plate current,  $I_{\rm p}$  (in amperes) is approximately given by:

$$I_{\rm p} = ((\mu V_{\rm g} + V_{\rm p})/(\mu + 1))^{3/2} G_{\rm t}$$

### DC internal plate resistance

Let  $V_{\rm p}$  represent the DC plate-cathode voltage (in volts) in a vacuum tube; let  $I_{\rm p}$  represent the DC flowing in the plate circuit (in amperes). Then the *DC internal plate resistance*,  $R_{\rm p}$  (in ohms), is given by:

$$R_{\rm p} = V_{\rm p}/I_{\rm p}$$

# Dynamic internal plate resistance

Let  $V_{\rm p}$  represent the instantaneous plate-cathode voltage (in volts); let  $I_{\rm p}$  represent the instantaneous current flowing in the plate circuit (in amperes). Assume the control-grid voltage,  $V_{\rm g}$ , is constant. Then the *dynamic internal plate resistance*,  $R_{\rm pd}$  (in ohms), is given by:

$$R_{
m pd} = dV_{
m p}/dI_{
m p}$$

#### DC internal screen resistance

Let  $V_{\rm s}$  represent the DC screen-grid voltage (in volts) in a tetrode or pentode tube; let  $I_{\rm s}$  represent the DC flowing in the screen circuit (in amperes). Then the *DC screen resistance*,  $R_{\rm s}$  (in ohms), is given by:

$$R_{\rm s}=V_{\rm s}/I_{\rm s}$$

### Dynamic internal screen resistance

Let  $V_{\rm s}$  represent the instantaneous screen-grid voltage (in volts) in a tetrode or pentode tube; let  $I_{\rm s}$  represent the instantaneous current flowing in the screen circuit (in amperes). Then the dy-namic internal screen resistance,  $R_{\rm sd}$  (in ohms), is given by:

$$R_{\rm sd} = dV_{\rm s}/dI_{\rm s}$$

#### Transconductance of tube

Let  $V_{\rm g}$  represent the instantaneous control-grid voltage (in volts); let  $I_{\rm p}$  represent the instantaneous current flowing in the plate circuit. Assume the DC plate voltage,  $V_{\rm p}$ , is constant. Then the transconductance,  $g_{\rm m}$  (in siemens), is given by:

$$g_{\rm m} = dI_{\rm p}/dV_{\rm g}$$

### Plate amplification factor

Let  $V_{\rm p}$  represent the instantaneous plate voltage (in volts); let  $V_{\rm g}$  represent the instantaneous control-grid voltage (in volts); let  $g_{\rm m}$  represent the transconductance (in siemens); let  $R_{\rm pd}$  represent the dynamic internal plate resistance (in ohms). Assume that the plate current,  $I_{\rm p}$ , is constant. Then the plate amplification factor,  $\mu_{\rm p}$  (as a ratio), is given by either of the following formulas:

$$\mu_{
m p} = dV_{
m p}/dV_{
m g}$$
  $\mu_{
m p} = R_{
m pd} g_{
m m}$ 

# Screen amplification factor

Let  $V_{\rm s}$  represent the instantaneous screen-grid voltage (in volts) in a tetrode or pentode tube; let  $V_{\rm g}$  represent the instantaneous control-grid voltage (in volts). Assume that the screen-grid current,  $I_{\rm s}$ , is constant. Then the screen amplification factor,  $\mu_{\rm s}$  (as a ratio), is given by:

$$\mu_{\rm s} = dV_{\rm s}/dV_{\rm g}$$

### Output resistance in cathode follower

Let  $g_{\rm m}$  represent the transconductance of a tube (in siemens) connected in a cathode-follower arrangement as shown in Fig. 4.27; let  $R_{\rm k}$  represent the value of the external cathode resistor (in ohms). Then the *output resistance*,  $R_{\rm out}$  (in ohms) is given by:

$$R_{\rm out} = R_{\rm k}/(1 + g_{\rm m} R_{\rm k})$$

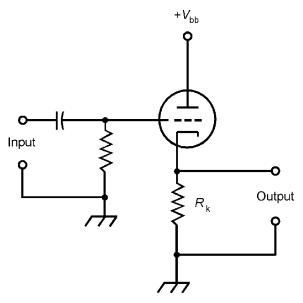
### Input capacitance of tube

Let  $C_{\rm gk}$  represent the capacitance between the control grid and the cathode (in picofarads); let  $C_{\rm gp}$  represent the capacitance between the control grid and the plate (in picofarads); let  $\mu$  represent the amplification factor (as a ratio). Then the *input capacitance*,  $C_{\rm in}$  (in picofarads), is given by:

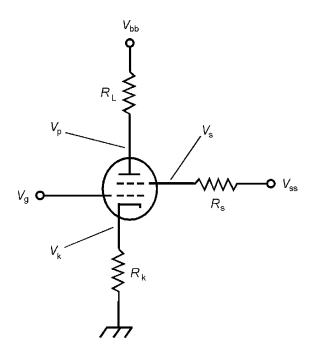
$$C_{\rm in} = C_{\rm gk} + C_{\rm gp} (\mu + 1)$$

### Required DC supply voltage for tube

Refer to Fig. 4.28. Let  $V_k$  represent the required cathode voltage (in volts); let  $R_k$  represent the value of the external cathode resistor (in ohms); let  $R_L$  represent the value of the external



**Figure 4.27** Common-plate electron-tube circuit, also known as cathode follower.



**Figure 4.28** General electron-tube circuit.

plate resistor (in ohms); let  $V_{\rm L}$  represent the voltage (in volts) across the external plate resistor; let  $I_{\rm k}$  represent the cathode current (in amperes); let  $I_{\rm p}$  represent the plate current (in amperes); let  $V_{\rm p}$  represent the required plate-cathode voltage (in volts). Then the required DC supply voltage,  $V_{\rm bb}$  (in volts), is given by either of the following two formulas:

$$V_{
m bb} = V_{
m p} + V_{
m k} + V_{
m L}$$
  $V_{
m bb} = V_{
m p} + I_{
m k} \, R_{
m k} + I_{
m p} \, R_{
m L}$ 

# DC plate-cathode voltage

Refer to Fig. 4.28. Let  $V_{\rm bb}$  represent the supply voltage (in volts); let  $V_{\rm k}$  represent the voltage (in volts) on the cathode relative to ground; let  $I_{\rm p}$  represent the plate current (in amperes); let  $R_{\rm L}$  represent the value of the external plate resistor (in ohms). Then the *DC plate-cathode voltage*,  $V_{\rm p}$ , is given by:

$$V_{\rm p} = V_{\rm bb} - (I_{\rm p} \, R_{\rm L} + V_{\rm k})$$

# DC screen voltage

Refer to Fig. 4.28; let  $V_{\rm ss}$  represent the DC screen-grid supply voltage (in volts); let  $I_{\rm s}$  represent the screen current (in am-

peres); let  $R_{\rm s}$  represent the value of the external screen-circuit resistor (in ohms). Then the *DC screen voltage*,  $V_{\rm s}$  (in volts), is given by:

$$V_{\rm s} = V_{\rm ss} - I_{\rm s} R_{\rm s}$$

#### Screen current

Refer to Fig. 4.28; let  $V_{\rm g}$  represent the DC voltage on the control grid (in volts); let  $V_{\rm s}$  represent the DC screen voltage (in volts); let G represent the perveance of the electron tube; let  $\mu_{\rm s}$  represent the screen amplification factor. Then the screen current,  $I_{\rm s}$  (in amperes), is given by:

$$I_{\rm s} = G (V_{\rm g} + V_{\rm s}/\mu_{\rm s})$$

## Required external plate resistance

Refer to Fig. 4.28. Let  $V_{\rm bb}$  represent the DC supply voltage (in volts); let  $V_{\rm k}$  represent the required cathode voltage (in volts) relative to ground; let  $V_{\rm p}$  represent the required plate-cathode voltage (in volts); let  $I_{\rm p}$  represent the required plate current (in amperes). Then the required external plate resistance,  $R_{\rm L}$  (in ohms), is given by:

$$R_{
m L} = (V_{
m bb} \, - \, (V_{
m p} \, + \, V_{
m k}))/I_{
m p}$$

# Required external cathode resistance

Refer to Fig. 4.28. Let  $V_{\rm bb}$  represent the supply voltage (in volts); let  $V_{\rm g}$  represent the grid voltage (in volts); let  $I_{\rm k}$  represent the cathode current (in amperes). Then the required external cathode resistance,  $R_{\rm k}$  (in ohms), is given by:

$$R_{\rm k} = (V_{\rm bb} - V_{\rm g})/I_{\rm k}$$

# Required external screen resistance

Refer to Fig. 4.28. Let  $V_{\rm s}$  represent the required screen voltage (in volts); let  $V_{\rm ss}$  represent the screen supply voltage (in volts); let  $I_{\rm s}$  represent the required screen current (in amperes). Then the required external screen resistance,  $R_{\rm s}$  (in ohms), is given by:

$$R_{\rm s} = (V_{\rm ss} - V_{\rm s})/I_{\rm s}$$

### Voltage amplification and gain for tube

Let  $g_{\rm m}$  represent the transconductance of an electron tube; let  $\mu$  represent the amplification factor; let  $R_{\rm p}$  represent the internal plate resistance (in ohms); let  $R_{\rm L}$  represent the value of the external plate resistor (in ohms). Then the *voltage amplification*,  $A_{\rm V}$  (as a ratio), is given by either of these formulas:

$$A_{
m V} = g_{
m m} \, R_{
m p} \, R_{
m L}/(R_{
m p} + R_{
m L})$$
 
$$A_{
m V} = \mu R_{
m L}/(R_{
m p} + R_{
m L})$$

The *voltage gain*,  $G_V$  (in decibels), is given by either of the following formulas, assuming constant impedance:

$$G_{\rm V} = 20 \, \log_{10} \, (g_{\rm m} \, R_{\rm p} \, R_{\rm L}/(R_{\rm p} \, + \, R_{\rm L}))$$
 
$$G_{\rm V} = 20 \, \log_{10} \, (\mu \rm R_{\rm L}/(R_{\rm p} \, + \, R_{\rm L}))$$

### Power amplification and gain for tube

Refer to Fig. 4.28. Let  $P_{\rm in}$  represent the input signal power (in watts) applied to the control grid of an electron tube; let  $P_{\rm out}$  represent the output signal power in the plate circuit. Then the power amplification,  $A_{\rm P}$  (as a ratio), is given by:

$$A_{\rm P} = P_{\rm out}/P_{\rm in}$$

The power gain,  $G_{\rm P}$  (in decibels), is given by:

$$G_{\rm P} = 10 \, \log_{10} \, (P_{\rm out}/P_{\rm in})$$

# Filament power demand

Let  $V_{\rm f}$  represent the effective filament voltage in an electron tube (in volts rms); let  $I_{\rm f}$  represent the effective filament current (in amperes rms); let  $R_{\rm f}$  represent the filament resistance (in ohms). Then the *filament power demand*,  $P_{\rm f}$  (in watts), is given by any of the following formulas:

$$P_{
m f} = V_{
m f} \, I_{
m f}$$
  $P_{
m f} = I_{
m f}^2 \, R_{
m f}$   $P_{
m f} = V_{
m f}^2/R_{
m f}$ 

### DC screen power

Refer to Fig. 4.28. Let  $V_{\rm s}$  represent the DC screen voltage (in volts); let  $I_{\rm s}$  represent the direct current in the screen circuit (in amperes). Then the DC screen power,  $P_{\rm s}$  (in watts), is given by:

$$P_{\mathrm{s}} = V_{\mathrm{s}} I_{\mathrm{s}}$$

### DC plate input power

Refer to Fig. 4.28. Let  $V_p$  represent the DC plate voltage (in volts); let  $I_p$  represent the direct current in the plate circuit (in amperes). Then the *DC plate input power*,  $P_{p-in}$  (in watts), is:

$$P_{\mathrm{p\text{-}in}} = V_{\mathrm{p}}\,I_{\mathrm{p}}$$

### Signal output power from tube

Refer to Fig. 4.28. Let  $V_{\rm max}$  represent the maximum instantaneous plate voltage (in volts); let  $V_{\rm min}$  represent the minimum instantaneous plate voltage (in volts); let  $I_{\rm max}$  represent the maximum instantaneous plate current (in amperes); let  $I_{\rm min}$  represent the minimum instantaneous plate current (in amperes). Then the *signal output power*,  $P_{\rm s-out}$  (in watts), is given by:

$$P_{\text{s-out}} = 0.125 \; (V_{\text{max}} \; I_{\text{max}} - \; V_{\text{max}} \; I_{\text{min}} - \; V_{\text{min}} \; I_{\text{max}} + \; V_{\text{min}} \; I_{\; \text{min}})$$

## Plate power dissipation

Refer to Fig. 4.28. Let  $P_{\text{p-in}}$  represent DC plate power input (in watts); let  $P_{\text{s-out}}$  represent signal output power (in watts). Then the plate power dissipation,  $P_{\text{p-dis}}$  (in watts), is given by:

$$P_{ ext{p-dis}} = P_{ ext{p-in}} - P_{ ext{s-out}}$$

## Plate efficiency

Refer to Fig. 4.28. Let  $P_{\text{p-in}}$  represent DC plate input power (in watts); let  $P_{\text{s-out}}$  represent signal output power (in watts). Then the plate efficiency,  $\eta_{\text{p}}$  (as a ratio), is given by:

$$\eta_{\rm p} = P_{\rm s-out}/P_{\rm p-in}$$

As a percentage, the plate efficiency  $\eta_{p\%}$  is given by:

$$\eta_{\rm p\%} = 100 \ P_{\rm s-out}/P_{\rm p-in}$$

## Input power sensitivity for tube

Refer to Fig. 4.28. Let  $V_{\rm g-in}$  represent the grid input signal voltage (in volts rms); let  $P_{\rm s-out}$  represent the signal power output (in watts). Then the *input power sensitivity*,  $S_{\rm P}$  (in watts per volt), is given by:

$$S_{
m P} = P_{
m s ext{-out}}/V_{
m g ext{-in}}$$

## **Electromagnetic Fields**

An *electromagnetic* (*EM*) *field* is generated whenever charged particles are accelerated. In most practical situations, this acceleration is alternating and periodic.

## Frequency vs wavelength

Let the frequency (in hertz) of an EM wave be represented by f; let the wavelength (in meters) be represented by  $\lambda$ ; let the speed of propagation (in meters per second) be represented by c. Then the following formula holds:

$$c = f\lambda$$

In free space, c is approximately  $2.99792 \times 10^8$  meters per second. For most practical applications this is rounded off to  $3.00 \times 10^8$  meters per second.

# Free-space wavelength

The *free-space wavelength* of an RF field depends on the frequency. In general, the higher the frequency, the shorter the free-space wavelength. Let:

 $\lambda_{ft}$  = free-space wavelength (in feet)

 $\lambda_{in}$  = free-space wavelength (in inches)

 $\lambda_m$  = free-space wavelength (in meters)

 $\lambda_{cm}$  = free-space wavelength (in centimeters)

 $f_{\text{MHz}} = \text{frequency (in megahertz)}$ 

 $f_{\text{GHz}} = \text{frequency (in gigahertz)}$ 

Then the following equations hold:

$$egin{aligned} \lambda_{
m ft} &= 984/f_{
m MHz} \ \lambda_{
m ft} &= 0.984/f_{
m GHz} \ \lambda_{
m in} &= 11.8/f_{
m GHz} \ \lambda_{
m m} &= 300/f_{
m MHz} \ \lambda_{
m m} &= 0.300/f_{
m GHz} \ \lambda_{
m cm} &= 30.0/f_{
m GHz} \end{aligned}$$

### **Angular frequency**

Let f be the frequency of an EM field (in hertz). Then the *angular frequency*,  $\omega$  (in radians per second), is given by:

$$\omega = 2\pi f \approx 6.28 f$$

The angular frequency in degrees per second is given by:

$$\omega = 360 f$$

#### Period

Let f be the frequency of an EM field (in hertz). The the period, T (in seconds), is given by:

$$T = 1/f$$

For an angular frequency  $\omega$  in radians per second:

$$T = 2\pi/\omega$$

$$T\approx 6.28/\omega$$

For an angular frequency  $\omega$  in degrees per second:

$$T = 360/\omega$$

### **RF Transmission Lines**

The following formulas apply to RF transmission lines, also called feed lines, used wireless transmitting and receiving antenna systems.

# Characteristic impedance of coaxial cable

Let  $d_1$  represent the outside diameter of the center conductor in an air-dielectric coaxial transmission line; let  $d_2$  represent the inside diameter of the shield or braid (in the same units as  $d_1$ ). Then the *characteristic impedance*,  $Z_0$ , of the line (in ohms), is given by:

$$Z_0 = 138 \log_{10} (d_2/d_1)$$

# Characteristic impedance of two-wire line

Let d represent the outside diameter of either wire in a two-wire, air-dielectric transmission line; assume both wires have the same diameter. Let s represent the spacing between the centers of the two conductors in the line; assume s is the same at all points along the line, and is specified in the same units as d. Then the characteristic impedance,  $Z_0$ , of the line (in ohms), is given by:

$$Z_0 = 276 \log_{10} (2s/d)$$

# **Velocity factor**

Let  $c_0$  represent the speed at which an EM disturbance propagates along a transmission line (in meters per second). Then the *velocity factor*, v, of the line (as a ratio), is given by:

$$v = c_0/(3.00 \times 10^8)$$

The velocity factor as a percentage is denoted  $v_{\%}$  and is given by:

$$v_{\%} = c_0/(3.00 \times 10^6)$$

Table 4.1 lists approximate velocity factors for common types of RF transmission line. The value of v is always positive, but it can never be greater than 1 (100 percent). In wire lines, v depends primarily on the nature of the dielectric separating the conductors.

TABLE 4.1	Velocity factors for RF transmission lines. These
figures are	e approximate.

General Description	Velocity Factor
Coaxial cable, solid polyethylene dielectric	0.66
Coaxial hard line, solid polyethylene dielectric	0.66
Coaxial cable, foamed polyethylene dielectric	0.75 - 0.85
Coaxial hard line, foamed polyethylene dielectric	0.75 - 0.85
Coaxial hard line, solid polyethylene disk spacers	0.85 - 0.90
TV "twin-lead" ribbon, 75-ohm	0.70 - 0.80
TV "twin-lead" ribbon, 300-ohm	0.80 - 0.90
Parallel-wire "window" ribbon	0.85 - 0.90
Parallel-wire "ladder line" with plastic spacers	0.90-0.95
Open-wire line without spacers	0.95
Single-wire line	0.95

## **Electrical wavelength**

In a medium other than free space, the wavelength depends on the frequency and also on the velocity factor (v) of the medium in which the field propagates. Let:

 $\lambda_{\rm ft}$  = electrical wavelength (in feet)

 $\lambda_{in}$  = electrical wavelength (in inches)

 $\lambda_{m} = electrical wavelength (in meters)$ 

 $\lambda_{cm}$  = electrical wavelength (in centimeters)

 $f_{\text{MHz}} = \text{frequency (in megahertz)}$ 

 $f_{\text{GHz}} = \text{frequency (in gigahertz)}$ 

Then the following equations hold:

$$egin{aligned} \lambda_{
m ft} &= 984 v/f_{
m MHz} \ \lambda_{
m ft} &= 0.984 v/f_{
m GHz} \ \lambda_{
m in} &= 11.8 v/f_{
m GHz} \ \lambda_{
m m} &= 300 v/f_{
m MHz} \ \lambda_{
m m} &= 0.300 v/f_{
m GHz} \ \lambda_{
m cm} &= 30.0 v/f_{
m GHz} \end{aligned}$$

Let  $v_{\%}$  represent the velocity factor as a percentage between 0 and 100. Then:

$$egin{aligned} \lambda_{
m ft} &= 9.84 v_{\%}/f_{
m MHz} \ \lambda_{
m ft} &= (9.84 imes 10^{-3}) v_{\%}/f_{
m GHz} \ \lambda_{
m in} &= 0.118 v_{\%}/f_{
m GHz} \ \lambda_{
m m} &= 3.00 v_{\%}/f_{
m MHz} \ \lambda_{
m m} &= (3.00 imes 10^{-3}) v_{\%}/f_{
m GHz} \ \lambda_{
m cm} &= 0.300 v_{\%}/f_{
m GHz} \end{aligned}$$

## Length of 1/4-wave matching section

The length of a quarter-wave section of transmission line, commonly used for impedance matching, depends on the frequency, and also on the velocity factor of the line. Let:

```
s_{\rm ft} = {
m section \ length \ (in \ feet)}
s_{\rm in} = {
m section \ length \ (in \ inches)}
s_{\rm m} = {
m section \ length \ (in \ meters)}
s_{\rm cm} = {
m section \ length \ (in \ centimeters)}
f_{\rm MHz} = {
m frequency \ (in \ megahertz)}
f_{\rm GHz} = {
m frequency \ (in \ gigahertz)}
v = {
m velocity \ factor \ (as \ a \ ratio \ between \ 0 \ and \ 1)}
```

Then the following equations hold:

$$s_{
m cm} = 7.50 v / f_{
m GHz}$$
  $s_{
m ft} = 246 v / f_{
m MHz}$   $s_{
m ft} = 0.246 v / f_{
m GHz}$   $s_{
m in} = 2.95 v / f_{
m GHz}$   $s_{
m m} = 75.0 v / f_{
m MHz}$   $s_{
m m} = 0.0750 v / f_{
m GHz}$ 

Let  $v_{\%}$  represent the velocity factor as a percentage between 0 and 100. Then:

$$s_{
m cm} = 0.0750 v_{\%}/f_{
m GHz}$$
  $s_{
m ft} = 2.46 v_{\%}/f_{
m MHz}$   $s_{
m ft} = (2.46 imes 10^{-3}) v_{\%}/f_{
m GHz}$   $s_{
m in} = 0.0295 v_{\%}/f_{
m GHz}$   $s_{
m m} = 0.750 v_{\%}/f_{
m MHz}$   $s_{
m m} = (7.50 imes 10^{-4}) v_{\%}/f_{
m GHz}$ 

# Characteristic impedance of 1/4-wave matching section

In an optimally designed antenna feed system, the signal input and output impedances must both be purely resistive, and the characteristic impedance of a quarter-wave matching section must be equal to the geometric mean of the input and output impedances. Let:

 $Z_0$  = characteristic impedance of matching section (in ohms)

 $Z_{\rm in} = {\rm input\ impedance\ (in\ ohms)}$ 

 $Z_{\text{out}} = \text{output impedance (in ohms)}$ 

The following formulas apply:

$$Z_0 = (Z_{
m in} \, Z_{
m out})^{1/2}$$
  $Z_{
m out} = Z_0^2/Z_{
m in}$   $Z_{
m in} = Z_0^2/Z_{
m out}$ 

If the above mentioned criteria are not met, then *standing* waves will exist along the transmission line. This is not always a serious practical concern, but in some cases it can result in degradation of system efficiency and/or physical damage to the transmission line.

### Standing wave ratio (SWR)

Suppose an RF transmission line is terminated in a load whose impedance (in ohms) is a pure resistance,  $R_{\rm load}$ . Let  $Z_0$  represent the characteristic impedance of the line (in ohms). If  $R_{\rm load} > Z_0$ , the *standing-wave ratio*, abbreviated SWR, is given by:

SWR = 
$$R_{load}/Z_0$$

If  $R_{\text{load}} < Z_0$ , then:

$$SWR = Z_0/R_{load}$$

If  $R_{\text{load}} = Z_0$ , then:

SWR = 
$$R_{load}/Z_0 = Z_0/R_{load} = 1:1 = 1$$

When a transmission line is terminated with a load whose impedance is not a pure resistance, the SWR is determined according to the maximum and minimum voltage or current in the line.

## Voltage standing wave ratio (VSWR)

Let  $V_{\rm max}$  represent the maximum RF voltage (in volts) between the conductors of a transmission line; let  $V_{\rm min}$  represent the minimum RF voltage (in volts) between the conductors of the line. Points at which  $V_{\rm max}$  and  $V_{\rm min}$  occur are separated by ½ electrical wavelength. The *voltage standing-wave ratio*, abbreviated VSWR, is given by:

$$VSWR = V_{max}/V_{min}$$

# Current standing wave ratio (ISWR)

Let  $I_{\rm max}$  represent the maximum RF current (in amperes) in a transmission line; let  $I_{\rm min}$  represent the minimum RF current in the line (in amperes). Points at which  $I_{\rm max}$  and  $I_{\rm min}$  occur are separated by  ${}^{1}\!\!/_{\!\!4}$  electrical wavelength. Current maxima normally exist at the same points on a transmission line as voltage minima; current minima normally exist at the same points as voltage maxima. The *current standing-wave ratio*, abbreviated ISWR, is given by:

$$ISWR = I_{max}/I_{min}$$

### Relation among SWR, VSWR, and ISWR

In theory, assuming zero loss in a transmission line, the following equation holds:

$$SWR = VSWR = ISWR$$

In practice, when a line has significant loss, these quantities differ slightly depending on the points where current and voltage are measured. In transmitting antenna systems, the ratios are lower toward the equipment (transmitter) end of the line, and higher toward the antenna (load) end.

#### Reflection coefficient vs SWR

Let s represent the SWR, VSWR, or ISWR measured at the antenna (load) end of a transmitting RF transmission line. Then the *reflection coefficient*, k, is given by:

$$k = (s - 1)/s$$

# Reflection coefficient vs load resistance

Suppose an RF transmission line is terminated in a load whose impedance (in ohms) is a pure resistance,  $R_{\text{load}}$ . Let  $Z_0$  represent the characteristic impedance of the line (in ohms). Then the reflection coefficient, k, is given by:

$$k = (R_{\text{load}} - Z_0)/(R_{\text{load}} + Z_0)$$

#### Loss in matched lines

Table 4.2 gives the approximate loss (in decibels per 100 feet and per 100 meters) for various types of transmission line under

TABLE 4.2A Approximate loss in decibels per 100 feet for various transmission lines under conditions of 1:1 SWR.

Line type	1 MHz	10 MHz	100 MHz
600-ohm ladder line	0.05	0.1	0.5
300-ohm TV ribbon	0.1	0.5	1.5
RG-8/U coaxial cable	0.15	0.6	2.0
RG-59/U coaxial cable	0.3	1.0	4.0
RG-58/U coaxial cable	0.3	1.4	5.0

TABLE 4.2B Approximate loss in decibels per 100 meters for various transmission lines under conditions of 1:1 SWR.

Line Type	1 MHz	10 MHz	100 MHz
600-ohm ladder line	0.16	0.33	1.6
300-ohm TV ribbon	0.33	3.3	4.9
RG-8/U coaxial cable	0.49	2.0	6.5
RG-59/U coaxial cable	1.0	3.3	13
RG-58/U coaxial cable	0.3	1.4	5.0

conditions of 1:1 SWR (a perfect impedance match between the line and the load). Dielectrics are assumed to be solid polyethylene, except for ladder line in which the dielectric is dry air with plastic spacers.

#### **SWR loss**

Figure 4.29 shows the approximate loss (in decibels) that occurs in addition to the matched-line loss in a transmission line when the SWR is not 1:1. This additional loss is called *SWR loss* and

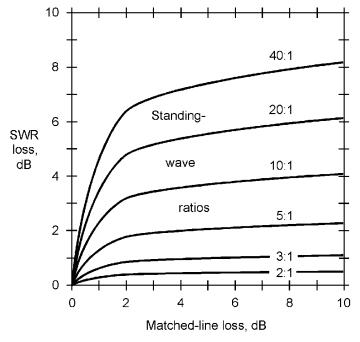


Figure 4.29 Approximate SWR loss, as a function of both the matched-line loss and the SWR at the load end of the line.

is insignificant in practical terms unless the SWR is more than 2:1. In severely mismatched, long lines at high frequencies, the SWR loss can be considerable.

#### **Antennas**

The physical size of a resonant antenna depends on the electrical wavelength, which in turn depends on the frequency.

#### **Radiation resistance**

Let  $P_{\rm rad}$  represent the power radiated from a resonant antenna (in watts); let  $I_{\rm rad}$  represent the RF current (in amperes) that would flow in a non-reactive resistor inserted at the feed point, if the use of that resistor in place of the antenna would produce the same feed-line current distribution as does the antenna. Then the  $radiation\ resistance,\ R_{\rm rad}$  (in ohms), of the resonant antenna is given by:

$$R_{\rm rad} = P_{\rm rad}/I_{\rm rad}^{2}$$

Let  $P_{\rm rad}$  represent the power radiated from a resonant antenna (in watts); let  $V_{\rm rad}$  represent the RF voltage (in volts) that would appear across a non-reactive resistor inserted at the feed point, if the use of that resistor in place of the antenna would produce the same feed-line voltage distribution as does the antenna. Then the  $radiation\ resistance,\ R_{\rm rad}$  (in ohms), of the resonant antenna is given by:

$$R_{\rm rad} = V_{\rm rad}^2 / P_{\rm rad}$$

## **Antenna efficiency**

Let  $R_{\rm rad}$  represent the radiation resistance of an antenna (in ohms); let  $R_{\rm loss}$  represent the *loss resistance* in the antenna and associated components such as loading coils, traps, ground system, etc. Then the *antenna efficiency*,  $\eta$  (as a ratio), is given by:

$$\eta = R_{\rm rad}/(R_{\rm rad} + R_{\rm loss})$$

The efficiency as a percentage,  $\eta_{\%}$  is given by:

$$\eta_{\%} = 100~R_{\rm rad}/(R_{\rm rad} + R_{\rm loss})$$

## Length of 1/2-wave dipole antenna

For a half-wave dipole antenna fed at the center, placed at least 1/4 wavelength above effective ground and constructed of common wire, let:

```
s_{\rm ft} = {
m end}-to-end length (in feet)

s_{
m in} = {
m end}-to-end length (in inches)

s_{
m m} = {
m end}-to-end length (in meters)

s_{
m cm} = {
m end}-to-end length (in centimeters)

f_{
m MHz} = {
m frequency} (in megahertz)

f_{
m GHz} = {
m frequency} (in gigahertz)
```

Then the following formulas apply:

$$s_{
m ft}pprox 468/f_{
m MHz}$$
  $s_{
m ft}pprox 0.468/f_{
m GHz}$   $s_{
m in}pprox 5.62/f_{
m GHz}$   $s_{
m m}pprox 143/f_{
m MHz}$   $s_{
m m}pprox 0.143/f_{
m GHz}$   $s_{
m cm}pprox 14.3/f_{
m GHz}$ 

For antennas constructed of metal tubing, the above values should be multiplied by approximately 0.95 (95 percent). However, the exact optimum antenna length in any given case must be determined by experimentation, because it depends on the ratio of tubing diameter to wavelength, and also on the surrounding environment.

# Height of 1/4-wave vertical antenna

For a quarter-wave vertical antenna constructed of common wire and placed over perfectly conducting ground, let:

```
h_{\rm ft} = {
m radiating	ext{-}element height (in feet)}
h_{
m in} = {
m radiating	ext{-}element height (in inches)}
```

```
\begin{split} h_{\rm m} &= {\rm radiating\text{-}element\ height\ (in\ meters)} \\ h_{\rm cm} &= {\rm radiating\text{-}element\ height\ (in\ centimeters)} \\ f_{\rm MHz} &= {\rm frequency\ (in\ megahertz)} \\ f_{\rm GHz} &= {\rm frequency\ (in\ gigahertz)} \end{split}
```

Then the following formulas apply:

$$h_{
m ft} pprox 234/f_{
m MHz}$$
  $h_{
m ft} pprox 0.234/f_{
m GHz}$   $h_{
m in} pprox 2.81/f_{
m GHz}$   $h_{
m m} pprox 71.5/f_{
m MHz}$   $h_{
m m} pprox 0.0715/f_{
m GHz}$   $h_{
m cm} pprox 7.15/f_{
m GHz}$ 

For antennas constructed of metal tubing, the above values should be multiplied by approximately 0.95 (95 percent). However, the exact optimum antenna height in any given case must be determined by experimentation, because it depends on the ratio of tubing diameter to wavelength, and also on the surrounding environment.

# Length of harmonic antenna

For a resonant harmonic antenna fed at integral multiples of ½ wavelength from either end, placed at least ¼ wavelength above effective ground and constructed of common wire, let:

```
\begin{split} s_{\rm ft} &= {\rm end\text{-}to\text{-}end\ length\ (in\ feet)} \\ s_{\rm in} &= {\rm end\text{-}to\text{-}end\ length\ (in\ inches)} \\ s_{\rm m} &= {\rm end\text{-}to\text{-}end\ length\ (in\ meters)} \\ s_{\rm cm} &= {\rm end\text{-}to\text{-}end\ length\ (in\ centimeters)} \\ f_{\rm MHz} &= {\rm frequency\ (in\ megahertz)} \\ f_{\rm GHz} &= {\rm frequency\ (in\ gigahertz)} \\ n &= {\rm harmonic\ at\ which\ antenna\ is\ operated\ (a\ positive\ integer)} \end{split}
```

Then the following formulas apply:

$$s_{
m ft} pprox 492 \ (n - 0.05)/f_{
m MHz}$$
  $s_{
m ft} pprox 0.492 \ (n - 0.05)/f_{
m GHz}$   $s_{
m in} pprox 5.90 \ (n - 0.05)/f_{
m GHz}$   $s_{
m m} pprox 150 \ (n - 0.05)/f_{
m MHz}$   $s_{
m m} pprox 0.150 \ (n - 0.05)/f_{
m GHz}$   $s_{
m cm} pprox 15.0 \ (n - 0.05)/f_{
m GHz}$ 

# Length of resonant unterminated long wire

For a resonant unterminated long wire antenna fed at either end, placed at least 1/4 wavelength above effective ground and constructed of common wire, let:

$$\begin{split} s_{\rm ft} &= \text{end-to-end length (in feet)} \\ s_{\rm in} &= \text{end-to-end length (in inches)} \\ s_{\rm m} &= \text{end-to-end length (in meters)} \\ s_{\rm cm} &= \text{end-to-end length (in centimeters)} \\ f_{\rm MHz} &= \text{frequency (in megahertz)} \\ f_{\rm GHz} &= \text{frequency (in gigahertz)} \\ n &= \text{length of wire in wavelengths} \end{split}$$

Then the following formulas apply:

$$s_{
m ft} pprox 984 \ (n - 0.025)/f_{
m MHz}$$
  $s_{
m ft} pprox 0.984 \ (n - 0.025)/f_{
m GHz}$   $s_{
m in} pprox 11.8 \ (n - 0.025)/f_{
m GHz}$   $s_{
m m} pprox 300 \ (n - 0.025)/f_{
m MHz}$   $s_{
m m} pprox 0.300 \ (n - 0.025)/f_{
m GHz}$   $s_{
m cm} pprox 30.0 \ (n - 0.025)/f_{
m GHz}$ 

## **Bridge Circuits**

A *bridge circuit* is used to determine unknown resistances, reactances, impedances, and/or frequencies. Variable components are adjusted until a condition of balance (zero output) occurs, at which time the unknown values can be calculated.

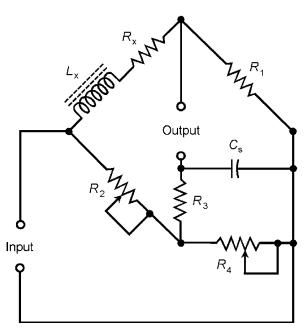
### Anderson bridge

Let  $L_{\rm x}$  and  $R_{\rm x}$  represent an unknown inductance (in henrys) and an unknown resistance (in ohms) in series. Assume they are inserted in the *Anderson bridge* configuration of Fig. 4.30, and the variable components are adjusted for balance. Let  $C_{\rm s}$  represent a precision standard capacitance (in farads). The following formulas apply:

$$L_{\rm x} = C_{\rm s} (R_3 (1 + R_2/R_4) + R_2)$$
  $R_{\rm x} = R_1 R_2/R_4$ 

### Hay bridge

Let  $L_x$  and  $R_x$  represent an unknown inductance (in henrys) and an unknown resistance (in ohms) in series. Assume they are



**Figure 4.30** Anderson bridge for determining the value of an inductance  $(L_x)$  and resistance  $(R_x)$  in series.

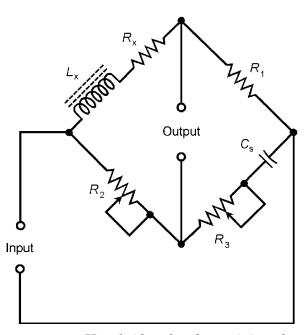
inserted in the  $Hay\ bridge$  configuration of Fig. 4.31, and the variable components are adjusted for balance. Let  $C_s$  represent a precision standard capacitance (in farads). Let f represent the frequency (in hertz). The following formulas apply:

$$L_{\rm x} = C_{\rm s} R_1 R_2$$
 
$$R_{\rm x} = (4\pi^2 f^2 C_{\rm s}^{\ 2} R_1 R_2 R_3)/(1\,+\,4\pi^2 f^2 C_{\rm s}^{\ 2} R_3^{\ 2})$$

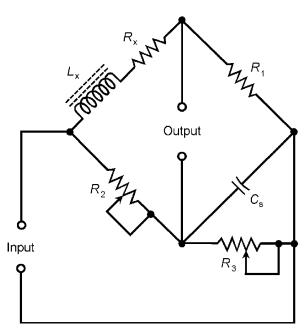
## Maxwell bridge

Let  $L_{\rm x}$  and  $R_{\rm x}$  represent an unknown inductance (in henrys) and an unknown resistance (in ohms) in series. Assume they are inserted in the *Maxwell bridge* configuration of Fig. 4.32, and the variable components are adjusted for balance. Let  $C_{\rm s}$  represent a precision standard capacitance (in farads). The following formulas apply:

$$L_{x} = C_{s}R_{1}R_{2}$$
$$R_{y} = R_{1}R_{2}/R_{3}$$



**Figure 4.31** Hay bridge for determining the value of an inductance  $(L_x)$  and resistance  $(R_x)$  in series.



**Figure 4.32** Maxwell bridge for determining the value of an inductance  $(L_x)$  and resistance  $(R_y)$  in series.

## Owen bridge

Let  $L_{\rm x}$  and  $R_{\rm x}$  represent an unknown inductance (in henrys) and an unknown resistance (in ohms) in series. Assume they are inserted in the *Owen bridge* configuration of Fig. 4.33, and the variable components are adjusted for balance. The following formulas apply:

$$L_{\rm x} = C_2 R_1 R_2$$

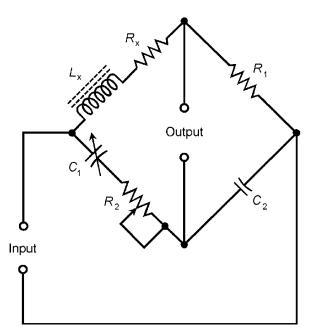
$$R_{\rm x} = R_1 C_2 / C_1$$

# Schering bridge

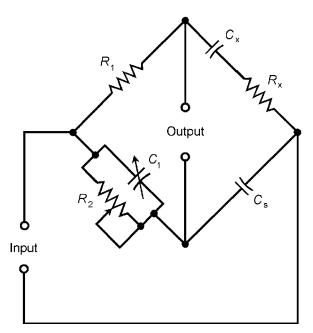
Let  $C_{\rm x}$  and  $R_{\rm x}$  represent an unknown capacitance (in farads) and an unknown resistance (in ohms) in series. Assume they are inserted in the *Schering bridge* configuration of Fig. 4.34, and the variable components are adjusted for balance. Let  $C_{\rm s}$  represent a precision standard capacitance (in farads). The following formulas apply:

$$C_{\rm x} = C_{\rm s} R_2 / R_1$$

$$R_{\rm x} = R_1 C_1 / C_{\rm s}$$



**Figure 4.33** Owen bridge for determining the value of an inductance  $(L_x)$  and resistance  $(R_x)$  in series.



**Figure 4.34** Schering bridge for determining the value of a capacitance  $(C_x)$  and resistance  $(R_x)$  in series.

### Wheatstone bridge

Let  $R_{\rm x}$  represent an unknown resistance (in ohms). Assume it is inserted in the *Wheatstone bridge* configuration of Fig. 4.35, and potentiometer  $R_2$  is adjusted for balance. The following formula applies:

$$R_{\rm x} = R_1 R_2 / R_3$$

## Wien bridge

Let the resistances (in ohms) and capacitances (in farads) of the *Wien bridge* circuit of Fig. 4.36 be related as follows:

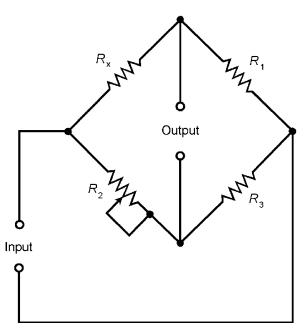
$$R_2 = 2R_1$$

$$C_1 = C_2$$

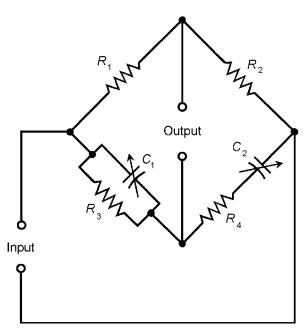
$$R_3 = R_4$$

Then the input frequency, f (in hertz), that results in zero output (balance) is given by:

$$f = 1/(2\pi R_3 C_1)$$



**Figure 4.35** Wheatstone bridge for determining the value of a resistance  $(R_{\nu})$ .



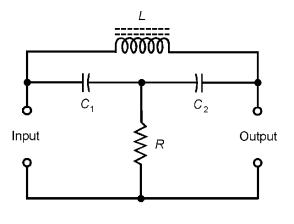
**Figure 4.36** Wien bridge for measurement of frequency.

#### **Null Networks**

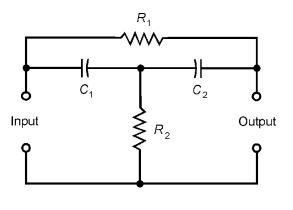
A *null network* produces zero output at a specific frequency that is determined by the values of the inductances, capacitances, and resistances in the circuit.

## LC bridged T

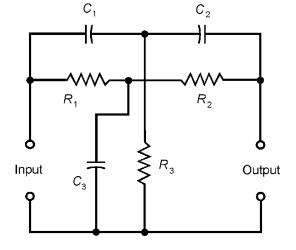
Suppose an inductance L (in henrys), capacitances  $C_1$  and  $C_2$  (in farads), and a resistance R (in ohms) are connected in the configuration shown in Fig. 4.37. Further suppose that  $C_1 = C_2$ .



**Figure 4.37** Inductance-capacitance (LC) bridged T null network.



**Figure 4.38** Resistance-capacitance (RC) bridged T null network.



**Figure 4.39** Resistance-capacitance (RC) parallel T null network.

so the network is symmetrical. Then the null frequency, f (in hertz), is given by either of the following:

$$f = 1/(\pi (2LC_1)^{1/2})$$

$$f = 1/(\pi (2LC_2)^{1/2})$$

## RC bridged T

Suppose capacitances  $C_1$  and  $C_2$  (in farads) and resistances  $R_1$  and  $R_2$  (in ohms) are connected as shown in Fig. 4.38. Further suppose  $C_1 = C_{2,}$  so the network is symmetrical. Then the null frequency, f (in hertz), is given by either of the following:

$$f = 1/(2\pi C_1(R_1R_2)^{1/2})$$

$$f = 1/(2\pi C_2(R_1R_2)^{1/2})$$

## **RC** parallel T

Suppose capacitances  $C_1$ ,  $C_2$ , and  $C_3$  (in farads) and resistances  $R_1$ ,  $R_2$ , and  $R_3$  (in ohms) are connected as shown in Fig. 4.39. Further suppose that the following hold:

$$C_3 = 2C_1 = 2C_2$$

$$R_1 = R_2 = 2R_3$$

Then the null frequency, f (in hertz), is given by:

$$f = 1/(2\pi R_1 C_1)$$

# Chapter

5

# **Physical and Chemical Data**

This chapter contains information and formulas relevant to classical physics, relativistic physics, general chemistry, and related disciplines.

#### Units

The Standard International (SI) System of Units, formerly called the Meter/Kilogram/Second (MKS) System, consists of seven fundamental quantities in nature. These are the first seven units defined below. Most other units are derived from these.

## Displacement

One *meter* (1 m) is equivalent to  $1.65076373 \times 10^6$  wavelengths in a vacuum of the radiation corresponding to the transition between the two levels of the krypton-86 atom. It was originally defined as  $10^{-7}$  of the distance from the North Geographic Pole to the equator as measured over the surface of the earth at the Greenwich Meridian. Displacement is represented in equations by the italicized lowercase letters d or s.

#### Mass

One kilogram (1 kg) is the mass of 1000 cubic centimeters (1.000  $\times$  10<sup>3</sup> cm<sup>3</sup>), or one liter, of pure liquid water at the temperature

of its greatest density (approximately 281 degrees Kelvin). Mass is represented by the italicized lowercase letter m.

#### **Time**

One *second* (1 s) is  $1/86,400 = 1.1574 \times 10^{-5}$  part of a solar day. It is also defined as the time required for a beam of visible light to propagate over a distance of  $2.99792 \times 10^8$  m in a vacuum. Time is represented in equations by the italicized lower-case letter t.

## **Temperature**

One *degree Kelvin* (1°K) is  $3.66086 \times 10^{-3}$  part of the difference between absolute zero (the absence of all heat) and the freezing point of pure water at standard atmospheric temperature and pressure. Temperature is represented in equations by the italicized uppercase letter T, and occasionally by the italicized lowercase letter t.

#### **Electric current**

One *ampere* (1 A) represents the movement of  $6.24 \times 10^{18}$  charge carriers (usually electrons) past a specific fixed point in an electrical conductor over a time span of 1 s. Current is represented in equations by the uppercase letter I, and occasionally by the italicized lowercase letter i.

## **Luminous intensity**

One *candela* (1 cd) represents the radiation from a surface area of  $1.667 \times 10^{-6}$  m<sup>2</sup> of a blackbody at the solidification temperature of pure platinum. Luminous intensity is represented in equations by the italicized uppercase letters B, F, I, or L.

# Material quantity

One *mole* (1 mol) is the number of atoms in precisely 0.012 kg of carbon-12. This is approximately  $6.022169 \times 10^{23}$ , also known as *Avogadro's number*. Material quantity is represented in equations by the italicized uppercase letter N.

#### Area

The standard unit of area is the *square meter* (sq m) or *meter squared* ( $m^2$ ). Area is represented in equations by the italicized uppercase letter A.

#### **Volume**

The standard unit of volume is the *cubic meter* (cu m) or *meter cubed* (m<sup>3</sup>). Volume is represented in equations by the italicized uppercase letter V.

### Plane angular measure

The standard unit of angular measure is the radian (rad). It is the angle subtended by an arc on a circle, whose length, as measured on the circle, is equal to the radius of the circle. Angles are represented in equations by italicized lowercase Greek letters, usually  $\phi$  (phi) or  $\theta$  (theta).

## Solid angular measure

The standard unit of solid angular measure is the *steradian* (sr). A solid angle of 1 sr is represented by a cone with its apex at the center of a sphere, intersecting the surface of the sphere in a circle such that, within the circle, the enclosed area on the sphere is equal to the square of the radius of the sphere. Solid angles are represented in equations by italicized lowercase Greek letters, usually  $\phi$  (phi) or  $\theta$  (theta).

# **Velocity**

The standard unit of linear speed is the *meter per second* (m/s). The unit of velocity requires two specifications: speed and direction. Direction is indicated in radians clockwise from geographic north on the earth's surface, and counterclockwise from the positive x axis in the coordinate xy-plane. In three dimensions, direction can be specified in rectangular, spherical, or cylindrical coordinates. Speed and velocity are represented in equations by the italicized lowercase letter v, and sometimes by the italicized lowercase letters v or v.

## **Angular velocity**

The standard unit of angular velocity is the radian per second (rad/s). Angular velocity is represented in equations by the italicized lowercase Greek letter  $\omega$  (omega).

#### Acceleration

The standard unit of acceleration is the meter per second per second (m/s/s) or meter per second squared (m/s2). Linear acceleration is represented in equations by the italicized lowercase letter a.

## Angular acceleration

The standard unit of angular acceleration is the radian per second per second (rad/s/s) or radian per second squared (rad/s<sup>2</sup>). Angular acceleration is represented in equations by the italicized lowercase Greek letter  $\alpha$  (alpha).

#### **Force**

The standard unit of force is the newton (N). It is the impetus required to cause the linear acceleration of a 1-kg mass at a rate of 1 m/s<sup>2</sup>. Force is represented in equations by the italicized uppercase letter F.

# Unit electric charge

The unit electric charge is the charge contained in a single electron. This charge is also contained in a hole (electron absence within an atom), a proton, a positron, and an anti-proton. Charge quantity in terms of unit electric charges is represented in equations by the italicized lowercase letter e.

# Electric charge quantity

The standard unit of charge quantity is the *coulomb* (C), which represents the total charge contained in  $6.24 \times 10^{18}$  electrons. Charge quantity is represented in equations by the italicized uppercase letter Q or the italicized lowercase letter q.

### **Energy**

The standard SI unit of energy is the *joule* (J). Mathematically, it is expressed in terms of unit mass multiplied by unit distance squared per unit time squared:

$$1 J = 1 kg \cdot m^2/s^2$$

Energy is represented in equations by the italicized uppercase letter E. Occasionally it is represented by the italicized uppercase H, T, or V.

#### **Electromotive force**

The standard unit of electromotive force (EMF), also called electric potential or potential difference, is the volt (V). It is equivalent to 1 J/C. Electromotive force is represented in equations by the italicized uppercase letters E or V.

#### Resistance

The standard unit of resistance is the ohm  $(\Omega)$ . It is the resistance that results in 1 A of electric current with an applied EMF of 1 V. Resistance is represented in equations by the italicized uppercase letter R, and occasionally by the italicized lowercase letter r.

# Resistivity

The standard unit of resistivity is the *ohm-meter*  $(\Omega \cdot m)$ . If a length of material measuring 1 m carries 1 A of current when a potential difference of 1 V is applied, then it has a resistivity of 1  $\Omega \cdot m$ . Resistivity is represented in equations by the italicized lowercase Greek letter  $\rho$  (rho).

#### Conductance

The standard unit of conductance is the *siemens* (S), formerly called the mho. Mathematically, conductance is the reciprocal of resistance. Conductance is represented in equations by the italicized uppercase letter G. If R is the resistance of a compo-

nent in ohms, and G is the conductance of the component in siemens, then

$$G = 1/R$$

$$R = 1/G$$

## Conductivity

The standard unit of conductivity is the *siemens per meter* (S/m). If a length of material measuring 1 m carries 1 A of current when a potential difference of 1 V is applied, then it has a conductivity of 1 S/m. Conductivity is represented in equations by the italicized lowercase Greek letter  $\sigma$  (sigma).

#### **Power**

The standard unit of power is the watt (W), equivalent to 1 J/s. Power is represented in equations by the italicized uppercase letters P or W. In electrical and electronic circuits containing no reactance, if P is the power in watts, V is the voltage in volts, I is the current in amperes, and R is the resistance in ohms, then the following holds:

$$P = VI = I^2R = V^2/R$$

#### **Period**

The standard unit of alternating-current (AC) cycle period is the second (s). This is a large unit in practice; typical signals have periods on the order of thousandths, millionths, billionths, or trillionths of a second. Period is represented in equations by the italicized uppercase letter T.

## Frequency

The standard unit of frequency is the *hertz* (Hz), formerly called the *cycle per second* (cps). This is a small unit in practice; typical signals have frequencies on the order of thousands, millions, billions, or trillions of hertz. Frequency, which is the mathematical reciprocal of period, is represented in equations by the

italicized lowercase letter f. If T is the period of a wave disturbance in seconds, then the frequency f in hertz is given by:

$$f = 1/T$$

### Capacitance

The standard unit of capacitance is the farad (F), which is equal to 1 C/V. This is a large unit in practice. In electronic circuits, most values of capacitance are on the order of millionths, billionths, or trillionths of a farad. Capacitance is represented in equations by the italicized uppercase letter C.

#### Inductance

The standard unit of inductance is the *henry* (H), which is equal to  $1 \text{ V} \cdot \text{s/A}$ . This is a large unit in practice. In electronic circuits, most values of inductance are on the order of thousandths or millionths of a henry. Inductance is represented in equations by the italicized uppercase letter L.

#### Reactance

The standard unit of reactance is the ohm  $(\Omega)$ . Reactance is represented in equations by the italicized uppercase letter X. It can be positive (inductive) and symbolized by  $X_{\rm L}$ , or negative (capacitive) and symbolized by  $X_{\rm C}$ . Reactance is dependent on frequency. Let f represent frequency in hertz, L represent inductance in henrys, and C represent capacitance in farads. Then the following formulas hold:

$$X_{
m L} = 2\pi f L$$
 
$$X_{
m C} = -1/(2\pi f C)$$

# Complex impedance

In the determination of complex impedance, there are two components: resistance (R) and reactance (X). The reactive component is multiplied by the unit imaginary number known as the j operator. Mathematically, j is equal to the positive square root of -1, so the following formulas hold:

$$j=(-1)^{1/2}$$
  $j^2=j imes j=-1$   $j^3=j^2 imes j=-1 imes j=-j$   $j^4=j^3 imes j=-j imes j=1$ 

For powers of j beyond 4, the cycle repeats, so in general, for integers n > 4:

$$j^n = j^{(n-4)}$$

Let Z represent complex impedance, R represent resistance, and X represent reactance (either inductive or capacitive). Then:

$$Z = R + jX$$

# Absolute-value impedance

Complex impedance can be represented as a vector in a rectangular coordinate plane, where resistance is plotted on the abscissa (horizontal axis) and reactance is plotted on the ordinate (vertical axis). The length of this vector is called the *absolute-value impedance*, symbolized by the italicized uppercase letter Z and expressed in ohms. This impedance is usually discussed only when jX = 0, that is, when the impedance is a pure resistance (Z = R). In the broad sense, if Z is the absolute-value impedance, then

$$Z = (R^2 + X^2)^{1/2}$$

There are, in theory, infinitely many combinations of R and X that can result in a given absolute-value impedance Z.

# Electric field strength

The standard unit of electric field strength is the *volt per meter* (V/m). An electric field of 1 V/m is represented by a potential difference of 1 V existing between two points displaced by 1 m. Electric field strength is represented in equations by the italicized uppercase letter E.

# Electromagnetic field strength

The standard unit of electromagnetic (EM) field strength is the watt per square meter (W/m²). An EM field of 1 W/m² is represented by 1 W of power impinging perpendicularly on a flat surface whose area is 1 m².

## **Electric susceptibility**

The standard unit of electric susceptibility is the *coulomb per volt-meter*, abbreviated  $C/(V \cdot m)$ . This quantity is represented in equations by the italicized lowercase Greek letter  $\eta$  (eta).

## **Permittivity**

The standard unit of permittivity is the *farad per meter* (F/m). Permittivity is represented in equations by the italicized lowercase Greek letter  $\epsilon$  (epsilon).

## **Charge-carrier mobility**

The standard unit of charge-carrier mobility, also called carrier mobility or simply mobility, is the *meter squared per volt-second*, abbreviated  $m^2/(V \cdot s)$ . Mobility is represented in equations by the italicized lowercase Greek letter  $\mu$  (mu).

# Magnetic flux

The standard unit of magnetic flux is the *weber* (Wb). This is a large unit in practice, equivalent to  $1 \text{ A} \cdot \text{H}$ , represented by a constant, direct current of 1 A flowing through a coil having an inductance of 1 H. Magnetic flux is represented in equations by the italicized uppercase Greek letter  $\Phi$  (phi).

# Magnetic flux density

The standard unit of magnetic flux density is the *tesla* (T), equivalent to 1 Wb/m<sup>2</sup>. Sometimes, magnetic flux density is spoken of in terms of the number of lines of flux per unit area; this is an imprecise terminology.

# Magnetic field intensity

The standard unit of magnetic field intensity is the *oersted* (Oe), equivalent to 79.6 A/m. Magnetic field intensity is represented in equations by the italicized uppercase letter H.

# Magnetic pole strength

The standard unit of magnetic pole strength is the *amperemeter*  $(A \cdot m)$ . Pole strength is represented in equations by the italicized lowercase letter p or uppercase P.

## Magnetomotive force

The standard unit of magnetomotive force is the *ampere-turn*, produced by a constant, direct current of 1 A flowing in a single-turn, air-core coil. Magnetomotive force is independent of the radius of the coil.

### **Classical Mechanics**

The following paragraphs summarize basic Newtonian equations relating to the motions of masses in Euclidean space.

# Displacement, velocity, and time

Let  $v_{\rm av}$  represent the average velocity of an object (in meters per second); let t represent the elapsed time (in seconds). Then the displacement s (in meters) is given by:

$$s = v_{av}t$$

If the displacement s (in meters) and the time t (in seconds) are known, then the average velocity  $v_{\rm av}$  (in meters per second) is:

$$v_{\rm av} = s/t$$

If the displacement s (in meters) and the average velocity  $v_{\rm av}$  (in meters per second) are known, then the elapsed time t (in seconds) is given by:

$$t = s/v_{\rm av}$$

## Instantaneous velocity

Let  $v_{\rm ins}$  represent the instantaneous velocity of an object (in meters per second). If  $s_{\rm ins}$  represents the instantaneous displacement (in meters) and t represents the time (in seconds), then the instantaneous velocity is given by the derivative of the instantaneous displacement with respect to time:

$$v_{\rm ins} = ds_{\rm ins}/dt$$

## Average acceleration

Let  $v_1$  represent the velocity of an object (in meters per second) at the beginning of a specified period of time of duration t (in seconds); let  $v_2$  represent the velocity of the object (in meters per second) at the end of that period. Then the average acceleration,  $a_{\rm av}$  (in meters per second squared) during the period is given by:

$$a_{\rm av} = (v_2 - v_1)/t$$

# Displacement, average acceleration, and time

Let  $a_{av}$  represent the average acceleration of an object (in meters per second squared); let t represent the elapsed time (in seconds). Then the displacement s (in meters) is given by:

$$s = (a_{\rm av}t^2)/2$$

If the displacement s (in meters) and the time t (in seconds) are known, then the average acceleration  $a_{\rm av}$  (in meters per second squared) is given by:

$$a_{\rm av} = 2s/t^2$$

If the displacement s (in meters) and the average acceleration  $a_{\rm av}$  (in meters per second squared) are known, then the elapsed time t (in seconds) is given by:

$$t = (2s/a_{ov})^{1/2}$$

#### Instantaneous acceleration

Let  $a_{\rm ins}$  represent the instantaneous acceleration of an object (in meters per second squared). If  $v_{\rm ins}$  represents the instantaneous velocity (in meters per second) and t represents the time (in seconds), then the instantaneous acceleration is given by the derivative of the instantaneous velocity with respect to time:

$$a_{\rm ins} = dv_{\rm ins}/dt$$

#### **Newton's First Law**

This law consists of two parts:

- A mass at rest will remain at rest unless acted on by an outside force
- A mass in motion will continue to move with constant velocity unless acted on by an outside force.

#### **Newton's Second Law**

Consider an object of mass m (in kilograms). Suppose this mass is acted upon by a constant outside force F (in newtons). The object will experience a constant acceleration a (in meters per second squared) equal to the ratio of the force to the mass:

$$a = F/m$$

The foregoing can be more generally stated by considering the force as a vector  $\mathbf{F}$  (in newtons in a specific direction) and the acceleration as a vector  $\mathbf{a}$  (representing a change in the velocity vector  $\mathbf{v}$ ):

$$\mathbf{a} = \mathbf{F}/m$$

The following relation derives from the above:

$$\mathbf{F} = m\mathbf{a}$$

In addition, the following relation holds when  $\mathbf{a} \neq 0$ , although this is primarily of theoretical interest:

$$m = \mathbf{F}/\mathbf{a}$$

#### **Newton's Third Law**

This law in its most familiar form states that for every action, there is an equal and opposite reaction. If  $\mathbf{F}$  represents a force vector acting on a given body, then the resultant reaction force vector  $\mathbf{G}$  is related to  $\mathbf{F}$  as follows:

$$G = -F$$

#### Law of Universal Gravitation

Let  $m_1$  and  $m_2$  represent the masses (in kilograms) of two objects  $M_1$  and  $M_2$ . Let d be the distance (in meters) separating the mass centers. Then a gravitational force vector  $\mathbf{F}$  (whose magnitude is expressed in newtons) acts on  $M_1$  in the direction of  $M_2$ , and an equal but opposite gravitational force vector  $-\mathbf{F}$  acts on  $M_2$  in the direction of  $M_1$ , such that:

$$|\mathbf{F}| = Gm_1m_2/d^2$$

where G is a number known as the *gravitational constant*, and

$$G\approx 6.673\times 10^{-11}$$

This constant is expressed in newton-meters squared per kilogram squared.

#### Coefficient of static friction

Suppose two objects,  $M_1$  and  $M_2$ , are in physical contact along a common flat surface S. Suppose there is friction caused by the contact. Let  $F_n$  represent the normal (perpendicular) force at S (in newtons) with which  $M_1$  pushes against  $M_2$ . Let  $F_m$  represent the maximum force (in newtons) that can be applied to  $M_1$  relative to  $M_2$  parallel to S, such that the two objects remain stationary with respect to each other. The *coefficient of static friction*, denoted  $\mu_s$ , is defined as follows:

$$\mu_{
m s} = F_{
m m}/F_{
m n}$$

#### Coefficient of kinetic friction

Suppose two objects,  $M_1$  and  $M_2$ , are in physical contact along a common flat surface S, and that the two objects are in relative

motion at a constant linear velocity. Suppose there is friction caused by the contact. Let  $F_{\rm n}$  represent the normal (perpendicular) force at S (in newtons) with which  $M_1$  pushes against  $M_2$ . Let  $F_{\rm f}$  represent the frictional force (in newtons) between  $M_1$  and  $M_2$  parallel to S. The *coefficient of kinetic friction*, denoted  $\mu_{\rm k}$ , is defined as follows:

$$\mu_{
m k} = F_{
m f}/F_{
m n}$$

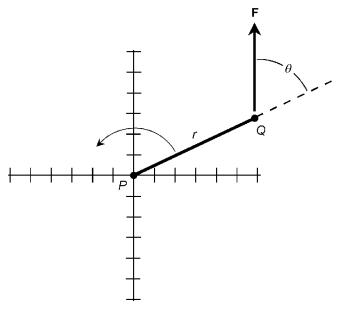
## **Torque**

Let r represent the radial distance (in meters) from a pivot point P to some point Q at which a force vector  $\mathbf{F}$  (whose magnitude is expressed in newtons) is applied, as shown in Fig. 5.1. Let  $\theta$  represent the angle (in radians) between  $\mathbf{F}$  and line segment PQ. The torque, also called the moment (denoted  $\tau$  and expressed in newton-meters) is defined as follows:

$$\tau = r|\mathbf{F}|\sin \theta$$

#### Work

Let F be a force vector (whose magnitude is expressed in newtons) that acts on an object M, causing M to be displaced by a



**Figure 5.1** Determination of torque, also known as moment, about a rotational axis.

vector  $\mathbf{s}$  (whose magnitude is expressed in meters). Let  $\theta$  be the angle between vectors  $\mathbf{F}$  and  $\mathbf{s}$ , as shown in Fig. 5.2. Then the *work* done by  $\mathbf{F}$  acting on M is denoted W, is expressed in newton-meters or joules, and is given by:

$$W = |\mathbf{F}||\mathbf{s}|\cos \theta$$

## **Potential energy**

Let m be the mass (in kilograms) of an object M. Let h be the altitude (in meters) of M above a reference level, through which M will freely fall if released. Let g be the gravitational acceleration (in meters per second squared) in which M is placed. Then the *potential energy* of M is denoted  $E_p$ , is expressed in newton-meters or joules, and is given by:

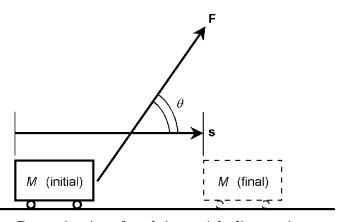
$$E_{\rm p} = gmh$$

In the earth's gravitational field at the surface,  $g \approx 9.8067$ .

## Kinetic energy

Let m be the mass (in kilograms) of an object M moving in a straight line at constant speed. Let v be the constant linear velocity (in meters per second) at which M moves. Then the kinetic energy of M is denoted  $E_{\rm k}$ , is expressed in newton-meters or joules, and is given by:

$$E_{\rm k}=mv^2/2$$



**Figure 5.2** Determination of work in straight-line motion.

## Principle of work

Let  $W_{\rm in}$  be the total work input to a machine; let  $W_{\rm out}$  be the work output from that machine in useful or intended form; let  $W_{\rm f}$  be the work required to overcome friction or loss in the machine. Further, let all these quantities be expressed in the same units (usually joules). Then the following equation holds:

$$W_{\text{out}} = W_{\text{in}} - W_{\text{f}}$$

## Displacement ratio

Let  $s_{in}$  be the displacement over which an input force moves an object M. Let s be the actual displacement of M, in the same units as  $s_{in}$ . The displacement ratio,  $R_s$ , is given by:

$$R_{\rm s} = s_{\rm in}/s$$

#### Force ratio

Let  $F_{\text{load}}$  be the force exerted on an object M by a machine. Let F be the force actually used to operate the machine, in the same units as  $F_{\text{load}}$ . The *force ratio*,  $R_{\text{F}}$ , is given by:

$$R_{\rm F} = F_{
m load}/F$$

# Efficiency of machine

Let  $W_{\text{out}}$  represent the useful work output from a machine; let  $W_{\text{in}}$  represent the useful work input (in the same units as  $W_{\text{out}}$ ). The *efficiency* of the machine, *Eff*, is:

$$Eff = W_{out}/W_{in}$$

As a percentage, the efficiency  $Eff_{\%}$  is:

$$Eff_{\%} = 100 W_{\text{out}}/W_{\text{in}}$$

The above formulas also apply for useful power output versus power input, because power is defined as work per unit time. Let  $P_{\rm out}$  represent the useful power output from a machine; let  $P_{\rm in}$  represent the useful power input (in the same units as  $P_{\rm out}$ ). The *efficiency* of the machine, *Eff*, is:

$$Eff = P_{\text{out}}/P_{\text{in}}$$

As a percentage, the efficiency  $Eff_{\%}$  is:

$$Eff_{\%} = 100 P_{\text{out}}/P_{\text{in}}$$

## Linear impulse

Let  $\mathbf{F}$  be a force (whose magnitude is expressed in newtons) applied to an object M for a length of time t (in seconds). The *linear impulse* (whose magnitude is expressed in kilogrammeters per second, or in newton-seconds) is denoted  $\mathbf{I}$  and is given by:

$$I = Ft$$

#### Linear momentum

Let m be the mass (in kilograms) of an object M. Let  $\mathbf{v}$  be the velocity (whose magnitude is expressed in meters per second). Then the *linear momentum* (whose magnitude is expressed in kilogram-meters per second) is denoted  $\mathbf{p}$  and is given by:

$$\mathbf{p} = m\mathbf{v}$$

#### **Conservation of linear momentum**

Let  $S = \{M_1, M_2, M_3, \ldots M_n\}$  be a system of objects; let their masses (in kilograms) be denoted  $m_1, m_2, m_3, \ldots m_n$ . Let the velocity of each object (the magnitudes of which are expressed in meters per second) be denoted  $\mathbf{v}_1, \mathbf{v}_2, \mathbf{v}_3, \ldots \mathbf{v}_n$  respectively. Let the net external force acting on S be denoted  $\mathbf{F}$  (whose magnitude is expressed in newtons). Let the momentum of each object (the magnitudes of which are expressed in kilogram-meters per second) be denoted  $\mathbf{p}_1, \mathbf{p}_2, \mathbf{p}_3, \ldots, \mathbf{p}_n$  respectively. Let the vector sum of the momenta of the objects in S be given by:

$$\mathbf{p} = \mathbf{p}_1 + \mathbf{p}_2 + \mathbf{p}_3 + \dots \mathbf{p}_n$$
$$= m_1 \mathbf{v}_1 + m_2 \mathbf{v}_2 + m_3 \mathbf{v}_3 + \dots + m_n \mathbf{v}_n$$

Suppose the magnitude and direction of  $\mathbf{F}$  both remain constant. Then the magnitude and direction of  $\mathbf{p}$  will both remain

constant. This holds true even if the individual momenta,  $\mathbf{p}_i$ , the individual masses,  $\mathbf{m}_i$ , and/or the individual velocities,  $\mathbf{v}_i$ , do not all remain constant.

#### Collisions and momentum

Let  $M_1$  and  $M_2$  be two separate objects having masses (in identical units)  $m_1$  and  $m_2$ , respectively. Let  $\mathbf{v}_1$  and  $\mathbf{v}_2$  be their respective velocities (whose magnitudes are expressed in identical units) before the objects collide. Let  $\mathbf{w}_1$  and  $\mathbf{w}_2$  be their respective velocities after they collide (whose magnitudes are expressed in the same units as  $\mathbf{v}_1$  and  $\mathbf{v}_2$ ). Then the following holds true:

$$m_1\mathbf{v}_1 + m_2\mathbf{v}_2 = m_1\mathbf{w}_1 + m_2\mathbf{w}_2$$

The *total system momentum* before the collision is equal to the total system momentum after the collision.

## Elastic collisions and kinetic energy

Let  $M_1$  and  $M_2$  be two separate objects having masses (in identical units)  $m_1$  and  $m_2$ , respectively. Let  $v_1$  and  $v_2$  be their respective linear speeds before the objects undergo an *elastic collision*. Let  $w_1$  and  $w_2$  be their respective linear speeds after they undergo the elastic collision (expressed in the same units as  $v_1$  and  $v_2$ ). Then the following holds true:

$$m_1 v_1^2 / 2 + m_2 v_2^2 / 2 = m_1 w_1^2 / 2 + m_2 w_2^2 / 2$$

The total system kinetic energy before the elastic collision is equal to the total system energy after the elastic collision.

# Average angular speed

Let M be an object that is rotating about a fixed axis L. Let  $\theta_1$  be the angular displacement of M (in radians, relative to some reference axis K) at an instant of time  $t_1$ , and let  $\theta_2$  be the angular displacement of M (in radians relative to K) at some later instant of time  $t_2$ , as shown in Fig. 5.3. The average angular speed (in radians per second) is denoted  $\omega_{\rm av}$ , and is given by:

$$\omega_{\rm av} = (\theta_2 - \theta_1)/(t_2 - t_1)$$

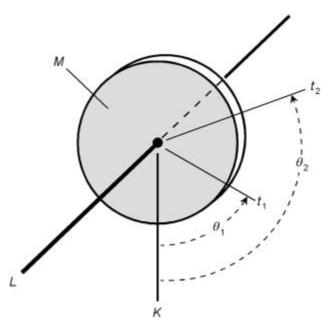


Figure 5.3 Determination of average angular speed.

## **Angular frequency**

Let M be an object that is rotating about a fixed axis L at a constant rate. Let f be the number of complete rotations that occur per second. Then the *angular frequency* (in radians per second) is denoted  $\omega$ , and is given by:

$$\omega = 2\pi f$$

# **Angular acceleration**

Let M be an object that is rotating about a fixed axis L at a rate that changes uniformly over a time interval starting at time  $t_1$  and ending at time  $t_2$  ( $t_2 - t_1$  seconds later). Let the angular speed (in radians per second) at time  $t_1$  be  $\omega_1$ , and let the angular speed at time  $t_2$  be  $\omega_2$ . Then the angular acceleration (in radians per second squared) during the time interval  $[t_1,t_2]$  is denoted  $\alpha$ , and is given by:

$$\alpha = (\omega_2 - \omega_1)/(t_2 - t_1)$$

#### Moment of inertia

Let an object M be comprised of smaller mass components  $m_1$ ,  $m_2$ ,  $m_3$ , . . . ,  $m_n$  (in kilograms). Suppose these components are

at distances  $r_1, r_2, r_3, \ldots, r_n$  respectively (in meters) from an axis L about which M rotates. The *moment of inertia* (denoted I and expressed in kilogram-meters squared) of M is given by:

$$I = m_1 r_1^2 + m_2 r_2^2 + m_3 r_3^2 + \ldots + m_n r_n^2$$

## Torque vs angular acceleration

Suppose a torque  $\tau$  (in newton-meters) acts on an object M that has a moment of inertia I (in kilogram-meters squared). Let  $\alpha$  be the angular acceleration (in radians per second squared) that results. Then the following relations hold:

$$au = I\alpha$$
 $lpha = au/I$ 

## **Angular momentum**

Suppose an object M of mass m (in kilograms) rotates about an axis L at an angular speed  $\omega$  (in radians per second). The angular momentum (in kilogram-meters squared per second) is a vector directed along L with a magnitude equal to  $I\omega$ , the product of the angular speed and the moment of inertia.

# Angular impulse

Suppose a constant torque  $\tau$  (in newton-meters) acts on an object M for a period of time  $t=t_2-t_1$  (expressed in seconds). Let I be the moment of inertia of M. Let  $\omega_1$  be the angular speed (in radians per second) of M at time  $t_1$ ; let  $\omega_2$  be the angular speed of M at some later time  $t_2$ . Then the *angular impulse* is a vector  $\mathbf{I}_{\theta}$  (whose magnitude is expressed in kilogram-second-meters squared):

$$|\mathbf{I}_{\theta}| = \tau (t_2 - t_1) = I\omega_2 - I\omega_1$$

# Conservation of angular momentum

If the net torque on an object M is zero, the angular momentum vector of M will remain constant in magnitude and constant in direction.

## Kinetic energy of rotation

Let M be an object rotating about an axis L with an angular speed  $\omega$  (in radians per second). Then the *rotational kinetic energy* (denoted  $E_{\rm kr}$  and expressed in joules) of M is given by:

$$E_{\rm kr} = I\omega^2/2$$

## Work on rotating object

Let M be an object rotating about an axis L as a result of constant torque  $\tau$  (in newton-meters). Suppose M rotates through an angle  $\theta$  (in radians). Then the *rotational work* (denoted  $W_r$  and expressed in joules) performed on M is given by:

$$W_r = \tau \theta$$

# Power on rotating object

Let M be an object rotating about an axis L as a result of constant torque  $\tau$  (in newton-meters). Suppose M rotates at an angular speed  $\omega$  (in radians per second). Then the *rotational power* (denoted  $P_{\rm r}$  and expressed in watts) performed on M is given by:

$$P_{\rm r} = \tau \omega$$

# **Centripetal acceleration**

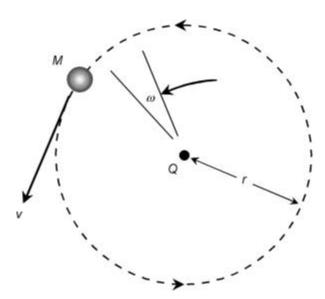
Let M be an object revolving around a central point Q at a constant rate. Let v be the tangential speed of M (in meters per second); let  $\omega$  be the angular speed (in radians per second); let r be the radius of revolution (in meters), as shown in Fig. 5.4. Then the magnitude of the *centripetal acceleration*, denoted  $a_c$  (in meters per second squared), is given by:

$$a_{\rm c} = v^2/r = \omega^2 r$$

The centripetal-acceleration vector,  $\mathbf{a}_{c}$ , is directed from M toward Q.

# Centripetal force

Let M be an object revolving around a central point Q at a constant rate. Let v be the tangential speed of M (in meters per



**Figure 5.4** Determination of centripetal acceleration.

second); let  $\omega$  be the angular speed (in radians per second); let r be the radius of revolution (in meters), and let m be the mass of M (in kilograms), as shown in Fig. 5.4. Then the magnitude of the *centripetal force*, denoted  $F_{\rm c}$  (in kilogram-meters per second squared), is given by:

$$F_{\rm c} = mv^2/r = m\omega^2 r$$

The centripetal-force vector,  $\mathbf{F}_c$ , is directed from M toward Q.

#### Hooke's Law

Let M be an object in an elastic system. Suppose M is moved from its equilibrium position so the elastic medium is stretched over a displacement s (in meters), defined such that:

s > 0 represents expansion

s < 0 represents compression

Let the stiffness of the elastic medium be expressed as a constant k (in newtons per meter). Then the magnitude of the *external force* (denoted  $F_{\rm x}$  and expressed in newtons) is given by:

$$F_{\rm x} = ks$$

The magnitude of the *restoring force* (denoted  $F_{\rm r}$  and expressed in newtons) is given by:

$$F_{\rm r} = -ks$$

The direction of the external-force vector,  $\mathbf{F}_{x}$ , is the same as the direction of the displacement of M; the direction of the restoring-force vector,  $\mathbf{F}_{r}$ , is opposite to the direction of the displacement of M.

## Elastic potential energy

Let M be an object in an elastic system. Suppose M is moved from its equilibrium position so the elastic medium is stretched over a displacement s (in meters), defined such that:

s > 0 represents expansion

s < 0 represents compression

Let the stiffness of the elastic medium be expressed as a constant k (in newtons per meter). Then the *elastic potential energy* (denoted  $E_{\rm px}$  and expressed in joules) stored in the stretched or compressed medium is given by:

$$E_{\rm px} = ks^2/2$$

Suppose M is released and allowed to oscillate as a result of the elasticity of the medium. This oscillation is known as *simple harmonic motion* (SHM). Let  $s_{inst}$  be the instantaneous displacement of M from the midpoint (the point of zero expansion or compression) at a given instant in time. Then:

$$E_{\rm px} = k s_{\rm inst}^2 / 2$$

At the midpoint of the oscillation, when  $s_{inst}$  is zero and the medium is not stretched,

$$E_{\rm px}=0$$

# Elastic kinetic energy

Let M be an object in an elastic system. Suppose M is moved from its equilibrium position so the elastic medium is stretched over a displacement s (in meters), defined such that:

s > 0 represents expansion

s < 0 represents compression

Let the stiffness of the elastic medium be expressed as a constant k (in newtons per meter). Suppose M is released and allowed to oscillate in SHM as a result of the elasticity of the medium. Let  $v_{\rm inst}$  be the instantaneous speed of M at some point in the oscillation (in meters per second). Let v be the maximum speed attained by M during the oscillation. The *elastic kinetic energy* (denoted  $E_{\rm kx}$  and expressed in joules) manifested by M at any given instant of time is given by:

$$E_{\rm kx} = k v_{\rm inst}^2 / 2$$

At the midpoint of the oscillation, when  $v_{\text{inst}} = v$  and the medium is not stretched,

$$E_{\rm kx} = kv^2/2 = ks^2/2$$

At either endpoint of the oscillation, when  $v_{\text{inst}}$  is zero and the medium is fully expanded or compressed:

$$E_{\rm kx} = 0$$

# Elastic kinetic vs potential energy in SHM

Refer to the preceding two paragraphs. At all times in an oscillating system that exhibits SHM such as that described, the combined total of the elastic kinetic energy manifested by M and the elastic potential energy stored in M is constant:

$$E_{\rm px} + E_{\rm kx}$$
$$= ks_{\rm inst}^2/2 + kv_{\rm inst}^2/2$$

### Period of oscillation in SHM

Let M be an object of mass m (in kilograms) in an elastic system. Suppose M is moved from its equilibrium position as described in the preceding paragraphs, causing M to oscillate in SHM. Let the stiffness of the elastic medium be expressed as a constant k (in newtons per meter). Then the *period of oscillation* (denoted T and expressed in seconds) is given by:

$$T = 2\pi (m/k)^{1/2}$$

# Instantaneous speed in SHM

Let M be an object in an elastic system. Suppose M is moved from its equilibrium position so the elastic medium is stretched over a displacement s (in meters), defined such that:

s > 0 represents expansion

s < 0 represents compression

Let the stiffness of the elastic medium be expressed as a constant k (in newtons per meter). Suppose M is released and allowed to oscillate in SHM as a result of the elasticity of the medium. Let  $s_{\rm inst}$  be the instantaneous displacement of M from the midpoint (the point of zero expansion or compression) at a given instant in time. Let  $v_{\rm inst}$  be the *instantaneous speed* of M at some point in the oscillation (in meters per second). Then:

$$v_{\rm inst} = (ks^2 - ks_{\rm inst}^2)/m)^{1/2}$$

#### Instantaneous acceleration in SHM

Let M be an object in an elastic system. Suppose M is moved from its equilibrium position so the elastic medium is stretched over displacement s (in meters) such that:

s>0 represents expansion

s < 0 represents compression

Let the stiffness of the elastic medium be expressed as a constant k (in newtons per meter). Suppose M is released and al-

lowed to oscillate in SHM as a result of the elasticity of the medium. Let  $s_{\rm inst}$  be the instantaneous displacement of M from the midpoint (the point of zero expansion or compression) at a given instant in time. Let  $a_{\rm inst}$  be the *instantaneous acceleration* of M (in meters per second squared). Then

$$a_{
m inst} = -k s_{
m inst}/m$$
 
$$= -4 \pi^2 s_{
m inst}/T^2$$

## Period of oscillation for pendulum

Let M be a mass that is hung from a rigid wire and allowed to swing over a small arc as a simple pendulum. Let s be the length of the wire (in meters); let g represent the gravitational acceleration (approximately 9.8067 meters per second squared at the earth's surface). Then the approximate period of oscillation for M (denoted T and expressed in seconds) is given by:

$$T = 2\pi (s/g)^{1/2}$$

# Mass density

Let M be an object whose mass is m (in kilograms). Let V be the volume of M (in cubic meters). Then the  $mass\ density$  of M (denoted  $\rho$  and expressed in kilograms per meter cubed) is given by:

$$\rho = m/V$$

# Specific gravity for solid

Let M be an object whose mass is m (in kilograms). Let V be the volume of M (in liters). Then the *specific gravity* of M (denoted sp gr) is given by:

$$\operatorname{sp} \operatorname{gr} = m/V$$

# Specific gravity for liquid

Let L be a sample of liquid whose mass is m (in kilograms). Let V be the volume of L (in liters). Then the *specific gravity* of L (denoted sp gr) is given by:

$$sp gr = m/V$$

## Specific gravity for gas

Let G be a sample of gas whose mass is m (in grams). Let V be the volume of G (in liters). Then the *specific gravity* of G (denoted sp gr) is given by:

$$sp gr = 0.7735m/V$$

#### **Pressure**

Let M be an object whose surface area is A (in square meters). Let F be a compressive force (in newtons) directed perpendicular to the surface of M at all points. Then the *pressure* (denoted P and expressed in pascals) on M is given by:

$$P = F/A$$

#### **Stress**

Let M be a solid object. Let A be the area (in square meters) of a cross section S of M. Let F be a force (in newtons) applied over S. Then the *stress* (denoted  $\sigma$  and expressed in pascals) on M is given by:

$$\sigma = F/A$$

#### Strain

Let X be a specified linear dimensional measure (in meters) of an object M with no force applied. Let  $X_F$  be the measure of the same linear dimension (in meters) with a force F (in newtons) applied. Then the strain (denoted  $\varepsilon$ ) on M is given by:

$$\varepsilon = |X_{\rm F} - X|/X$$

# Modulus of elasticity

Let  $\sigma$  be the stress (in pascals) on an object M; let  $\varepsilon$  be the strain on M. Then the *modulus of elasticity* (expressed in pascals and denoted Y) is given by:

$$Y = \sigma/\varepsilon$$

This quantity is also known as *Young's modulus*. In general, low values of *Y* represent flexible or highly elastic substances; high

values of Y represent comparatively inflexible or rigid substances.

# Fluidics and Thermodynamics

This section deals with the behavior of fluids, gases, heat, thermal expansion and contraction, and entropy.

# Hydrostatic pressure

Let C be a column of fluid whose mass density (in kilograms per meter cubed, or grams per liter) is  $\rho$ , and whose height (in meters) is h. Let g represent the gravitational acceleration (approximately 9.8067 meters per second squared at the earth's surface). Then the *hydrostatic pressure* (denoted P and expressed in pascals) at the bottom of C is given by:

$$P = \rho hg$$

## **Archimedes' Principle**

Let M be an object of density  $\rho_{\rm M}$  completely immersed in a fluid having density  $\rho$  (in kilograms per meter cubed). Let V be the volume of M (in cubic meters). Let g be the gravitational acceleration (g  $\approx$  9.8067 meters per second squared at the earth's surface). The *buoyant force* vector,  $\mathbf{F}_{\rm B}$ , is directed upward with magnitude (in newtons) given by:

$$|\mathbf{F}_{\mathrm{B}}| = \rho \mathrm{Vg} - \rho_{\mathrm{M}} \mathrm{Vg}$$

When an object is partially immersed in fluid, the buoyant force vector is directed upward, and has a magnitude equal to the weight of the fluid displaced.

# Pascal's Principle

When the pressure changes on a parcel of confined fluid or gas, then the pressure on every other parcel of the same confined fluid or gas changes to the same extent.

#### Fluid flow rate

Suppose a fluid C passes along a pipe. Let s be the average speed of C relative to the pipe (in meters per second); let A be

the cross-sectional area of the pipe (in meters squared). The fluid flow rate (denoted J and expressed in meters cubed per second) is:

$$J = As$$

## Continuity principle

Suppose a non-compressible fluid C passes along a pipe. Let  $s_1$  be the speed of C relative to the pipe (in meters per second) at some point  $P_1$  along the length of the pipe; let  $A_1$  be the cross-sectional area of the pipe (in meters squared) at  $P_1$ . Let  $s_2$  be the speed of C relative to the pipe (in meters per second) at some point  $P_2$  along the length of the pipe; let  $A_2$  be the cross-sectional area of the pipe (in meters squared) at  $P_2$ . Then the following equation holds:

$$A_1 s_1 = A_2 s_2 = J$$

That is, the flow rate (denoted J and expressed in meters cubed per second) of a non-compressible fluid moving through a pipe is the same at all points along the pipe.

The so-called *continuity principle* can also be stated as follows:

$$A_1/A_2 = s_2/s_1$$

That is, the speed of a noncompressible fluid flowing through a pipe at a given point is inversely proportional to the cross-sectional area of the pipe at that point.

#### Shear stress

Let M be an object having the shape of a rectangular prism. Suppose that a force F (in newtons) acts in one direction on one face of M whose area (in square meters) is A. Suppose the same force F acts in the opposite direction on the opposite face of M, whose area is also A. Suppose the application of these forces does not change the volume of M relative to its volume with no forces applied. The *shear stress* (denoted  $\sigma_s$  and expressed in pascals) is given by:

$$\sigma_{\rm s} = F/A$$

### Shear strain

Let M, F, and A be defined as in the preceding paragraph. Let s be the shearing displacement (in meters); let d be the distance (in meters) between the opposite faces to which the opposing forces F are applied. The *shear strain* (denoted  $\epsilon_s$ ) is given by:

$$\varepsilon_{\rm s} = s/d$$

#### Shear rate

Let M, F, and A be defined as in the preceding paragraphs. Let s be the shearing displacement (in meters); let d be the distance (in meters) between the opposite faces to which the opposing forces F are applied. The *shear rate* is defined as the rate of change of shear strain. Let t represent time (in seconds) and the shear rate (per second) be denoted  $R_s$ . Then:

$$R_{\rm s} = d\varepsilon_{\rm s}/dt$$

#### Shear modulus

Let M, F, A, s, and d be defined as in the preceding two paragraphs. The *shear modulus* (denoted  $S_s$  and expressed in pascals) is the ratio of the shear stress to the shear strain, and is given by:

$$S_s = \sigma_s/\varepsilon_s = (Fd)/(As)$$

# Fluid viscosity

Let  $\sigma_{\rm s}$  be the shear stress of a fluid C (in pascals); let  $R_{\rm s}$  be the shear rate of C (per second). Then the *fluid viscosity* (denoted  $\eta$  and expressed in pascal-seconds) of C is given by:

$$\eta = \sigma_{\rm s}/R_{\rm s}$$

# Reynolds number for fluids

Let  $\eta$  be the viscosity (in pascal-seconds) of a fluid C flowing through a pipe. Let  $\rho$  be the density of C (in kilograms per meter cubed, or grams per liter). Let s be the speed (in meters per second) at which C flows through the pipe whose radius is r (in

meters). Then the Reynolds number, denoted  $N_{\rm R}$ , of C is defined as:

$$N_{\rm R} = 2\rho sr/\eta$$

#### Poiseuille's Law for fluids

Let  $\eta$  be the viscosity (in pascal-seconds) of a fluid C flowing through a pipe. Let  $P_{\rm in}$  be the pressure (in pascals) on C at the input end of the pipe; let  $P_{\rm out}$  be the pressure (in pascals) on C at the output end of the pipe. Let m be the length of the pipe (in meters); let r be the radius of the pipe (in meters). Then the fluid flow rate (denoted J and expressed in meters cubed per second) is given by:

$$J = \pi r^4 (P_{\rm in} - P_{\rm out})/(8\eta m)$$

#### Bernoulli's Law for fluids

Suppose a non-compressible, non-viscous fluid C flows at a steady rate J (in meters cubed per second) along a path or through a pipe. Consider two points  $X_1$  and  $X_2$ , at heights  $h_1$  and  $h_2$  (in meters) respectively above a specified reference level. Let  $s_1$  and  $s_2$  be the fluid speeds (in meters per second) at  $X_1$  and  $X_2$  respectively. Let  $\rho$  be the fluid density (in kilograms per meter cubed, or grams per liter) at  $X_1$  and  $X_2$ ; this parameter does not change because C is incompressible. Let  $P_1$  and  $P_2$  be the fluid pressures (in pascals) at  $X_1$  and  $X_2$  respectively. Let g be the gravitational acceleration. Then the following equation holds:

$$P_1 + s_1^2 \rho / 2 + h_1 g \rho = P_2 + s_2^2 \rho / 2 + h_2 g \rho$$

In the earth's gravitational field at the surface,  $g \approx 9.8067$ .

#### Torricelli's Law for fluids

Suppose a volume of a non-compressible, non-viscous fluid C is held by a stationary container open at the top. Suppose there is a hole in the tank at a distance a (in meters) below the surface of the liquid. Let s be the speed (in meters per second) at which C flows out of the hole as a result of the effects of gravitational

acceleration *g* (in meters per second squared). Then the following equation holds:

$$s = (2ga)^{1/2}$$

In the earth's gravitational field at the surface,  $g \approx 9.8067$ .

## Linear thermal expansion

Let  $T_1$  be the initial temperature (in degrees Kelvin) of a solid object M; let  $T_2$  be the final temperature (in degrees Kelvin). Let  $s_1$  be the initial measure of a specific linear dimension of M (in meters); let  $s_2$  be the final measure of the same linear dimension (in meters). Then the following approximation holds:

$$s_2 - s_1 \approx \alpha s_1 (T_2 - T_1)$$

where  $\alpha$  is a dimensionless constant known as the *coefficient of linear expansion* for the substance comprising M.

## Area thermal expansion

Let  $T_1$  be the initial temperature (in degrees Kelvin) of a solid object M; let  $T_2$  be the final temperature (in degrees Kelvin). Let  $A_1$  be the initial area of a specific cross section of M (in meters squared); let  $A_2$  be the final area of the same cross section (in meters squared). Then the following approximation holds:

$$A_2 - A_1 \approx \beta A_1 (T_2 - T_1)$$

where  $\beta$  is a dimensionless constant known as the *coefficient of* area expansion for the substance comprising M.

# Volume thermal expansion

Let  $T_1$  be the initial temperature (in degrees Kelvin) of a solid object M; let  $T_2$  be the final temperature (in degrees Kelvin). Let  $V_1$  be the initial volume of M (in meters cubed); let  $V_2$  be the final volume of M (in meters cubed). Then the following approximation holds:

$$V_2 - V_1 \approx \gamma V_1 (T_2 - T_1)$$

where  $\gamma$  is a dimensionless constant known as the *coefficient of* volume expansion for the substance comprising M.

## Isotropic substance

Let M be a solid object that expands to the same extent in all linear dimensions when the temperature increases. Then the solid substance comprising M is called *isotropic*. Let  $\alpha$  be the coefficient of linear expansion, let  $\beta$  be the coefficient of area expansion, and let  $\gamma$  be the coefficient of volume expansion for an isotropic solid. Then the following approximations hold:

$$\beta \approx 2\alpha$$

$$\gamma \approx 3\alpha$$

# STP for a gas

For a substance in the gaseous state, *standard temperature and pressure* (STP) are defined as follows, in degrees Kelvin and pascals respectively:

$$T_0 = 273.15$$

$$P_0 = 1.013 \times 10^5$$

This corresponds to one atmosphere at the freezing point of pure water.

#### **Ideal Gas Law**

Suppose a quantity N (in moles) of a gas C is confined to a container having volume V (in meters cubed). Let P be the pressure of the gas (in pascals); let T be the absolute temperature (in degrees Kelvin). Suppose the following relation holds under conditions of varying pressure, temperature, and volume:

$$P = R_0 NT/V$$

where  $R_0 \approx 8.3145$ . If this property holds for C, then C is considered an *ideal gas*. The value  $R_0 \approx 8.3145$  is known as the

*ideal gas constant*, and is expressed in joules per mole degree Kelvin.

This law is sometimes expressed in another way. Suppose a confined volume of a gas C undergoes compression or expansion. Let  $P_1$  represent the initial pressure of C (in pascals); let  $T_1$  represent the initial temperature (in degrees Kelvin); let  $V_1$  represent the initial volume (in meters cubed). Let  $P_2$  represent the final pressure (in pascals); let  $T_2$  represent the final temperature (in degrees Kelvin); let  $V_2$  represent the final volume (in meters cubed). Then C is an ideal gas if and only if the following equation holds:

$$P_1 V_1 / T_1 = P_2 V_2 / T_2$$

#### **Dalton's Law**

Let C be a mixture of ideal, non-reactive gases  $C_1, C_2, C_3, \ldots$ ,  $C_n$ , occupying a container of volume V (in meters cubed). Let P be the pressure (in pascals) exerted by C; let  $P_1, P_2, P_3, \ldots, P_n$  be the *partial pressures* (in pascals) exerted by  $C_1, C_2, C_3, \ldots$ , and  $C_n$  respectively. Then the following equation holds:

$$P = P_1 + P_2 + P_3 + \ldots + P_n$$

#### Mass of atom

Let M be the *atomic mass* of a chemical element. Let m be the mass (in kilograms) of an individual atom of that element. Then the following equation holds:

$$m = M/N$$

where N is a constant known as Avogadro's number, expressed in particles per mole:

$$N \approx 6.022169 \times 10^{23}$$

#### Mass of molecule

Let M be the *molecular mass* of a chemical compound. Let m be the mass (in kilograms) of an individual atom of that compound. Then the following equation holds:

$$m = M/N$$

# Average translational kinetic energy of gas particle

Let T be the absolute temperature (in degrees Kelvin) of a gas. The *average translational kinetic energy* (denoted  $E_{\rm kt-av}$  and expressed in joules) of an atom or molecule in that gas is given by:

$$E_{\rm kt-av} = 3kT/2$$

where k is  $Boltzmann's \ constant$ , expressed in joules per degree Kelvin:

$$k \approx 1.3807 \times 10^{-23}$$

# Root-mean-square (rms) speed of gas particle

Let m be the mass (in kilograms) of an atom or molecule in a gas. Let T be the absolute temperature (in degrees Kelvin). Let k be Boltzmann's constant, as defined in the preceding paragraph. The root-mean-square speed (denoted  $v_{rms}$  and expressed in meters per second) of the particle is given by:

$$v_{\rm rms} = (3kT/m)^{1/2}$$

# Length of mean free path (mfp) for gas particle

Suppose an ideal gas is confined to a chamber of volume V (in meters cubed). Let N be the number of gas particles in the enclosure. Suppose each atom or molecule undergoes numerous, repeated collisions with other atoms or molecules of the same ideal gas. Further suppose that all the particles are perfect spheres with identical radius r (in meters). The length of the mean free path for each particle (denoted  $L_{\rm mfp}$  and expressed in meters) is given by:

$$L_{\rm mfp} = V/((32\pi^2)^{1/2}r^2N)$$

# Specific heat capacity

Suppose a sample X of a substance has mass m (in kilograms). Let  $T_1$  be the temperature (in degrees Kelvin) of X before the application of an amount q (in joules) of heat energy. Let  $T_2$  be

the temperature (in degrees Kelvin) of X following the application of the heat energy. The *specific heat capacity* (denoted c and expressed in joules per kilogram degree Kelvin) of X is given by:

$$c = q/(mT_2 - mT_1)$$

# Heat gain

Suppose a sample X of a substance has mass m (in kilograms) and a specific heat capacity c (in joules per kilogram degree Kelvin). Let  $T_1$  be the initial temperature (in degrees Kelvin) of X; let  $T_2$  be the final temperature (in degrees Kelvin) of X. Suppose  $T_2 > T_1$  (that is, X heats up), and the state of X (solid, liquid, or gas) remains the same. Then the *heat gain* (denoted  $q_+$  and expressed in joules) of X is given by:

$$q_+ = mcT_2 - mcT_1$$

#### **Heat loss**

Suppose a sample X of a substance has mass m (in kilograms) and a specific heat capacity c (in joules per kilogram degree Kelvin). Let  $T_1$  be the initial temperature (in degrees Kelvin) of X; let  $T_2$  be the final temperature (in degrees Kelvin) of X. Suppose  $T_2 < T_1$  (that is, X cools down), and the state of X (solid, liquid, or gas) remains the same. Then the  $heat\ loss$  (denoted  $q_-$  and expressed in joules) of X is given by:

$$q_{-} = mcT_{1} - mcT_{2}$$

# **Emissivity**

Let M be an object whose surface area (in meters squared) is A. Let  $M_{\rm b}$  be a blackbody of identical proportions and surface area to M. Let T be the absolute temperature (in degrees Kelvin) of both M and  $M_{\rm b}$ . Suppose  $M_{\rm b}$  emits energy  $E_{\rm b}$  (in joules) while M emits energy E (also in joules). Then the *emissivity* (denoted  $\varepsilon$ , a dimensionless quantity) of M is given by:

$$\varepsilon = E/E_{\rm b}$$

Emissivity can also be expressed in terms of power. Suppose

 $M_{\rm b}$  emits power  $P_{\rm b}$  (in watts) while M emits power P (also in watts). Then:

$$\varepsilon = P/P_{\rm h}$$

Emissivity is sometimes expressed as a percentage  $\varepsilon_{\%}$  rather than as a ratio. For energy and power, respectively, the following equations apply:

$$\varepsilon_{\%} = 100E/E_{\rm b}$$

$$\varepsilon_{\%} = 100P/P_{\rm b}$$

# Power radiated by surface

Let M be an object with surface area A (in meters squared). Let T be the temperature of M (in degrees Kelvin); let  $\epsilon$  be the emissivity (expressed as a ratio) of M. Let P be the power (in watts) radiated by M. Then the following equation holds:

$$P = T^4 \sigma \varepsilon A$$

where  $\sigma$  represents the *Stefan-Boltzmann constant*, expressed in watts per meter squared degree Kelvin to the fourth power:

$$\sigma \approx 5.6697 \times 10^{-8}$$

# First Law of Thermodynamics

Let X be a physical system such as a machine. Suppose X absorbs or accepts a quantity of heat input energy E (in joules). Let  $E_{\rm w}$  represent the work energy (in joules) expended by X in the desired form; let  $E_{\rm int}$  represent the increased internal energy (in joules) of X resulting from the input energy E. Then the following equation holds:

$$E = E_{\rm w} + E_{\rm int}$$

Stated another way, the useful work energy expended by a physical system is always equal to the difference between the input energy and the increased internal energy:

$$E_{\mathrm{w}} = E - E_{\mathrm{int}}$$

# **Entropy gain**

Let X be a system whose temperature (in degrees Kelvin) is T. Suppose an amount  $q_+$  of heat energy (in joules) is introduced into X. Then the *entropy gain* (denoted  $S_+$  and expressed in joules per degree Kelvin) is given by:

$$S_{\perp} = q_{\perp}/T$$

# **Entropy loss**

Let X be a system whose temperature (in degrees Kelvin) is T. Suppose an amount  $q_-$  of heat energy (in joules) leaves X. Then the *entropy loss* (denoted  $S_-$  and expressed in joules per degree Kelvin) is given by:

$$S_{-} = q_{-}/T$$

## **Second Law of Thermodynamics**

This law can be stated in three parts.

- Let  $M_1$  and  $M_2$  be objects having absolute temperatures  $T_1$  and  $T_2$ . If  $T_1 > T_2$ , then heat energy can spontaneously flow from  $T_1$  to  $T_2$ , but not from  $T_2$  to  $T_1$ . If  $T_1 < T_2$ , then heat energy can spontaneously flow from  $T_2$  to  $T_1$ , but not from  $T_1$  to  $T_2$ .
- The efficiency of a continuously cycling heat engine is always less than 100 percent. Let E represent the heat energy input to the engine; let  $E_{\rm w}$  represent the useful work energy output. Then  $E_{\rm w} < E$ .
- When a system changes spontaneously, its entropy cannot decrease.

A corollary to this law is the fact that if there are several different ways in which a system can exist, the most probable state is the state in which the entropy is greatest, and the least probable state is the state in which the entropy is smallest.

# **Waves and Optics**

This section deals with the physics of wave motion, interference, refraction, reflection, and diffraction.

# Wavelength/frequency/speed

Let  $\lambda$  denote the wavelength (in meters) of a wave disturbance. Let f denote the frequency (in hertz); let c be the speed (in meters per second) at which the disturbance propagates. Then the following relations hold:

$$c = f\lambda$$
$$f = c/\lambda$$
$$\lambda = c/f$$

Engineers generally use the italicized lowercase English letter f to represent frequency; physicists more often use the italicized lowercase Greek  $\nu$  (nu).

# Wavelength/period/speed

Let  $\lambda$  denote the wavelength (in meters) of a wave disturbance. Let T denote the period (in seconds); let c be the speed (in meters per second) at which the disturbance propagates. Then the following relations hold:

$$\lambda = cT$$

$$c = \lambda/T$$

$$T = \lambda/c$$

#### Resonance

Suppose a wire, waveguide, antenna element, or cavity M has length L (in meters). Suppose a disturbance propagates along or through M at a speed c (in meters per second). Let f be the frequency (in hertz) of the disturbance. Let T be the period (in seconds). Let  $\lambda$  be the wavelength of the disturbance (in meters).

Let n be any positive integer. Then M will exhibit resonance if and only if the following relations hold:

$$\lambda = 2L/n$$

$$f = nc/(2L)$$

$$T = 2L/(nc)$$

## Speed of acoustic waves in ideal gas

Let C be an ideal gas whose atomic or molecular mass is M. Suppose the absolute temperature (in degrees Kelvin) is T. Let  $c_{\rm p}$  represent the specific heat capacity (in joules per kilogram degree Kelvin) of C at constant pressure; let  $c_{\rm v}$  represent the specific heat capacity of C at constant volume. Let  $R_0$  represent the ideal gas constant (approximately 8.3145 joules per mole degree Kelvin). Then the *speed of acoustic waves* in C (denoted v and expressed in meters per second) is given by:

$$v = (c_{\rm p} R_0 T / (c_{\rm v} M))^{1/2}$$

# Speed of acoustic waves versus temperature

Let C be an ideal gas. Let  $T_1$  be the initial temperature of C (in degrees Kelvin); let  $T_2$  be the temperature (in degrees Kelvin) after heating or cooling. Let  $v_1$  be the speed (in meters per second) of acoustic waves in C at temperature  $T_1$ ; let  $v_2$  be the speed (in meters per second) of acoustic waves in C at temperature  $T_2$ . The following relation holds:

$$v_2^2/v_1^2 = T_2/T_1$$

This can also be expressed as a statement that the speed of acoustic-wave propagation in an ideal gas is proportional to the square root of the absolute temperature:

$$v_2/v_1 = (T_2/T_1)^{1/2}$$

# Acoustic wave intensity

Suppose an acoustic wave disturbance propagates through an ideal gas C at speed v (in meters per second). Let  $\rho$  be the den-

sity of C (in grams per liter or kilograms per meter cubed); let d be the maximum displacement (in meters) of the atoms or molecules in the gas caused by the acoustic disturbance. Let f be the frequency (in hertz) of the wave disturbance. Then the acoustic wave intensity (denoted I and expressed in watts per meter squared) is given by:

$$I = 2\rho v (\pi f d)^2$$

## Threshold of audibility

The threshold of audibility is the minimum acoustic wave intensity that can be detected by the average human listener when the listener is anticipating the sound. By convention, this is denoted  $I_0$  and is defined as  $1.000 \times 10^{-12}$  watt per meter squared, or 1.000 picowatt per meter squared.

#### Loudness

Let I be the intensity of an acoustic disturbance (in picowatts per meter squared). The *loudness*, also called the *volume*, of the sound (denoted  $\beta$  and expressed in decibels) is given by:

$$\beta = 10 \log_{10} I$$

When *I* is expressed in microwatts per meter squared:

$$\beta = 60 + 10 \log_{10} I$$

When *I* is expressed in milliwatts per meter squared:

$$\beta = 90 + 10 \log_{10} I$$

When I is expressed in watts per meter squared:

$$\beta = 120 + 10 \log_{10} I$$

# Doppler effect for acoustic waves

Let v be the speed (in meters per second) of acoustic waves in a medium C. Let L be a line at rest in C. Suppose that a sound source, S, and an observer, O, both move along L in such a way that they approach one another, and both move in opposite directions relative to C. Let  $s_s$  be the speed of the acoustic wave

source (in meters per second) relative to C; let  $s_o$  be the speed of the observer (in meters per second) relative to C. Let  $f_s$  be the frequency (in hertz) of the sound emitted by S. Then the frequency  $f_o$  (in hertz) of the acoustic disturbance perceived by O is given by:

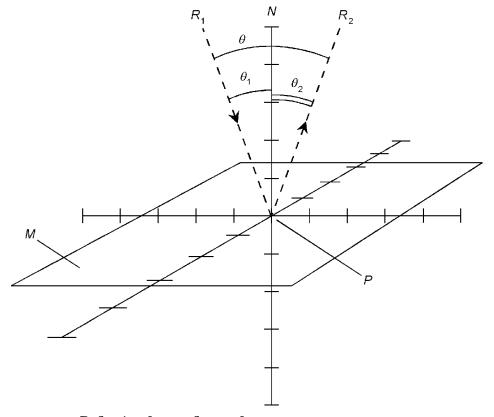
$$f_{\rm o} = (f_{\rm s}v + f_{\rm s}s_{\rm o})/(v - s_{\rm s})$$

If S and O both move along L in such a way that they recede from each other, and both move in opposite directions relative to C, then:

$$f_{\rm o} = (f_{\rm s}v - f_{\rm s}s_{\rm o})/(v + s_{\rm s})$$

#### Reflection from flat surface

Refer to Fig. 5.5. Let M be a flat reflective surface. Let N be a line normal to M that intersects M at a point P. Suppose a ray of light  $R_1$  strikes M at P, subtending an angle  $\theta_1$  (in radians)



**Figure 5.5** Reflection from a flat surface.

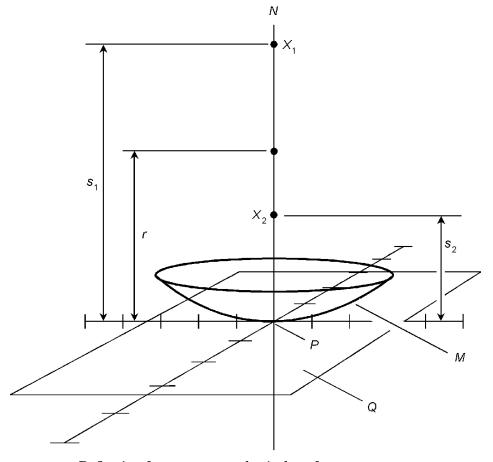
relative to N. Let  $\theta_2$  be the angle (in radians) that the reflected ray  $R_2$ , emanating from P, subtends relative to N. Let  $\theta$  be the angle (in radians) between  $R_1$  and  $R_2$ . Then the measure of the angle of incidence equals the measure of the angle of reflection, and the sum of the measures of the two angles is equal to twice the measure of either. The following equations hold:

$$\theta_1 = \theta_2$$

$$\theta_1 + \theta_2 = \theta$$

# Reflection from concave spherical surface

Refer to Fig. 5.6. Let M be a concave spherical reflective surface whose radius of curvature is r (in meters). Let N be a line pass-



**Figure 5.6** Reflection from concave spherical surface.

ing through some point P on M, such that N is normal to the plane Q tangent to M at P. Let  $X_1$  be a point source of light located on line N, at a distance  $s_1$  (in meters) from point P. The light reflected from M will converge toward a point  $X_2$  that is also located on line N. Let  $s_2$  be the distance (in meters) of  $X_2$  from point P. Then the following equations hold:

$$s_2 = 2s_1 r/(2s_1 - r)$$
  
 $s_1 = 2s_2 r/(2s_2 - r)$ 

Note that if  $s_1 = r/2$ , then point  $X_2$  vanishes because the reflected rays are parallel. In addition, if point  $X_1$  is located arbitrarily far away so that its arriving rays are parallel, then  $s_2 = r/2$ . The distance r/2 is defined as the *focal length* of the concave spherical reflector M.

The above equations can be rearranged to obtain:

$$1/s_1 + 1/s_2 = 2/r$$
  
 $r = 2s_1s_2/(s_1 + s_2)$ 

# Reflection from convex spherical surface

Refer to Fig. 5.7. Let M be a convex spherical reflective surface whose radius of curvature is r (in meters), and is defined as a negative radius. Let N be a line passing through some point P on M, such that N is normal to the plane Q tangent to M at P. Let  $X_1$  be a point source of light located on line N, at a distance  $s_1$  (in meters) from point P. The light reflected from M will emanate away from a point  $X_2$  that is also located on line N, but on the opposite side of M from  $X_1$ . Let  $s_2$  be the distance (in meters) of  $X_2$  from point P, and let  $s_2$  be defined as a negative distance. Then the following equations hold:

$$1/s_1 + 1/s_2 = 2/r$$
  
 $r = 2s_1s_2/(s_1 + s_2)$ 

#### Absolute refractive index

Let v be the speed (in meters per second) of an electromagnetic wave disturbance D in some medium M. The *absolute refractive* 

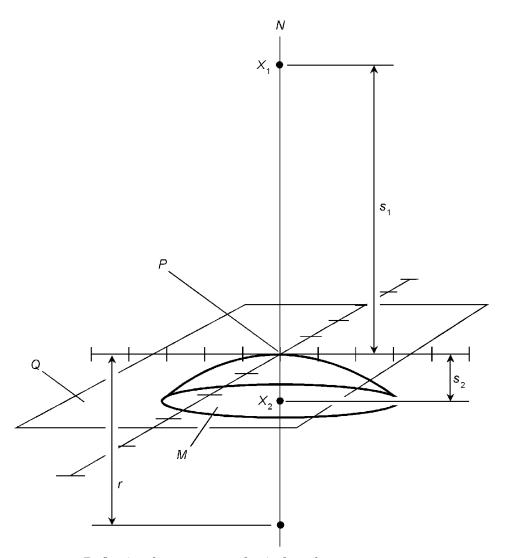


Figure 5.7 Reflection from convex spherical surface.

index of M (a dimensionless quantity, usually symbolized n) for D is approximately equal to:

$$n \approx 2.99792 \times 10^8/v$$

## Relative refractive index

Let  $v_1$  be the speed of an electromagnetic wave disturbance D in some medium  $M_1$ . Let  $v_2$  be the speed (in the same units as  $v_1$ ) of D in some other medium  $M_2$ . The relative refractive index (a dimensionless quantity, symbolized  $n_{2:1}$ ) of  $M_2$  with respect to  $M_1$  for D is given by:

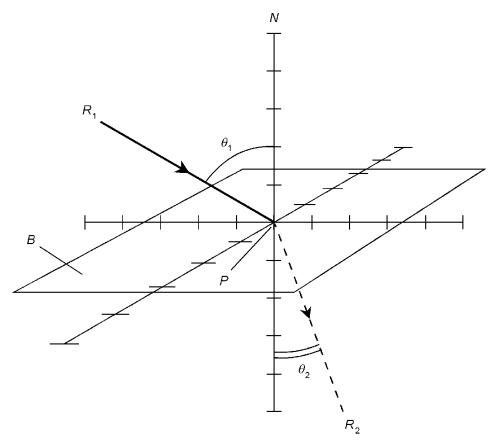
$$n_{2:1} = v_1/v_2$$

The relative refractive index can also be stated in terms of the absolute refractive indices of two media. Let  $n_1$  be the absolute refractive index of medium  $M_1$  for an electromagnetic wave disturbance D; let  $n_2$  be the absolute refractive index of medium  $M_2$  for D. Then the following equation holds:

$$n_{2:1} = n_2/n_1$$

## Snell's Law for $n_2 > n_1$

Refer to Fig. 5.8. Let B be a flat boundary between two media  $M_1$  and  $M_2$  whose absolute indices of refraction are  $n_1$  and  $n_2$ , respectively. Suppose that  $n_2 > n_1$ , that is, the ray passes from a medium having a relatively lower refractive index to a medium having a relatively higher refractive index. Let N be a line



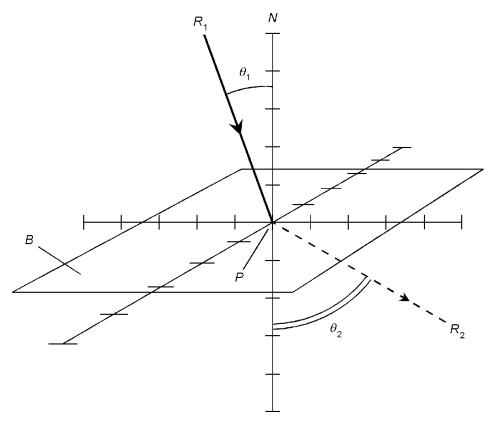
**Figure 5.8** A ray passing from a medium with a relatively lower refractive index to a medium with a relatively higher refractive index.

passing through some point P on B, such that N is normal to B at P. Let  $R_1$  be a ray of some electromagnetic disturbance D, traveling through  $M_1$ , that strikes B at P. Let  $\theta_1$  be the angle (in radians) that  $R_1$  subtends relative to N at P. Let  $R_2$  be the ray of D that emerges from P into  $M_2$ . Let  $\theta_2$  be the angle (in radians) that  $R_2$  subtends relative to N at P. Then line N, ray  $R_1$ , and ray  $R_2$  lie in a common plane, and  $\theta_2 \leq \theta_1$ . (The two angles are equal if and only if both measure zero; that is, if and only if  $R_1$  coincides with N.) The following equation, known as  $Snell's\ Law$ , holds for D traveling through  $M_1$  and  $M_2$ :

$$\sin \theta_2 / \sin \theta_1 = n_1 / n_2$$

## Snell's Law for $n_2 < n_1$

Refer to Fig. 5.9. Let B be a flat boundary between two media  $M_1$  and  $M_2$  whose absolute indices of refraction are  $n_1$  and  $n_2$ , respectively. Suppose that  $n_2 < n_1$ , that is, the ray passes from



**Figure 5.9** A ray passing from a medium with a relatively higher refractive index to a medium with a relatively lower refractive index.

a medium having a relatively higher refractive index to a medium having a relatively lower refractive index. Let N be a line passing through some point P on B, such that N is normal to B at P. Let  $R_1$  be a ray of some electromagnetic disturbance D, traveling through  $M_1$ , that strikes B at P. Let  $\theta_1$  be the angle (in radians) that  $R_1$  subtends relative to N at P. Let  $R_2$  be the ray of D that emerges from P into  $M_2$ . Let  $\theta_2$  be the angle (in radians) that  $R_2$  subtends relative to N at P. Then line N, ray  $R_1$ , and ray  $R_2$  lie in a common plane, and  $\theta_2 \geq \theta_1$ . (The two angles are equal if and only if both measure zero; that is, if and only if  $R_1$  coincides with N.) Snell's law holds in this case, just as in the situation described previously:

$$\sin \theta_2 / \sin \theta_1 = n_1 / n_2$$

## Critical angle

Consider the situation depicted by Fig. 5.9. As  $\theta_1$  increases,  $\theta_2 \to \pi/2$ . In the case where  $n_2 < n_1$ ,  $\theta_2 = \pi/2$  for some  $\theta_1 < \pi/2$ . The *critical angle* for  $R_1$ , denoted  $\theta_c$ , is the smallest  $\theta_1$  for which  $\theta_2 = \pi/2$ . When  $\theta_c \le \theta_1 < \pi/2$ , B behaves as a reflective surface, and  $R_1$  obeys the rule for reflection from a flat surface. The value of  $\theta_c$  (in radians) is equal to the arcsine of the ratio of the indices of refraction:

$$\theta_{\rm c} = \sin^{-1}\left(n_2/n_1\right)$$

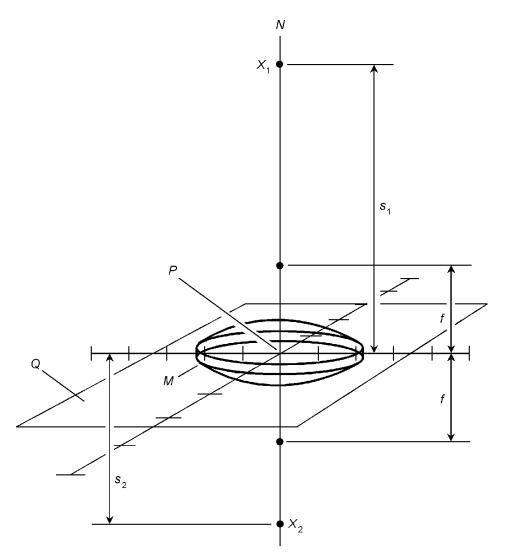
# Refraction through convex lens

Refer to Fig. 5.10. Let M be a symmetrical convex lens whose focal length is f (in meters). Let N be a line passing through the center of M, such that N is normal to the plane Q defined by M. Let  $X_1$  be a point source of light located on line N, at a distance  $s_1$  (in meters) from the center point P of M. Assume that  $s_1 > f$ . The light refracted through M will converge toward a point  $X_2$  that is also located on line N. Let  $s_2$  be the distance (in meters) of  $X_2$  from P. Then the following equations hold:

$$s_2 = s_1 f / (s_1 - f)$$

$$s_1 = s_2 f / (s_2 - f)$$

Note that if  $s_1 = f$ , then point  $X_2$  vanishes because the re-



**Figure 5.10** Refraction through a symmetrical convex lens when the distance from the source to the lens is greater than the focal length.

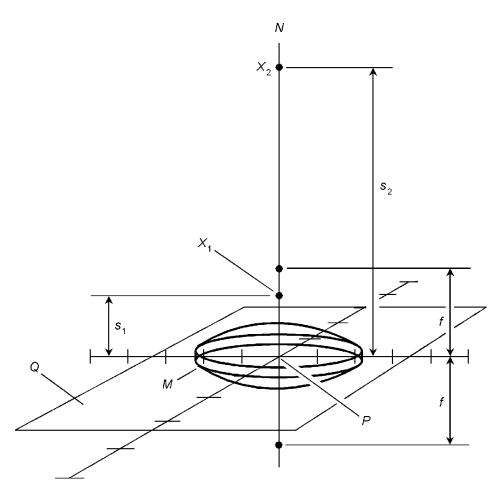
fracted rays are parallel. In addition, if point  $X_1$  is located arbitrarily far away so that its arriving rays are parallel, then  $s_2 = f$ .

The above equations can be rearranged to obtain:

$$1/s_1 + 1/s_2 = 1/f$$

$$f=s_1s_2/(s_1+s_2)$$

If  $s_1 < f$ , then  $s_2$  becomes negative; the light from  $X_1$  will diverge from a point  $X_2$  located on the same side of the lens as  $X_1$ . This is shown in Fig. 5.11.



**Figure 5.11** Refraction through a symmetrical convex lens when the distance from the source to the lens is less than the focal length.

## Refraction through concave lens

Refer to Fig. 5.12. Let M be a symmetrical concave lens whose virtual focal length is f (in meters), and is defined as a negative length. Let N be a line passing through the center of M, such that N is normal to the plane Q defined by M. Let  $X_1$  be a point source of light located on line N, at a distance  $s_1$  (in meters) from the center point P of M. The light refracted through M will diverge from a point  $X_2$  that is also located on line N. Let  $s_2$  be the distance (in meters) of  $X_2$  from P, and let  $s_2$  be defined as a negative distance. Then the following equations hold:

$$1/s_1 + 1/s_2 = 1/f$$

$$f = s_1 s_2 / (s_1 + s_2)$$

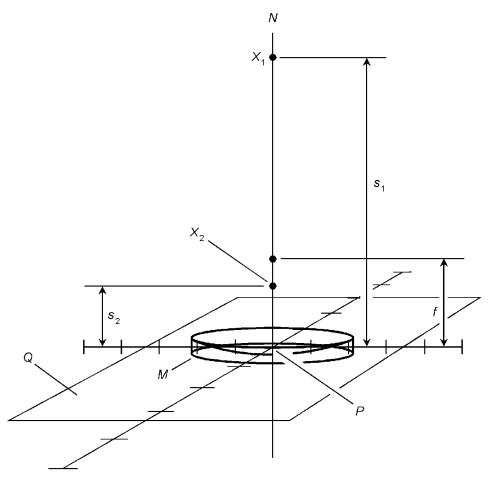


Figure 5.12 Refraction through a symmetrical concave lens.

## **Diopter of lens**

Let M be a lens whose focal length (in meters) is f. The diopter, also called the power, of the lens (denoted  $\delta$  and expressed per meter) is equal to the reciprocal of this length:

$$\delta = 1/f = f^{-1}$$

The diopter of a convex lens (also called magnifying or converging) is considered positive; the diopter of a concave (also called minimizing or diverging) lens is considered negative.

# Composite lenses

Let  $M_1$  and  $M_2$  be symmetrical lenses in close proximity with their principal axes aligned. Either lens can be convex or con-

cave. Let  $\delta_1$  be the diopter of  $M_1$  (per meter); let  $\delta_2$  be the diopter of  $M_2$  (per meter). Then the diopter  $\delta$  (per meter) of the composite lens M is given by:

$$\delta = \delta_1 + \delta_2$$

From this formula, the analogous formula for focal length can be derived. Recall that diopter and focal length are inverses of each other when the displacement units are specified in meters. Let  $M_1$  and  $M_2$  be symmetrical lenses in close proximity with their principal axes aligned. Either lens can be convex or concave. Let  $f_1$  be the focal length of  $M_1$  (in meters); let  $f_2$  be the focal length of  $M_2$  (in meters). Then the focal length f (in meters) of the composite lens M is given by:

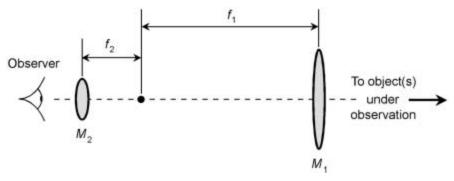
$$f = (f_1^{-1} + f_2^{-1})^{-1}$$

Alternatively, this formula can be used:

$$f = f_1 f_2 / (f_1 + f_2)$$

# Telescopic magnification

Refer to Fig. 5.13. Let T be a refracting telescope consisting of two convex lenses: an objective  $(M_1)$  and an eyepiece  $(M_2)$ . Let  $f_1$  be the focal length (in meters) of the objective lens; let  $f_2$  be the focal length (in meters) of the eyepiece. In a magnifying telescope,  $f_2 < f_1$ . Assume that  $M_1$  and  $M_2$  are placed along a common principal axis, that the distance between  $M_1$  and  $M_2$  is adjusted for proper focus, and that the object(s) being observed



**Figure 5.13** Determination of the magnification of a refracting telescope.

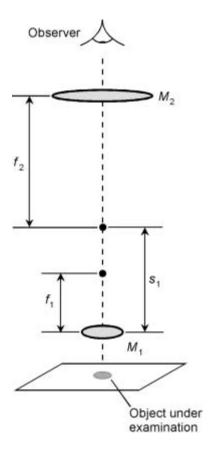
are arbitrarily distant. The *telescopic magnification* (a dimensionless quantity, denoted  $T_{\text{mag}}$  in this context) is given by:

$$T_{\rm mag}=f_1/f_2$$

Alternatively,  $M_1$  can be a concave mirror; in that case T is a reflecting telescope. Telescopic magnification is sometimes erroneously called "power."

## Microscopic magnification

Refer to Fig. 5.14. Let U be a microscope consisting of two convex lenses: an objective  $(M_1)$  and an eyepiece  $(M_2)$ . Let  $f_1$  be the focal length (in meters) of the objective lens; let  $f_2$  be the focal length (in meters) of the eyepiece. Assume that  $M_1$  and  $M_2$  are placed along a common principal axis, and that the distance between  $M_1$  and  $M_2$  is adjusted for proper focus. Let  $s_1$  represent the distance (in meters) from the objective to the real image it



**Figure 5.14** Determination of the magnification of a microscope.

forms of the object under examination. The *microscopic magnification* (a dimensionless quantity, denoted  $U_{\rm mag}$  in this context) is given by:

$$U_{\text{mag}} = ((s_1 - f_1)/f_1)) ((f_2 + 0.25)/f_2)$$

The quantity 0.25 represents the nominal near point of the human eye, which is the closest distance over which the eye can focus on an object: approximately 0.25 meters. Microscopic magnification is sometimes erroneously called "power."

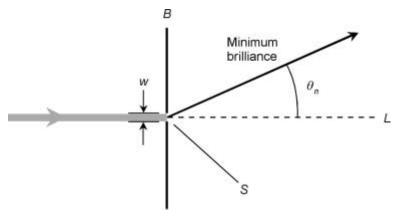
## Diffraction through slit

Refer to Fig. 5.15. Suppose a beam of monochromatic light of wavelength  $\lambda$  (in nanometers) shines toward a barrier B at a right angle, and that the beam encounters a slit S of width w (in nanometers) in the barrier. The light diffracts through S. Let L represent the line of the direct beam, normal to B and passing through S. The waves in the diffracted beam cancel in phase, resulting in minimum brilliance, at angles  $\theta_n$  relative to L, where n is a positive integer. These angles are given by:

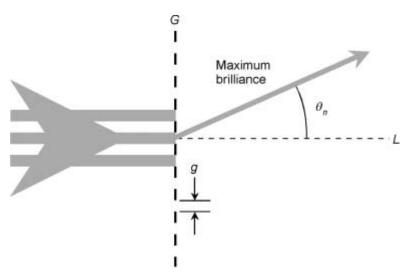
$$\theta_n = \sin^{-1}(n\lambda/w)$$

# Diffraction through grating

Refer to Fig. 5.16. Suppose a beam of monochromatic light of wavelength  $\lambda$  (in nanometers) shines toward a grating G at a



**Figure 5.15** Diffraction of monochromatic light through a single slit.



**Figure 5.16** Diffraction of monochromatic light through a grating.

right angle. Suppose G consists of slits of uniform width and spacing, and that adjacent slits are separated by distance g (in nanometers). The light will diffract through G, forming a pattern of light and dark beams. Let L represent the line of the direct beam, normal to G. The waves in the diffracted beam will add in phase, resulting in maximum brilliance, at certain angles  $\theta_n$  relative to L, where n is a positive integer. These angles can be determined according to the following equation:

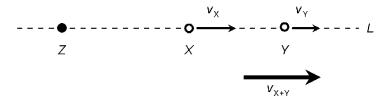
$$\theta_n = \sin^{-1}(n\lambda/g)$$

# **Relativistic and Atomic Physics**

This section deals with the special theory of relativity, quantum physics, electron behavior, nuclear physics, and radioactivity.

# Relativistic addition of speeds

Refer to Fig. 5.17. Suppose two objects X and Y are moving in the same direction along a straight line L with respect to an observer Z. Suppose X moves at constant speed  $v_X$  relative to Z; suppose Y moves at constant speed  $v_Y$  (in the same units as  $v_X$ ) relative to X, in the same direction that X moves relative to Z. Let c be the speed of light in a vacuum, expressed in the same units as  $v_X$  and  $v_Y$ . The speed of Y as measured along L relative



**Figure 5.17** Relativistic addition of velocities. The composite speed,  $v_{\rm X+Y}$ , can never exceed the speed of light in a vacuum.

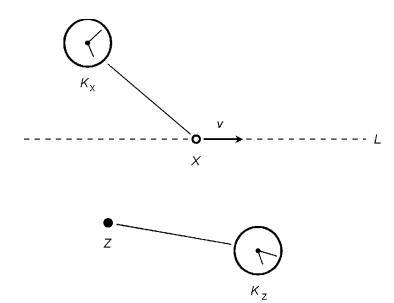
to Z (denoted  $v_{X+Y}$  and expressed in the same units as  $v_X$ ,  $v_Y$ , and c), is given by:

$$v_{X+Y} = (v_X + v_Y)/(1 + v_X v_Y/c^2)$$

If the speeds are all expressed in kilometers per second, then  $c\approx 2.99792\times 10^5$ , and  $c^2\approx 8.98752\times 10^{10}$ .

#### Relativistic dilation of time

Refer to Fig. 5.18. Suppose an object X moves at constant velocity v along a line L relative to an observer Z. Suppose X carries a precision clock  $K_X$  that Z can constantly monitor. Suppose Z has a clock  $K_Z$  identical to  $K_X$ , and that  $K_X$  and  $K_Z$  are synchronized at a specific time so both clocks read zero:  $t_X = 0$  and  $t_Z = 0$ . Let c be the speed of light in a vacuum, expressed



**Figure 5.18** Relativistic time dilation. The "moving" clock appears to run more slowly than the "stationary" clock.

in the same units as v. Neglect the effects of variable observation-path delay between X and Z. Suppose Z observes the passage of  $t_{\rm Z}$  seconds. At the time Z observes  $K_{\rm Z}$  to read  $t_{\rm Z}$  seconds, Z will observe  $K_{\rm X}$  to read  $t_{\rm X}$  seconds, where:

$$t_{\rm X} = t_{\rm Z} (1 - v^2/c^2)^{1/2}$$

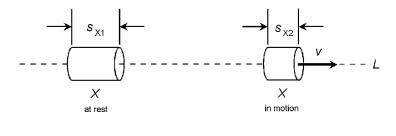
If the speeds are all expressed in kilometers per second, then  $c \approx 2.99792 \times 10^5$ , and  $c^2 \approx 8.98752 \times 10^{10}$ .

# Twin Paradox for relativistic time dilation

The formula in the preceding paragraph applies equally well when X and Z (the observer's and the object's reference frames) are transposed, even if all other considerations remain unchanged. This gives rise to the so-called  $twin\ paradox$ , in which clock  $K_X$  lags clock  $K_Z$  from the reference frame of Z, and  $K_Z$  lags  $K_X$  from the reference frame of X. This absurdity is overcome in the general theory of relativity, in which time dilation is considered to result from acceleration or the presence of a gravitational field, rather than from relative motion.

# Relativistic spatial contraction

Refer to Fig. 5.19. Suppose an object X moves at constant velocity v (in meters per second) along a line L relative to an observer Z. Suppose X has length  $s_{X1}$  (in meters) at rest, measured in the dimension parallel to L. Let c be the speed of light in a vacuum (in meters per second). Suppose Z observes the length



• Z

**Figure 5.19** Relativistic spatial contraction occurs along an axis parallel to the velocity vector (instantaneous direction of motion).

of X to be  $s_{X2}$  (in meters, in the dimension of L) when X is in motion at velocity v. The following equation holds:

$$s_{\rm X2} = s_{\rm X1} (1 - v^2/c^2)^{1/2}$$

If the speeds are all expressed in meters per second, then  $c\approx 2.99792\times 10^8$ , and  $c^2\approx 8.98752\times 10^{16}$ .

## Relativistic mass increase

Suppose an object X moves at constant velocity v along a line L relative to an observer Z. Suppose X has mass  $m_{X1}$  at rest. Let c be the speed of light in a vacuum, expressed in the same units as v. Suppose Z observes the mass of X to be  $m_{X2}$  (in the same units as  $m_{X1}$ ) when X is in motion at velocity v. The following equation holds:

$$m_{\rm X2} = m_{\rm X1}/(1 - v^2/c^2)^{1/2}$$

If the speeds are all expressed in kilometers per second, then  $c\approx 2.99792\times 10^5$ , and  $c^2\approx 8.98752\times 10^{10}$ .

#### Relativistic linear momentum

Suppose an object X moves with constant velocity vector  $\mathbf{v}$  (in meters per second in a specified direction) along a line L relative to an observer Z. Suppose X has mass m (in kilograms) at rest. Let c be the speed of light in a vacuum (in meters per second). Then Z will observe the *relativistic linear momentum* vector,  $\mathbf{p}$  (whose magnitude is expressed in kilogram-meters per second, and whose direction is the same as that of  $\mathbf{v}$ ), of X as follows:

$$\mathbf{p} = \mathbf{v} (m/(1 - |\mathbf{v}|^2/c^2)^{1/2})$$

If the speeds are all expressed in meters per second, then  $c\approx 2.99792\times 10^8$ , and  $c^2\approx 8.98752\times 10^{16}$ .

## Relativistic energy

Suppose an object X moves with constant velocity v (in meters per second) along a line L relative to an observer Z. Suppose X has mass m (in kilograms) at rest. Let c be the speed of light in

a vacuum (in meters per second). Then Z will observe the rel-ativistic energy, E (in joules), of X as follows:

$$E = mc^2/(1 - v^2/c^2)^{1/2}$$

If the speeds are all expressed in meters per second, then  $c\approx 2.99792\times 10^8$ , and  $c^2\approx 8.98752\times 10^{16}$ .

## Photon energy

Let f be the frequency of an electromagnetic wave disturbance (in hertz). Let  $\lambda$  be the wavelength (in meters); let c be the speed of propagation (in meters per second). The *photon energy* (denoted  $E_{\rm p}$  and expressed in joules) contained in a single quantum of that wave is given by the following formulas:

$$E_{\rm p}=hf$$

$$E_{\rm p} = hc/\lambda$$

where h is  $Planck's\ constant$ , approximately equal to  $6.6261 \times 10^{-34}$  joule-seconds, and  $c \approx 2.99792 \times 10^{8}$  meters per second.

#### Photon momentum

Let f be the frequency of an electromagnetic wave disturbance (in hertz). Let  $\lambda$  be the wavelength (in meters); let c be the speed of propagation (in meters per second). The *photon momentum* (denoted  $p_p$  and expressed in kilogram-meters per second) contained in a single quantum of that wave is given by the following formulas:

$$p_{\rm p} = hf/c$$

$$p_{\rm p} = h/\lambda$$

where  $h \approx 6.6261 \times 10^{-34}$  joule-seconds, and  $c \approx 2.99792 \times 10^8$  meters per second.

## de Broglie wavelength

Let m be the mass (in kilograms) of a particle P moving at velocity v (in meters per second). Neglecting relativistic effects,

the *de Broglie wavelength* (denoted  $\lambda_d$  and expressed in meters) of P is given by:

$$\lambda_{\rm d} = h/mv$$

where  $h \approx 6.6261 \times 10^{-34}$  joule-seconds. When relativistic effects are taken into account, the formula becomes:

$$\lambda_{\rm d} = (h/(mv))(1\,-\,v^2/c^2)^{1/2}$$

If the speeds are all expressed in meters per second, then  $c \approx 2.99792 \times 10^8$ , and  $c^2 \approx 8.98752 \times 10^{16}$ .

## Compton effect

Suppose a photon P, having wavelength  $\lambda_1$  (in meters), collides with an electron E. Suppose E is free and stationary, and has a rest mass  $m_{\rm e}$  (in kilograms). Further suppose that when P strikes E, the direction of P is changed by an angle  $\phi$  (in radians). Then the wavelength of P will change to a new value  $\lambda_2$ , such  $\lambda_2 > \lambda_1$ . The scattered-photon wavelength  $\lambda_2$  (in meters) depends on the deflection angle  $\phi$ , and is given by:

$$\lambda_2 = \lambda_1 + (h - h \cos \phi) / m_e c,$$

where  $h\approx 6.6261\times 10^{-34}$  joule-seconds and  $c\approx 2.99792\times 10^8$  meters per second. The rest mass of the electron,  $m_{\rm e}$ , is approximately equal to  $9.109\times 10^{-31}$  kilograms.

#### **Balmer series**

Suppose a sample of hydrogen gas is excited so its atoms emit photons. A set of emission lines known as the *Balmer series* occurs at wavelengths (in meters) defined by the following formula:

$$\lambda_n = (4n^2 + 16n + 16)/(n^2R + 4nR)$$

where  $n \in \{1, 2, 3, ...\}$  and R is the *Rydberg constant*, approximately equal to  $1.097 \times 10^7$  and is expressed per meter.

# Lyman series

Suppose a sample of hydrogen gas is excited so its atoms emit photons. A set of emission lines known as the *Lyman series* oc-

curs at wavelengths (in meters) defined by the following formula:

$$\lambda_n = (n^2 + 2n + 1)/(n^2R + 2nR)$$

where  $n \in \{1, 2, 3, ...\}$  and R is the Rydberg constant, approximately equal to  $1.097 \times 10^7$  and is expressed per meter.

## Paschen series

Suppose a sample of hydrogen gas is excited so its atoms emit photons. A set of emission lines known as the *Paschen series* occurs at wavelengths (in meters) defined by the following formula:

$$\lambda_n = (9n^2 + 54n + 81)/(n^2R + 6nR)$$

where  $n \in \{1, 2, 3, ...\}$  and R is the Rydberg constant, approximately equal to  $1.097 \times 10^7$  and is expressed per meter.

## Principal quantum numbers

In a hydrogen atom, the energy contained in the electron is defined in terms of *principal quantum numbers* (positive integers denoted n). The energy level  $e_k$  (in electronvolts) corresponding to a specific principal quantum number n=k is given by the following formula:

$$e_k = -13.6/(k^2)$$

where  $k \in \{1, 2, 3, \dots\}$ .

# Orbital quantum numbers

In a hydrogen atom, the angular momentum contained in the electron is defined in terms of *orbital quantum numbers* (positive integers denoted l). The angular momentum  $p_k$  (in electronvolts) corresponding to a specific orbital quantum number l = k and principal quantum number n is given by the following formula:

$$p_{\rm k} = h (k^2 - k)^{1/2} / (2\pi)$$

where  $k \in \{1, 2, 3, \ldots, (n-1)\}$  and h is *Planck's constant*, approximately equal to  $6.6261 \times 10^{-34}$  joule-seconds.

## Radioactive decay

Radioactive decay is measured in terms of *half life*, denoted t and expressed in time units that depend on the speed with which the substance in question decays (seconds, minutes, hours, days, or years). The half life is the length of time, as measured from a defined starting point  $t_0$ , after which exactly half (50 percent) of the radioactive atoms in the sample are unaltered. Half life is independent of  $t_0$ .

Suppose a radioactive sample has a half life of t time units. Suppose the substance is tested for radioactivity at a specific time, and then is tested again x time units later. The proportion of radioactive atoms  $P_{\%}$  that are unaltered after the passage of x time units is given by the following formula:

$$P = 1/2^{(x/t)}$$

Radioactive decay can also be expressed in terms of the percentage of atoms that remain unaltered. Suppose a radioactive sample has a half life of t time units. Suppose the substance is tested for radioactivity at a specific time, and then is tested again x time units later. The percentage of radioactive atoms  $P_{\%}$  that are unaltered after the passage of x time units is given by the following formula:

$$P_{\%} = 100/2^{(x/t)}$$

# Ionizing-radiation dose

Suppose a sample of material has mass m (in kilograms) and absorbs an amount of ionizing-radiation energy e (in joules). The ionizing-radiation dose (denoted D and expressed in grays) is given by:

$$D = e/m$$

A dose of one gray is equivalent to one joule per kilogram of absorbed radiation.

## **Chemical Elements**

The following paragraphs depict the chemical elements in order by atomic number, and describe some of their characteristics and practical uses.

## 1. Hydrogen

Symbol, H. A colorless, odorless gas at room temperature. The most common isotope has atomic weight 1.00794. The lightest and most abundant element in the universe. Used in the semiconductor manufacturing process, in glow-discharge lamps, in the refining processes of certain metals, and in some lighter-than-air balloons. Highly flammable; combines readily with oxygen to form water ( $H_2O$ ). In recent years, this element has been the subject of research as a source of energy for use in internal combustion engines, furnaces, and nuclear fusion reactors. The isotope having one neutron in the nucleus is called *deuterium*. The isotope having two neutrons in the nucleus is called *tritium*.

■ Electrons in first energy level: 1

#### 2. Helium

Symbol, He. A colorless, odorless gas at room temperature. The most common isotope has atomic weight 4.0026. The second lightest and second most abundant element in the universe. Product of hydrogen fusion. Used in helium-neon (He-Ne) lasers, which produce visible red coherent light. Also used in place of nitrogen in self-contained underwater breathing apparatus (SCUBA) diving equipment. Used in medical equipment, especially in magnetic-resonance imaging (MRI). Liquid helium does not solidify, even at temperatures arbitrarily close to absolute zero.

■ Electrons in first energy level: 2

## 3. Lithium

Symbol, Li. Classified as an alkali metal. In pure form it is silver-colored. The lightest elemental metal. The most common isotope has atomic weight 6.941. Used in certain types of lubricants, as an alloying agent, in ceramics, and in electrochemical cells known for long life in low-current applications. Also used in the synthesis of organic compounds. This element reacts rapidly with oxygen at standard atmospheric temperature and pressure. It is not found free in nature.

- Electrons in first energy level: 2
- Electrons in second energy level: 1

## 4. Beryllium

Symbol, Be. Classified as an alkaline earth. In pure form it has a grayish color similar to that of steel. Has a relatively high melting point. The most common isotope has atomic weight 9.01218. Found in various dielectrics, alloys, and phosphors. The oxide of this element is used as an electrical insulator. The metal is used in aircraft, spacecraft, and high-speed, high-altitude missiles. In crude form, the mineral containing this element is known as *beryl*.

- Electrons in first energy level: 2
- Electrons in second energy level: 2

#### 5. Boron

Symbol, B. Classified as a metalloid. The most common isotope has atomic weight 10.82. Can exist as a powder or as a black, hard metalloid. The metalloid form is a poor electrical conductor, and is heat-resistant. Used in nuclear reactors, in the manufacture of electronic semiconductor devices, and in various industrial applications, especially insulating materials and bleach. In crude form, the mineral containing this element is known as *kernite*. Boron is not found free in nature.

- Electrons in first energy level: 2
- Electrons in second energy level: 3

#### 6. Carbon

Symbol, C. A non-metallic element that is a solid at room temperature. Has a characteristic hexagonal crystal structure. Known as the basis of life on Earth. The most common isotope has atomic weight 12.011. Exists in three well-known forms: *graphite* (a black powder) which is common, *diamond* (a clear solid) which is rare, and *amorphous*. Occasionally, *white carbon* is observed along with graphite. Used in electrochemical cells, air-cleaning filters, thermocouples, and noninductive electrical resistors. Also used in medicine to absorb poisons and toxins in the stomach and intestines. Abundant in mineral rocks such as

limestone. Carbon dioxide is found in the atmosphere of the earth, and plays a role in planetary heat retention.

- Electrons in first energy level: 2
- Electrons in second energy level: 4

## 7. Nitrogen

Symbol, N. A non-metallic element that is a colorless, odorless gas at room temperature. The most common isotope has atomic weight 14.007. The most abundant component of the earth's atmosphere (approximately 78 percent at the surface). Reacts to some extent with certain combinations of other elements. In its liquid form, this element is used in medicine to freeze skin lesions for removal. It is also important as a component of proteins, and is used to make ammonia. Nitrogen is used in the manufacture of semiconductors (it provides a stable environment) and also by the pharmaceutical industry.

- Electrons in first energy level: 2
- Electrons in second energy level: 5

# 8. Oxygen

Symbol, O. A non-metallic element that is a colorless, odorless gas at room temperature. The most common isotope has atomic weight 15.999. The second most abundant component of the earth's atmosphere (approximately 21 percent at the surface). Combines readily with many other elements, particularly metals. One of the oxides of iron, for example, is known as common rust. Normally, two atoms of oxygen combine to form a molecule  $(O_2)$ . In this form, oxygen is essential for the sustenance of many forms of life on Earth. When three oxygen atoms form a molecule  $(O_3)$ , the element is called *ozone*. This form of the element is beneficial in the upper atmosphere, because it reduces the amount of ultraviolet radiation reaching the earth's surface. Ozone is, ironically, also known as an irritant and pollutant in the surface air over heavily populated areas.

- Electrons in first energy level: 2
- Electrons in second energy level: 6

## 9. Fluorine

Symbol, F. The most common isotope has atomic weight 18.998. A gaseous element of the halogen family. Has a characteristic greenish or yellowish color. Reacts readily with many other elements. Fluorine compounds are used in some refrigerant and propellant chemicals. Human-synthesized chlorofluorocarbons have been implicated as a potential aggravating factor in the depletion of the ozone layer in the earth's upper atmosphere. Combined with certain other elements such as sodium, this element forms compounds that are known to retard or prevent tooth decay in humans. This element has been considered for use as a rocket propellant. It is used in the production of plastics.

- Electrons in first energy level: 2
- Electrons in second energy level: 7

#### 10. Neon

Symbol, Ne. The most common isotope has atomic weight 20.179. A noble gas present in trace amounts in the atmosphere. Used in specialized low-frequency oscillators, flip-flops, voltage regulators, indicator lamps, and alphanumeric displays. Found in certain types of lamps used in special-effect lighting. Also used in lightning arrestors, cathode-ray-tube (CRT) displays, and radio-frequency-measuring devices (wavemeters). Neon lamps produce a characteristic red-orange glow. Neon is used in helium-neon (He-Ne) lasers, which produce a brilliant crimson visible-light output. Neon is obtained commercially by fractional distillation when air is liquefied.

- Electrons in first energy level: 2
- Electrons in second energy level: 8

## 11. Sodium

Symbol, Na. The most common isotope has atomic weight 22.9898. An element of the alkali-metal group. A solid at room temperature. Used in gas-discharge lamps. Has a characteristic candle-flame-colored glow when it fluoresces. Used in industrial

chemicals; combined with chlorine, it forms common table salt. Various compounds of this element are used in the food industry for flavoring and for protection against spoilage. Reacts readily with various other elements. In its pure form, it must be protected from direct contact with the atmosphere, or it will corrode almost instantly.

- Electrons in first energy level: 2
- Electrons in second energy level: 8
- Electrons in third energy level: 1

## 12. Magnesium

Symbol, Mg. The most common isotope has atomic weight 24.305. A member of the alkaline earth group. At room temperature it is a whitish metal. Compounds of this element are used as phosphors for some types of CRT. Also mixed with aluminum to form strong alloys used in various structures such as antennas and antenna support towers. In medicine, oxides and sulfides of this element are used as antacids or laxatives. Reacts readily with various other elements. When heated in the atmosphere, it can burn with a brilliant white glow.

- Electrons in first energy level: 2
- Electrons in second energy level: 8
- Electrons in third energy level: 2

#### 13. Aluminum

Symbol, Al. The most common isotope has atomic weight 26.98. A metallic element and a good electrical conductor. Has many of the same characteristics as magnesium, except it reacts less easily with oxygen in the atmosphere. Used as chassis in electronic equipment, in wireless-communications hardware, and in electrical wiring. Mixed with magnesium to form strong alloys used in various structures such as antennas and antenna support towers. In medicine, oxides of this element are used as antacids. Serves as the electrode material in electrolytic capacitors. Can be doped to form a semiconductor, or oxidized to form a dielectric.

#### 416 Chapter Five

- Electrons in first energy level: 2
- Electrons in second energy level: 8
- Electrons in third energy level: 3

## 14. Silicon

Symbol, Si. The most common isotope has atomic weight 28.086. A metalloid abundant in the earth's crust. Especially common in rocks such as granite, and in many types of sand. Used in the manufacture of glass. Processed to form semiconductor materials extensively used in electronic and computer systems. This element, and various compounds of it, are used in diodes, transistors, and integrated circuits (ICs). Can be oxidized to form a dielectric.

- Electrons in first energy level: 2
- Electrons in second energy level: 8
- Electrons in third energy level: 4

## 15. Phosphorus

Symbol, P. The most common isotope has atomic weight 30.974. A nonmetallic element of the nitrogen family. Found in certain types of rock. Used in the manufacture of various fertilizers. Also used in cleaning detergents. Commonly employed as a dopant in semiconductor manufacture, and as an alloy constituent in some electrical and electronic components.

- Electrons in first energy level: 2
- Electrons in second energy level: 8
- Electrons in third energy level: 5

#### 16. Sulfur

Symbol, S. Also spelled *sulphur*. The most common isotope has atomic weight 32.06. A nonmetallic element. Reacts with some other elements. Compounds of sulfur are used in rechargeable electrochemical cells and in power transformers. Well known as a component in gunpowder; also used in the manufacture of matches and fireworks. Some compounds of this element are

used in medicine; an example is magnesium sulfate, also known as Epsom salt.

■ Electrons in first energy level: 2

■ Electrons in second energy level: 8

■ Electrons in third energy level: 6

## 17. Chlorine

Symbol, Cl. The most common isotope has atomic weight 35.453. A gas at room temperature, and a member of the halogen family. Reacts readily with various other elements. Potentially dangerous; displaces oxygen in the blood if inhaled. Liquefied compounds of this element are used industrially as bleaching agents. Because it kills bacteria, chlorine is sometimes used to render water safe to drink. Has a characteristic smell, similar to that of ozone. Chlorine is a component of common table salt (sodium chloride) and also of salt substitutes (potassium chloride).

• Electrons in first energy level: 2

■ Electrons in second energy level: 8

■ Electrons in third energy level: 7

# 18. Argon

Symbol, A or Ar. The most common isotope has atomic weight 39.94. A gas at room temperature; classified as a noble gas. Present in small amounts in the atmosphere. Used in some types of lasers and glow lamps. In general, this element does not react readily with others.

■ Electrons in first energy level: 2

■ Electrons in second energy level: 8

■ Electrons in third energy level: 8

#### 19. Potassium

Symbol, K. The most common isotope has atomic weight 39.098. A member of the alkali metal group. Compounds of this element are used in CRT phosphor coatings, in electroplating, and as

## 418 Chapter Five

ferroelectric substances. Also used in the manufacture of glass, and in certain detergents. Combines with chlorine to form a common table-salt substitute (potassium chloride). Obtained in nature from the mineral carnallite.

- Electrons in first energy level: 2
- Electrons in second energy level: 8
- Electrons in third energy level: 8
- Electrons in fourth energy level: 1

## 20. Calcium

Symbol, Ca. The most common isotope has atomic weight 40.08. A metallic element of the alkaline-earth group. Calcium carbonate, or calcite, is abundant in the earth's crust, especially in limestone. Calcium is also an important constituent of bones in vertebrate animals. Compounds of this element are used as phosphor coatings in CRTs; various display colors can be obtained by using different compounds of calcium. Calcium is also used in cement and in the glass-manufacturing industry.

- Electrons in first energy level: 2
- Electrons in second energy level: 8
- Electrons in third energy level: 8
- Electrons in fourth energy level: 2

#### 21. Scandium

Symbol, Sc. The most common isotope has atomic weight 44.956. In pure form, it is a soft metal. Classified as a transition metal. This element is used along with aluminum in the manufacture of alloys for use in sporting equipment such as bicycle frames and baseball bats. Also used in the aerospace industry.

- Electrons in first energy level: 2
- Electrons in second energy level: 8
- Electrons in third energy level: 9
- Electrons in fourth energy level: 2

## 22. Titanium

Symbol, Ti. The most common isotope has atomic weight 47.88. Classified as a transition metal. Well known for its mechanical strength and resistance to corrosion. Used in a wide variety of applications, including aircraft frames, jet engines, antenna towers, and building supports. Certain compounds of this element, especially oxides, can be used as dielectric materials.

■ Electrons in first energy level: 2

■ Electrons in second energy level: 8

■ Electrons in third energy level: 10

■ Electrons in fourth energy level: 2

#### 23. Vanadium

Symbol, V. The most common isotope has atomic weight 50.94. Classified as a transition metal. In its pure form it is whitish in color. Used in the manufacture of specialized industrial alloys. Also used in certain types of dyes. Can serve as a catalyst in various chemical reactions. Used in lithium-ion electrochemical cells and batteries, and in superconducting magnets. This element is toxic and must be handled with care.

■ Electrons in first energy level: 2

■ Electrons in second energy level: 8

■ Electrons in third energy level: 11

■ Electrons in fourth energy level: 2

#### 24. Chromium

Symbol, Cr. The most common isotope has atomic weight 51.996. Classified as a transition metal. In pure form, it is grayish in color. Used as a plating for metals to improve resistance to corrosion. Also used in the manufacture of stainless steel. Compounds of this element are used in specialized recording tapes and in thermocouple devices.

■ Electrons in first energy level: 2

■ Electrons in second energy level: 8

- Electrons in third energy level: 13
- Electrons in fourth energy level: 1

## 25. Manganese

Symbol, Mn. The most common isotope has atomic weight 54.938. Classified as a transition metal. In pure form it is grayish. An alloy of manganese is used in the manufacture of permanent magnets. Some batteries contain compounds of this element. Also used in the manufacture of steel and certain ceramics.

- Electrons in first energy level: 2
- Electrons in second energy level: 8
- Electrons in third energy level: 13
- Electrons in fourth energy level: 2

## 26. Iron

Symbol, Fe. The most common isotope has atomic weight 55.847. In pure form, it is a dull gray metal. Well known for its magnetic properties. Found in abundance in the earth's crust. High-grade iron ore is known as hematite; a lower grade is taconite. Used in magnetic circuits and transformer cores. Also used in thermocouples. An alloy of this element (steel) is used extensively in buildings, bridges, and antenna support towers.

- Electrons in first energy level: 2
- Electrons in second energy level: 8
- Electrons in third energy level: 14
- Electrons in fourth energy level: 2

#### 27. Cobalt

Symbol, Co. The most common isotope has atomic weight 58.94. Classified as a transition metal. In pure form it is silvery in color. Used in the manufacture of stainless steel. Also used in making certain types of ceramics and glass. The isotope Co-60 is radioactive and has medical applications in radiology. Cobalt

chloride, a salt, is sometimes used to absorb moisture in packing materials.

■ Electrons in first energy level: 2

■ Electrons in second energy level: 8

■ Electrons in third energy level: 15

■ Electrons in fourth energy level: 2

## 28. Nickel

Symbol, Ni. The most common isotope has atomic weight 58.69. Classified as a transition metal. In its pure form it is light gray to white. Nickel-cadmium (NiCd) and nickel-metal-hydride (NiMH) are used in rechargeable electrochemical cells, especially the types used in portable electronic equipment and notebook computers. Nickel compounds are used in the manufacture of specialized semiconductor diodes. Alloys of this element are used as resistance wire. Elemental nickel is employed in some electron tubes. This element is also used in electroplating.

■ Electrons in first energy level: 2

■ Electrons in second energy level: 8

■ Electrons in third energy level: 16

■ Electrons in fourth energy level: 2

# 29. Copper

Symbol, Cu. The most common isotope has atomic weight 63.546. Classified as a transition metal. In pure form, it has a characteristic red or wine color. An excellent conductor of electricity and heat. Used in the manufacture of wires and cables. Oxides of this element are used in specialized diodes and photoelectric cells. Also used in some plumbing systems, and in the manufacture of coins.

■ Electrons in first energy level: 2

■ Electrons in second energy level: 8

■ Electrons in third energy level: 18

■ Electrons in fourth energy level: 1

## 30. Zinc

Symbol, Zn. The most common isotope has atomic weight 65.39. Classified as a transition metal. In pure form, it is a dull bluegray color. Used as the negative-electrode material in electrochemical cells, and as a protective coating for metals, especially iron and steel. Zinc is a component of brass and bronze alloys. Certain zinc compounds are used as CRT phosphors. The oxide of this element is used to protect skin and help heal superficial skin injuries. Zinc can be immersed in strong acids to liberate hydrogen gas.

- Electrons in first energy level: 2
- Electrons in second energy level: 8
- Electrons in third energy level: 18
- Electrons in fourth energy level: 2

## 31. Gallium

Symbol, Ga. The most common isotope has atomic weight 69.72. A semiconducting metal. In pure form it is light gray to white. Forms a compound with arsenic (GaAs) that is used in lownoise, high-gain field-effect transistors (FETs), and also in specialized diodes. In nature, this element is commonly found with aluminum in the mineral *bauxite*.

- Electrons in first energy level: 2
- Electrons in second energy level: 8
- Electrons in third energy level: 18
- Electrons in fourth energy level: 3

## 32. Germanium

Symbol, Ge. The most common isotope has atomic weight 72.59. A semiconducting metalloid. Used in specialized diodes, transistors, rectifiers, and photoelectric cells. In semiconductor components, germanium has been largely replaced by silicon. This is mainly because silicon and its compounds are more resistant to heat than germanium and its compounds. Elemental germanium is obtained as a byproduct in the refining of other metals, particularly zinc and copper.

- Electrons in first energy level: 2
- Electrons in second energy level: 8
- Electrons in third energy level: 18
- Electrons in fourth energy level: 4

## 33. Arsenic

Symbol, As. The most common isotope has atomic weight 74.91. A metalloid used as a dopant in the manufacture of semiconductors. In its pure form, it is gray in color. Forms a compound with gallium (GaAs) known as gallium arsenide, which is used in low-noise, high-gain FETs, and also in specialized diodes. The element is noted for its toxicity.

- Electrons in first energy level: 2
- Electrons in second energy level: 8
- Electrons in third energy level: 18
- Electrons in fourth energy level: 5

## 34. Selenium

Symbol, Se. The most common isotope has atomic weight 78.96. Classified as a non-metal. In its pure form, it is gray in color. A semiconducting element used in diodes, rectifiers. Recognized for its photoconductive properties (the electrical conductivity varies depending on the intensity of visible light, infrared, and/ or ultraviolet radiation that strikes the surface). Used in some types of photoelectric cells and video cameras.

- Electrons in first energy level: 2
- Electrons in second energy level: 8
- Electrons in third energy level: 18
- Electrons in fourth energy level: 6

#### 35. Bromine

Symbol, Br. The most common isotope has atomic weight 79.90. A nonmetallic element of the halogen family. A reddish-brown liquid at room temperature. Has a characteristic unpleasant

## 424 Chapter Five

odor. Reacts readily with various other elements. Known as a poison. Obtained from sea water, where it occurs as a component of bromide salts. Was used at one time as a disinfectant in swimming pools; chlorine and ozone are favored for that purpose today.

- Electrons in first energy level: 2
- Electrons in second energy level: 8
- Electrons in third energy level: 18
- Electrons in fourth energy level: 7

## 36. Krypton

Symbol, Kr. The most common isotope has atomic weight 83.80. Classified as a noble gas. Colorless and odorless. Present in trace amounts in the earth's atmosphere. Some common isotopes of this element are radioactive. Used in specialized electric lamps; in this respect it is similar to neon and xenon gases. This element is liberated as a byproduct when air is liquefied.

- Electrons in first energy level: 2
- Electrons in second energy level: 8
- Electrons in third energy level: 18
- Electrons in fourth energy level: 8

## 37. Rubidium

Symbol, Rb. The most common isotope has atomic weight 85.468. Classified as an alkali metal. In pure form, it is silver-colored. Reacts easily with oxygen and chlorine. Used in certain types of photoelectric cells. Acts as a catalyst in some chemical reactions.

- Electrons in first energy level: 2
- Electrons in second energy level: 8
- Electrons in third energy level: 18
- Electrons in fourth energy level: 8
- Electrons in fifth energy level: 1

## 38. Strontium

Symbol, Sr. The most common isotope has atomic weight 87.62. A metallic element of the alkaline-earth group. In pure form it is gold-colored. Compounds of this element are used in the manufacture of specialized ceramic dielectrics. When used in fireworks, this element produces brilliant colors. One isotope of this element, Sr-90, is radioactive. Fallout containing Sr-90 was a cause for concern during above-ground nuclear-weapons tests carried out in the 1950s and 1960s.

- Electrons in first energy level: 2
- Electrons in second energy level: 8
- Electrons in third energy level: 18
- Electrons in fourth energy level: 8
- Electrons in fifth energy level: 2

## 39. Yttrium

Symbol, Y. The most common isotope has atomic weight 88.906. Classified as a transition metal. In its pure form it is silver-colored. This element, and compounds containing it, are used in electro-optical devices, particularly lamps and lasers. It is also used in radar devices, and as a red phosphor in color television picture tubes and computer monitors. Yttrium occurs naturally in lunar rock.

- Electrons in first energy level: 2
- Electrons in second energy level: 8
- Electrons in third energy level: 18
- Electrons in fourth energy level: 9
- Electrons in fifth energy level: 2

## 40. Zirconium

Symbol, Zr. The most common isotope has atomic weight 91.22. Classified as a transition metal. In its pure form it is grayish in color. The oxide of this element is used as a dielectric at high temperatures. It is also used in nuclear devices. Zinc-beryllium-

zirconium silicate is employed as a CRT phosphor. Carbonates, phosphates, and salts of this element are used in a wide variety of products including paper coatings, paints, adhesives, fillers, ceramics, and textiles.

- Electrons in first energy level: 2
- Electrons in second energy level: 8
- Electrons in third energy level: 18
- Electrons in fourth energy level: 10
- Electrons in fifth energy level: 2

## 41. Niobium

Symbol, Nb. The most common isotope has atomic weight 92.91. Classified as a transition metal. In industry, this element is sometimes called *columbium*. In pure form it is shiny, and is light gray to white in color. In industry, it is used in specialized welding processes. Niobium is also used to produce equipment for the pharmaceutical, medical, aerospace, and electronic industries. It is especially favored for medical implants because it is well tolerated by the body. This element is known for its resistance to corrosion.

- Electrons in first energy level: 2
- Electrons in second energy level: 8
- Electrons in third energy level: 18
- Electrons in fourth energy level: 12
- Electrons in fifth energy level: 1

# 42. Molybdenum

Symbol, Mo. The most common isotope has atomic weight 95.94. Classified as a transition metal. In its pure form, it is hard and silver-white. Used in the grids and plates of certain vacuum tubes. Also used as a catalyst, as a component of hard alloys for the aeronautical and aerospace industries, and in steel-hardening processes. It is known for high thermal conductivity, low thermal-expansion coefficient, high melting point, and resistance to corrosion. Most molybdenum compounds are relatively non-toxic.

- Electrons in first energy level: 2
- Electrons in second energy level: 8
- Electrons in third energy level: 18
- Electrons in fourth energy level: 13
- Electrons in fifth energy level: 1

## 43. Technetium

Symbol, Tc. Formerly called *masurium*. The most common isotope has atomic weight 98. Classified as a transition metal. In its pure form, it is grayish in color. This element is not found in nature; it occurs when the uranium atom is split by nuclear fission. It also occurs when molybdenum is bombarded by high-speed deuterium nuclei (particles consisting of one proton and one neutron). This element is radioactive. It has applications in radiology, where it is used as a tracer, especially in the non-invasive diagnosis of heart disease.

- Electrons in first energy level: 2
- Electrons in second energy level: 8
- Electrons in third energy level: 18
- Electrons in fourth energy level: 14
- Electrons in fifth energy level: 1

#### 44. Ruthenium

Symbol, Ru. The most common isotope has atomic weight 101.07. A rare element, classified as a transition metal. In pure form it is silver-colored. When mixed with platinum and/or palladium, this element can produce hard alloys that are useful in industrial bearings, the tips of pens, and in dental instruments. Ruthenium is highly resistant to corrosion, even by strong acids; it is added to some titanium alloys to improve durability. In nature, ruthenium is found along with platinum.

- Electrons in first energy level: 2
- Electrons in second energy level: 8
- Electrons in third energy level: 18

- Electrons in fourth energy level: 15
- Electrons in fifth energy level: 1

### 45. Rhodium

Symbol, Rh. The most common isotope has atomic weight 102.906. Classified as a transition metal. In its pure form it is silver-colored. Occurs in nature along with platinum and nickel. It is used in scientific work. In particular, it makes a good silvering for first-surface mirrors in optical devices and instruments. It is used as a plating material in jewelry manufacture.

- Electrons in first energy level: 2
- Electrons in second energy level: 8
- Electrons in third energy level: 18
- Electrons in fourth energy level: 16
- Electrons in fifth energy level: 1

#### 46. Palladium

Symbol, Pd. The most common isotope has atomic weight 106.42. Classified as a transition metal. In its pure form it is light gray to white. In nature, palladium is found with copper ore. It is used in certain types of medical instruments, in jewelry, and in photographic printing.

- Electrons in first energy level: 2
- Electrons in second energy level: 8
- Electrons in third energy level: 18
- Electrons in fourth energy level: 18
- Electrons in fifth energy level: 0

#### 47. Silver

Symbol, Ag. The most common isotope has atomic weight 107.87. Classified as a transition metal. In its pure form it is a bright, shiny, silverish-white color. An excellent conductor of electricity and heat. Resists corrosion. Used in circuits where low resistance and/or high Q factor (selectivity) are mandatory.

Also used for plating of electrical contacts. Certain silver compounds darken when exposed to infrared, visible light, or ultraviolet; this makes them useful in photographic film. Silver is considered a precious metal, and is used in the manufacture of jewelry and coins.

■ Electrons in first energy level: 2

■ Electrons in second energy level: 8

■ Electrons in third energy level: 18

■ Electrons in fourth energy level: 18

■ Electrons in fifth energy level: 1

## 48. Cadmium

Symbol, Cd. The most common isotope has atomic weight 112.41. Classified as a transition metal. In its pure form it is silver-colored. Used with nickel in the manufacture of rechargeable electrochemical cells. Also employed as a protective plating. Helium-cadmium lasers are used in compact disc mastering, holography, data storage, stereolithography, Raman spectroscopy, interferometry, industrial defect detection, and particle counting. Cadmium occurs as a byproduct in the process of refining zinc ores. Highly toxic, similar to lead. The disposal process is regulated by law in some communities.

■ Electrons in first energy level: 2

■ Electrons in second energy level: 8

■ Electrons in third energy level: 18

■ Electrons in fourth energy level: 18

■ Electrons in fifth energy level: 2

#### 49. Indium

Symbol, In. The most common isotope has atomic weight 114.82. A metallic element used as a dopant in semiconductor processing. In pure form it is silver-colored. In nature, it is often found along with zinc. Certain compounds of this element are used as semiconductors; indium antimonide is an example. Because of its durability, indium is used to coat mechanical bearings. In-

dustrial uses also include soldering, preforms, sputtering targets, and fusible alloys.

- Electrons in first energy level: 2
- Electrons in second energy level: 8
- Electrons in third energy level: 18
- Electrons in fourth energy level: 18
- Electrons in fifth energy level: 3

## 50. Tin

Symbol, Sn. The most common isotope has atomic weight 118.71. In pure form it is a white or grayish metal. It changes color (from white to gray) when it is cooled through a certain temperature range. It is ductile and malleable. Mixed with lead to manufacture solder. Tin foil is used to form the plates of some fixed capacitors. Compounds of tin can be used to manufacture resistors. Tin plating can protect metals against corrosion to a limited extent, although it is affected by strong acids. The element is toxic, in a manner similar to lead.

- Electrons in first energy level: 2
- Electrons in second energy level: 8
- Electrons in third energy level: 18
- Electrons in fourth energy level: 18
- Electrons in fifth energy level: 4

# 51. Antimony

Symbol, Sb. The most common isotope has atomic weight 121.76. Classified as a metalloid. In pure form, it is blue-white or blue-gray in color. Has a characteristic flakiness and brittleness. It is a comparatively poor electrical conductor. Burns with a bright glow. Used a dopant in the manufacture of N-type semiconductor material. The compound indium antimonide is used in some transistors, diodes, and integrated circuits. Industrially, antimony is used as a hardener for lead and also for certain plastics.

- Electrons in first energy level: 2
- Electrons in second energy level: 8
- Electrons in third energy level: 18
- Electrons in fourth energy level: 18
- Electrons in fifth energy level: 5

#### 52. Tellurium

Symbol, Te. The most common isotope has atomic weight 127.60. A rare metalloid element related to selenium. In pure form, it is silverish-white and has high luster. In nature it is found along with other metals such as copper. It has a characteristic brittleness. Electrically, this element is a semiconductor that exhibits photoconductive characteristics. Used in the manufacture of solid-state electronic devices, especially for use in temperature-sensing and light-sensing apparatus. Also used to color glass. If this element is inhaled, even in minuscule amounts, it causes an onion-like or garlic-like odor to appear on the breath.

- Electrons in first energy level: 2
- Electrons in second energy level: 8
- Electrons in third energy level: 18
- Electrons in fourth energy level: 18
- Electrons in fifth energy level: 6

## 53. lodine

Symbol, I. The most common isotope has atomic weight 126.905. A member of the halogen family. In pure form it has a black or purple-black color. Well known as a poison; solutions are used as a disinfectant for superficial skin wounds. Despite its toxicity in large amounts or high concentrations, iodine in trace amounts is an essential nutrient; the best sources are kelp and ocean shellfish. Radioactive isotopes of this element are used in medical radiology procedures. Solutions of the element can also be used as a dye. When dilute solutions of this element come into contact with starches, a characteristic dark purple stain is produced.

- Electrons in first energy level: 2
- Electrons in second energy level: 8
- Electrons in third energy level: 18
- Electrons in fourth energy level: 18
- Electrons in fifth energy level: 7

### 54. Xenon

Symbol, Xe. The most common isotope has atomic weight 131.29. Classified as a noble gas. Colorless and odorless; present in trace amounts in the earth's atmosphere. Also found in the atmosphere of Mars. Used in thyratrons, bubble chambers, electric lamps, flash tubes, and lasers. The xenon flash tube produces brilliant, blue-white visible output. Xenon gas can be isolated when air is liquefied. This element can combine with certain other elements, notably fluorine, hydrogen, and oxygen to form compounds. When put under extreme pressure, xenon becomes metallic.

- Electrons in first energy level: 2
- Electrons in second energy level: 8
- Electrons in third energy level: 18
- Electrons in fourth energy level: 18
- Electrons in fifth energy level: 8

## 55. Cesium

Symbol, Cs. Also spelled *caesium* (in Britain). The most common isotope has atomic weight 132.91. Classified as an alkali metal. In pure form, it is silver-white in color, is ductile, and is malleable. The oscillations of cesium atoms have been employed as an atomic time standard. The element can be used as the light-sensitive material in phototubes, and in arc lamps to produce infrared (IR) output. In vacuum tubes, cesium is used as a "getter" to remove residual traces of gas that remain after the evacuation process. The hydroxide of this element has extremely high pH, and is caustic.

- Electrons in first energy level: 2
- Electrons in second energy level: 8

- Electrons in third energy level: 18
- Electrons in fourth energy level: 18
- Electrons in fifth energy level: 8
- Electrons in sixth energy level: 1

#### 56. Barium

Symbol, Ba. The most common isotope has atomic weight 137.36. Classified as an alkaline earth. In pure form it is silverwhite in color, and is relatively soft; it is sometimes mistaken for lead. Various compounds of barium are used as dielectrics and ferroelectric materials. This element oxidizes readily. The oxides of barium and strontium are used as coatings of vacuumtube cathodes to increase electron emission. Barium is used in certain types of paint. Isotopes of barium have been used in the radiological diagnoses of digestive-system diseases.

- Electrons in first energy level: 2
- Electrons in second energy level: 8
- Electrons in third energy level: 18
- Electrons in fourth energy level: 18
- Electrons in fifth energy level: 8
- Electrons in sixth energy level: 2

#### 57. Lanthanum

Symbol, La. The most common isotope has atomic weight 138.906. Classified as a rare earth. In pure form it is white in color, malleable, and quite soft. Used in precision optical lenses. Lanthanum oxidizes easily, and reacts with a variety of other elements to form compounds. In nature, this element is found in various minerals. The process of isolating lanthanum from the other elements in these minerals is complicated and expensive.

- Electrons in first energy level: 2
- Electrons in second energy level: 8
- Electrons in third energy level: 18
- Electrons in fourth energy level: 18

- Electrons in fifth energy level: 9
- Electrons in sixth energy level: 2

## 58. Cerium

Symbol, Ce. The most common isotope has atomic weight 140.13. Classified as a rare earth. In pure form it is light silvery-gray. It reacts readily with various other elements, and is malleable and ductile. It oxidizes easily, and has been known to burn with a flame when exposed directly to air. There are numerous isotopes, some radioactive. Used in heat-resistant industrial alloys, despite its potential flammability in the presence of oxygen. It is commonly found in natural minerals.

- Electrons in first energy level: 2
- Electrons in second energy level: 8
- Electrons in third energy level: 18
- Electrons in fourth energy level: 20
- Electrons in fifth energy level: 8
- Electrons in sixth energy level: 2

# 59. Praseodymium

Symbol, Pr. The most common isotope has atomic weight 140.908. Classified as a rare earth. In pure form it is silvergray, soft, malleable, and ductile. When exposed to air, it develops a characteristic green coating of oxide, although it is not as highly reactive as cerium. This element is a component of the flint material used in cigarette lighters. It is also added to certain types of industrial glass. Praseodymium salts are found in various natural minerals.

- Electrons in first energy level: 2
- Electrons in second energy level: 8
- Electrons in third energy level: 18
- Electrons in fourth energy level: 21
- Electrons in fifth energy level: 8
- Electrons in sixth energy level: 2

## 60. Neodymium

Symbol, Nd. The most common isotope has atomic weight 144.24. Classified as a rare earth. In pure form it is shiny, and is silvery in color. Neodymium oxidizes rapidly. It is used in low-to-medium-power lasers along with yttrium/aluminum/garnet (YAG) crystal. This *neodymium-YAG laser* is employed in jobs where high precision is required. Neodymium is also used to tint glass. It is used in the manufacture of infrared (IR) filters, and is also a component of the flint material used in cigarette lighters.

- Electrons in first energy level: 2
- Electrons in second energy level: 8
- Electrons in third energy level: 18
- Electrons in fourth energy level: 22
- Electrons in fifth energy level: 8
- Electrons in sixth energy level: 2

## 61. Promethium

Symbol, Pm. Formerly called *illinium*. The most common isotope has atomic weight 145. Classified as a rare earth. In pure form it is gray in color, and is highly radioactive. Promethium is dangerous to handle because of this radioactivity. Derived from the fission of uranium, thorium, and plutonium. This element has not been found in nature on the earth's surface. An isotope of this element is used in specialized photovoltaic cells and batteries.

- Electrons in first energy level: 2
- Electrons in second energy level: 8
- Electrons in third energy level: 18
- Electrons in fourth energy level: 23
- Electrons in fifth energy level: 8
- Electrons in sixth energy level: 2

#### 62. Samarium

Symbol, Sm. The most common isotope has atomic weight 150.36. Classified as a rare earth. In pure form it is silvery-

white in color with high luster. It is comparatively stable in open air. Used in the manufacture of permanent magnets, and in specialized alloys. Also employed in nuclear reactors and in various electronic devices. In nature, samarium is found in minerals along with other rare-earth elements.

- Electrons in first energy level: 2
- Electrons in second energy level: 8
- Electrons in third energy level: 18
- Electrons in fourth energy level: 24
- Electrons in fifth energy level: 8
- Electrons in sixth energy level: 2

## 63. Europium

Symbol, Eu. The most common isotope has atomic weight 151.96. Classified as a rare earth. In pure form it is silver-gray in color, and has ductility similar to that of lead. This element oxidizes rapidly when exposed to open air. It reacts with other elements in a manner similar to calcium. It is used in CRT displays to produce a red color. It is also used in lasers, and as a neutron absorber in nuclear reactors. Europium is one of the rarest and most expensive of the rare-earth metals.

- Electrons in first energy level: 2
- Electrons in second energy level: 8
- Electrons in third energy level: 18
- Electrons in fourth energy level: 25
- Electrons in fifth energy level: 8
- Electrons in sixth energy level: 2

#### 64. Gadolinium

Symbol, Gd. The most common isotope has atomic weight 157.25. Classified as a rare earth. In pure form it is silver in color, is ductile, and is malleable. This element is fairly stable in dry air, but when the humidity is high it tends to oxidize. Compounds of this element are used in CRT phosphors. This element enhances the resistance of certain metallic alloys to oxidation, and also improves their ability to withstand heat.

The pure metal has ferromagnetic and superconductive properties. In nature, gadolinium is found along with other rare earths in various minerals.

- Electrons in first energy level: 2
- Electrons in second energy level: 8
- Electrons in third energy level: 18
- Electrons in fourth energy level: 25
- Electrons in fifth energy level: 9
- Electrons in sixth energy level: 2

## 65. Terbium

Symbol, Tb. The most common isotope has atomic weight 158.93. Classified as a rare earth. In pure form it is silver-gray, soft, malleable, and ductile. It is fairly stable when exposed to dry air. The oxide is used to provide green color in CRT displays. Sodium terbium borate is used in the semiconductor industry. In nature, it is found in minerals with other rare-earth elements.

- Electrons in first energy level: 2
- Electrons in second energy level: 8
- Electrons in third energy level: 18
- Electrons in fourth energy level: 27
- Electrons in fifth energy level: 8
- Electrons in sixth energy level: 2

# 66. Dysprosium

Symbol, Dy. The most common isotope has atomic weight 162.5. Classified as a rare earth. In pure form it is a bright, shiny silver color. It is soft and malleable, but it has a relatively high melting point. It is fairly stable when exposed to dry air. Dysprosium has ferromagnetic properties. It is used in certain types of lasers with vanadium. In nature, it is found in minerals with other rare-earth elements.

- Electrons in first energy level: 2
- Electrons in second energy level: 8

- Electrons in third energy level: 18
- Electrons in fourth energy level: 28
- Electrons in fifth energy level: 8
- Electrons in sixth energy level: 2

## 67. Holmium

Symbol, Ho. The most common isotope has atomic weight 164.93. Classified as a rare earth. In pure form it is silver in color. It is soft and malleable. It is fairly stable in dry air, but if the humidity or temperature are high, it oxidizes quickly. Forms ferromagnetic compounds. Used in nuclear reactors. In nature, it is found in minerals with other rare-earth elements.

- Electrons in first energy level: 2
- Electrons in second energy level: 8
- Electrons in third energy level: 18
- Electrons in fourth energy level: 29
- Electrons in fifth energy level: 8
- Electrons in sixth energy level: 2

#### 68. Erbium

Symbol, Er. The most common isotope has atomic weight 167.26. Classified as a rare earth. In pure form it is silverish, soft, malleable, and ductile. This element is comparatively stable when exposed to air. Erbium can be added to vanadium to soften that element. Several of the isotopes are radioactive. This element is used in the manufacture of certain ceramics; erbium oxide has a pink tint and is sometimes used to color glass. In nature, it is found in minerals with other rare-earth elements.

- Electrons in first energy level: 2
- Electrons in second energy level: 8
- Electrons in third energy level: 18
- Electrons in fourth energy level: 30
- Electrons in fifth energy level: 8
- Electrons in sixth energy level: 2

## 69. Thulium

Symbol, Tm. The most common isotope has atomic weight 168.93. Classified as a rare earth. In pure form, this element is grayish in color, soft, malleable, and ductile. The natural isotope is stable. Used in power supplies for X-ray generating equipment. Compounds of this element are used in ferromagnetic materials that maintain low loss at ultra-high and microwave frequencies. In nature, it is found in minerals with other rare-earth elements, although it is comparatively rare.

- Electrons in first energy level: 2
- Electrons in second energy level: 8
- Electrons in third energy level: 18
- Electrons in fourth energy level: 31
- Electrons in fifth energy level: 8
- Electrons in sixth energy level: 2

## 70. Ytterbium

Symbol, Yb. The most common isotope has atomic weight 173.04. Classified as a rare earth. In pure form it is silver-white in color, soft, malleable, and ductile. It is somewhat susceptible to oxidation if exposed to air, especially if the humidity is high. Ytterbium is used in the manufacture of some stainless steel alloys. Has been used in portable X-ray generating equipment. One form of this element behaves as a pressure-sensitive semi-conductor under high pressure. Derived from various ores including gadolinite and monazite.

- Electrons in first energy level: 2
- Electrons in second energy level: 8
- Electrons in third energy level: 18
- Electrons in fourth energy level: 32
- Electrons in fifth energy level: 8
- Electrons in sixth energy level: 2

#### 71. Lutetium

Symbol, Lu. The most common isotope has atomic weight 174.967. Classified as a rare earth. In its pure form, it is silver-

white and radioactive, with a half-life on the order of thousands of millions of years. It is fairly resistant to corrosion. This element has been used as a catalyst in certain industrial processes. In nature, it is found in minerals along with other rare-earth elements, but is difficult to separate and purify.

- Electrons in first energy level: 2
- Electrons in second energy level: 8
- Electrons in third energy level: 18
- Electrons in fourth energy level: 32
- Electrons in fifth energy level: 9
- Electrons in sixth energy level: 2

## 72. Hafnium

Symbol, Hf. The most common isotope has atomic weight 178.49. Classified as a transition metal. In pure form, it is silver-colored, shiny, and ductile. This element is highly corrosion-resistant. It readily emits electrons and absorbs neutrons. Used in nuclear reactors, incandescent lamps, and gas-filled lamps. Also used as a "getter" to remove residual gases from vacuum tubes. In nature, it is found in minerals with zirconium. It is difficult to separate pure hafnium from these minerals.

- Electrons in first energy level: 2
- Electrons in second energy level: 8
- Electrons in third energy level: 18
- Electrons in fourth energy level: 32
- Electrons in fifth energy level: 10
- Electrons in sixth energy level: 2

## 73. Tantalum

Symbol, Ta. The most common isotope has atomic weight 180.95. Classified as a transition metal; an element of the vanadium family. In pure form it is grayish-silver in color, ductile, and hard, with a high melting point. This element is highly resistant to corrosion at moderate temperatures. It is used in the manufacture of high-capacitance, close-tolerance electrolytic capacitors. Also used in the elements of vacuum tubes, in some

camera lenses, and in the manufacture of diodes and resistors. The chemical and pharmaceutical industries use tantalum, which is not affected by body fluids, to manufacture various products. This element is resistant to corrosion and is used in hostile industrial environments.

■ Electrons in first energy level: 2

■ Electrons in second energy level: 8

■ Electrons in third energy level: 18

■ Electrons in fourth energy level: 32

■ Electrons in fifth energy level: 11

■ Electrons in sixth energy level: 2

# 74. Tungsten

Symbol, W. Also known as *wolfram*. The most common isotope has atomic weight 183.85. Classified as a transition metal. In pure form it is silver-colored. It has an extremely high melting point, is known for its high tensile strength, and is relatively resistant to corrosion. Used in switch and relay contacts, in the filaments of electron tubes, and as the filaments in incandescent lamps. Also employed as the anodes of X-ray tubes, and in sealing between glass and metal. Alloys containing tungsten are used in cutting tools. Compounds of tungsten are used in paints, leather tanning, and fluorescent lamps.

■ Electrons in first energy level: 2

■ Electrons in second energy level: 8

■ Electrons in third energy level: 18

■ Electrons in fourth energy level: 32

■ Electrons in fifth energy level: 12

■ Electrons in sixth energy level: 2

## 75. Rhenium

Symbol, Re. The most common isotope has atomic weight 186.207. Classified as a transition metal. In pure form it is silver-white, has high density, and has a high melting point. Annealed rhenium is ductile, and can be drawn easily into wire. Used in thermocouples, mass spectrography equipment, flash

lamps, and durable high-voltage electrical contacts. Alloyed with molybdenum, this element becomes superconductive at approximately -263 degrees Celsius. In nature, it is found with copper-sulfide ore.

- Electrons in first energy level: 2
- Electrons in second energy level: 8
- Electrons in third energy level: 18
- Electrons in fourth energy level: 32
- Electrons in fifth energy level: 13
- Electrons in sixth energy level: 2

#### 76. Osmium

Symbol, Os. The most common isotope has atomic weight 190.2. A transition metal of the platinum group. In pure form, it is bluish-silver in color, dense, hard, and brittle. Known for durability. Alloys containing osmium are used in lamp filaments, electrical contacts, the tips of writing instruments, and the bearings of precision analog electromechanical meters. This element is dangerous if it gets into the air, even in low concentrations. In nature it is found in mineral deposits with platinum and nickel.

- Electrons in first energy level: 2
- Electrons in second energy level: 8
- Electrons in third energy level: 18
- Electrons in fourth energy level: 32
- Electrons in fifth energy level: 14
- Electrons in sixth energy level: 2

## 77. Iridium

Symbol, Ir. The most common isotope has atomic weight 192.22. A transition metal of the platinum group. In pure form, it is yellowish-white in color with high luster; it is hard, brittle, and has high density. It is extremely resistant to corrosion. It is used as a hardening agent for platinum. Because of its durability, it is used in bearings, writing-instrument tips, and electrical contacts that must open and close frequently. Salts of this element

have various bright colors. It is somewhat famous as a component of the standard meter bar in Paris, France. Occurs naturally along with platinum and nickel.

■ Electrons in first energy level: 2

■ Electrons in second energy level: 8

■ Electrons in third energy level: 18

■ Electrons in fourth energy level: 32

■ Electrons in fifth energy level: 15

■ Electrons in sixth energy level: 2

#### 78. Platinum

Symbol, Pt. The most common isotope has atomic weight 195.08. Classified as a transition metal. In pure form, it has a brilliant, shiny, white luster. It is malleable and ductile. This element resists corrosion; used as a coating for electrodes and switch contacts in electronic and computer systems. Also used in specialized vacuum tubes, and in thermocouple-type meters. An alloy of platinum and cobalt is used in the manufacture of strong permanent magnets. In some applications it acts as a catalyst. Platinum expands and contracts with temperature changes in a manner similar to lime-silica glass, so it is used as the electrode material in evacuated tubes made from this type of glass. In nature, platinum is found along with other metals in the same group.

■ Electrons in first energy level: 2

• Electrons in second energy level: 8

■ Electrons in third energy level: 18

■ Electrons in fourth energy level: 32

■ Electrons in fifth energy level: 17

■ Electrons in sixth energy level: 1

## 79. Gold

Symbol, Au. The most common isotope has atomic weight 196.967. A transition metal. In pure form it is shiny, yellowish, ductile, malleable, and comparatively soft. Gold resists corrosion, and is used as a coating for electrodes and switch contacts

in electronic and computer systems. Also used in specialized semiconductor devices as electrodes or as a dopant. It is most well known for its use in jewelry. A radioactive isotope of this element is used for treating certain types of cancer. A compound of gold and sodium is used for treating arthritis. In nature, gold is found free, often appearing as shiny nuggets or grains recognizable to the trained eye.

- Electrons in first energy level: 2
- Electrons in second energy level: 8
- Electrons in third energy level: 18
- Electrons in fourth energy level: 32
- Electrons in fifth energy level: 18
- Electrons in sixth energy level: 1

## 80. Mercury

Symbol, Hg. The most common isotope has atomic weight 200.59. Classified as a transition metal. In pure form, it is silver-colored and liquid at room temperature. It is a relatively poor conductor of heat, but a good conductor of electric current. Used in switches, relays, high-voltage rectifiers, high-vacuum pumps, lamps, barometers, thermometers, and electrochemical cells. It is also used in the manufacture of certain pesticides. It forms compounds with many other elements. Mercury salts are used in certain explosives devices and paints. The element is highly toxic. It has been identified as a major pollutant in some lakes and streams. It is not often found pure in nature. It is usually obtained by heating the mineral *cinnabar*.

- Electrons in first energy level: 2
- Electrons in second energy level: 8
- Electrons in third energy level: 18
- Electrons in fourth energy level: 32
- Electrons in fifth energy level: 18
- Electrons in sixth energy level: 2

## 81. Thallium

Symbol, Tl. The most common isotope has atomic weight 204.38. A metallic element. In pure form it is bluish-gray or dull gray, soft, malleable, and ductile. Compounds of this element exhibit photoconductivity, and are used in photoelectric cells at infrared (IR) wavelengths. The element has been tested in the treatment of certain skin infections, but because of its toxicity and the fact that it may be carcinogenic, it has not gained widespread medical acceptance. Compounds of thallium are used in the manufacture of pesticides, special glass, and in high-refraction optics. Thallium occurs in various natural minerals, and is commonly found in ores containing zinc and lead.

- Electrons in first energy level: 2
- Electrons in second energy level: 8
- Electrons in third energy level: 18
- Electrons in fourth energy level: 32
- Electrons in fifth energy level: 18
- Electrons in sixth energy level: 3

## 82. Lead

Symbol, Pb. The most common isotope has atomic weight 207.2. A metallic element. In pure form it is dull gray or blue-gray, soft, and malleable. It is a relatively poor conductor of electric current. Exhibits relatively low melting temperature. Lead is corrosion-resistant and has historically been used to contain caustic substances. It was used for thousands of years in plumbing, but recently has been replaced by copper or plastic because lead is toxic. Used in rechargeable cells and batteries, and as fuse elements. Lead is alloyed with tin to make solder for use in electronic equipment. It is also employed as a shield against ionizing radiation, as a sound absorber, and in the manufacture of certain types of glass. This element is rare in nature; it is usually obtained from the mineral *galena*.

- Electrons in first energy level: 2
- Electrons in second energy level: 8

- Electrons in third energy level: 18
- Electrons in fourth energy level: 32
- Electrons in fifth energy level: 18
- Electrons in sixth energy level: 4

## 83. Bismuth

Symbol, Bi. The most common isotope has atomic weight 208.98. A metallic element. In pure form it is pinkish-white and brittle. Exhibits magnetoresistive properties. Bismuth is an extremely poor conductor of heat and electricity. When a sample of the element is subjected to a magnetic field, its electrical conductivity decreases. Used in fuses, thermocouples, thermocouple type meters, and nuclear reactors. Also used in skin cosmetics. Compounds of this element are used in medicine for the relief of mild gastrointestinal upset. Alloys containing bismuth have low melting points, and are used in fire-detection systems. The element is found pure in nature, but industrially it is obtained from the refining of metals.

- Electrons in first energy level: 2
- Electrons in second energy level: 8
- Electrons in third energy level: 18
- Electrons in fourth energy level: 32
- Electrons in fifth energy level: 18
- Electrons in sixth energy level: 5

#### 84. Polonium

Symbol, Po. The most common isotope has atomic weight 209. Classified as a metalloid. It is produced from the decay of radium and is sometimes called *radium-F*. Polonium is radioactive; it emits primarily alpha particles. The half-life depends on the isotope and can range from a few weeks to more than 100 years. Polonium is dangerous to handle and can be deadly when ingested because of the ionizing radiation it emits. It is rare in nature, and occurs in *pitchblende* ore along with uranium. Polonium can be obtained in the laboratory by subjecting bismuth to high-speed neutron bombardment.

- Electrons in first energy level: 2
- Electrons in second energy level: 8
- Electrons in third energy level: 18
- Electrons in fourth energy level: 32
- Electrons in fifth energy level: 18
- Electrons in sixth energy level: 6

## 85. Astatine

Symbol, At. The most common isotope has atomic weight 210. Formerly called *alabamine*. Classified as a halogen. The element is radioactive, and is believed to accumulate in the thyroid gland in a manner similar to iodine. It is produced from radioactive decay; it can also be obtained in the laboratory by subjecting bismuth to alpha-particle bombardment. This element is extremely rare in nature.

- Electrons in first energy level: 2
- Electrons in second energy level: 8
- Electrons in third energy level: 18
- Electrons in fourth energy level: 32
- Electrons in fifth energy level: 18
- Electrons in sixth energy level: 7

## 86. Radon

Symbol, Rn. The most common isotope has atomic weight 222. Classified as a noble gas. It is radioactive, emitting primarily alpha particles, and has a short half-life. Radon is a colorless gas that results from the disintegration of radium. This gas has been found in basements, subterranean mines, caverns, and other enclosed underground spaces. It has also been observed dissolved in some mineral springs. Used in medical radiation therapy. Known to contribute to lung cancer if regularly inhaled over a long period of time.

- Electrons in first energy level: 2
- Electrons in second energy level: 8

- Electrons in third energy level: 18
- Electrons in fourth energy level: 32
- Electrons in fifth energy level: 18
- Electrons in sixth energy level: 8

## 87. Francium

Symbol, Fr. The most common isotope has atomic weight 223. Classified as an alkali metal. This element is radioactive, and all isotopes decay rapidly. Produced as a result of the radioactive disintegration of actinium. It can also be obtained in the laboratory by subjecting thorium to high-speed proton bombardment. But because of its unstable nature, it is impractical to isolate pure francium.

- Electrons in first energy level: 2
- Electrons in second energy level: 8
- Electrons in third energy level: 18
- Electrons in fourth energy level: 32
- Electrons in fifth energy level: 18
- Electrons in sixth energy level: 8
- Electrons in seventh energy level: 1

#### 88. Radium

Symbol, Ra. The most common isotope has atomic weight 226. Classified as an alkaline earth. In pure form it is silver-gray, but darkens quickly when exposed to air. This element is radioactive, emitting alpha particles, beta particles, and gamma rays. It has a moderately long half-life. Radium is used in the treatment of certain cancers. The element is luminescent and was used at one time in "glow-in-the-dark" wristwatches. Radium releases radon gas slowly over time. It occurs naturally with uranium in pitchblende ore.

- Electrons in first energy level: 2
- Electrons in second energy level: 8
- Electrons in third energy level: 18

- Electrons in fourth energy level: 32
- Electrons in fifth energy level: 18
- Electrons in sixth energy level: 8
- Electrons in seventh energy level: 2

### 89. Actinium

Symbol, Ac. The most common isotope has atomic weight 227. Classified as a rare earth. In pure form it is silver-gray in color. This element is radioactive, emitting beta particles. The most common isotope has a half-life of 21.6 years. It behaves in a manner similar to lanthanum. In nature, it is found along with uranium.

- Electrons in first energy level: 2
- Electrons in second energy level: 8
- Electrons in third energy level: 18
- Electrons in fourth energy level: 32
- Electrons in fifth energy level: 18
- Electrons in sixth energy level: 9
- Electrons in seventh energy level: 2

#### 90. Thorium

Symbol, Th. The most common isotope has atomic weight 232.038. Classified as a rare earth, and a member of the actinide series. In pure form it is silver-colored, soft, ductile, and malleable. It is fairly stable in air, but gradually darkens. The naturally-occurring isotope is radioactive, emitting alpha particles, and has an extremely long half-life, on the order of several billion years. Some isotopes are used in specialized alloys and compounds, in the manufacture of photoelectric cells, and to coat the tungsten in electron-tube and incandescent-lamp filaments. When heated sufficiently, thorium burns with a brilliant white light. This element is fairly abundant in nature, existing in *thorite* and *monazite* ores. It holds promise as a source of nuclear energy for the future. The energy released by the radioactive decay of thorium and uranium is believed to be responsible for much of the internal heating of the earth.

- Electrons in first energy level: 2
- Electrons in second energy level: 8
- Electrons in third energy level: 18
- Electrons in fourth energy level: 32
- Electrons in fifth energy level: 18
- Electrons in sixth energy level: 10
- Electrons in seventh energy level: 2

## 91. Protactinium

Symbol, Pa. Formerly called *protoactinium*. The most common isotope has atomic weight 231.036. Classified as a rare earth. In pure form it is silver-colored. It is stable in air, and is dangerously radioactive, emitting alpha particles. The most common isotope has a half-life of about 33,000 years. This element is produced from the fission of uranium, plutonium, and thorium. It occurs naturally along with uranium in pitchblende ore, but is much less abundant than uranium.

- Electrons in first energy level: 2
- Electrons in second energy level: 8
- Electrons in third energy level: 18
- Electrons in fourth energy level: 32
- Electrons in fifth energy level: 20
- Electrons in sixth energy level: 9
- Electrons in seventh energy level: 2

## 92. Uranium

Symbol, U. The most common isotope has atomic weight 238.029. Classified as a rare earth. In pure form it is silver-colored, malleable, and ductile. In oxidizes readily when exposed to air. Uranium is toxic as well as dangerously radioactive. The naturally occurring isotope emits neutrons and gamma rays, and has a half life of 4.5 billion years. It is probably best known as fuel for nuclear fission reactors. The element is also employed in a variety of industrial and aerospace appli-

cations. Uranium occurs naturally in *carnotite*, pitchblende, and various other ores. The energy released by the radioactive decay of uranium and thorium is believed to be responsible for much of the internal heating of the earth.

■ Electrons in first energy level: 2

■ Electrons in second energy level: 8

■ Electrons in third energy level: 18

■ Electrons in fourth energy level: 32

■ Electrons in fifth energy level: 21

■ Electrons in sixth energy level: 9

■ Electrons in seventh energy level: 2

# 93. Neptunium

Symbol, Np. The most common isotope has atomic weight 237. Classified as a rare earth. In pure form it is silver-colored, and reacts with various other elements to form compounds. It is used in some neutron-detection devices. Neptunium is primarily a human-made element; it occurs naturally in minute amounts.

■ Electrons in first energy level: 2

■ Electrons in second energy level: 8

■ Electrons in third energy level: 18

■ Electrons in fourth energy level: 32

■ Electrons in fifth energy level: 23

■ Electrons in sixth energy level: 8

■ Electrons in seventh energy level: 2

#### 94. Plutonium

Symbol, Pu. The most common isotope has atomic weight 244. Classified as a rare earth. In pure form it is silver-colored; when it is exposed to air, a yellow oxide layer forms. Plutonium reacts with various other elements to form compounds. It is used in nuclear reactors, and in the manufacture of nuclear bombs. It is dangerous because of the high level of ionizing radiation it

emits, and because it can explode if a quantity reaches the critical mass. Plutonium is primarily a human-made element; it occurs naturally in minute amounts.

- Electrons in first energy level: 2
- Electrons in second energy level: 8
- Electrons in third energy level: 18
- Electrons in fourth energy level: 32
- Electrons in fifth energy level: 24
- Electrons in sixth energy level: 8
- Electrons in seventh energy level: 2

#### 95. Americium

Symbol, Am. The most common isotope has atomic weight 243. Classified as a rare earth. In pure form it is silver-white and malleable; it oxidizes slowly when exposed to air. Used in high-tech smoke detectors. This element, like most transuranic elements, is dangerously radioactive. Americium is a human-made element, not known to occur in nature.

- Electrons in first energy level: 2
- Electrons in second energy level: 8
- Electrons in third energy level: 18
- Electrons in fourth energy level: 32
- Electrons in fifth energy level: 25
- Electrons in sixth energy level: 8
- Electrons in seventh energy level: 2

## 96. Curium

Symbol, Cm. The most common isotope has atomic weight 247. Classified as a rare earth. In pure form it is silvery in color, and it reacts readily with various other elements. This element, like most transuranic elements, is dangerously radioactive. When humans are exposed for long periods, the element can accumulate in the bones and interfere with blood production. It holds some promise as a power source. Curium is a human-

made element, not known to occur in nature, although minute amounts might exist in some minerals.

- Electrons in first energy level: 2
- Electrons in second energy level: 8
- Electrons in third energy level: 18
- Electrons in fourth energy level: 32
- Electrons in fifth energy level: 25
- Electrons in sixth energy level: 9
- Electrons in seventh energy level: 2

## 97. Berkelium

Symbol, Bk. The most common isotope has atomic weight 247. Classified as a rare earth. It is radioactive with a short half-life. Berkelium is a human-made element, and is not known to occur in nature.

- Electrons in first energy level: 2
- Electrons in second energy level: 8
- Electrons in third energy level: 18
- Electrons in fourth energy level: 32
- Electrons in fifth energy level: 26
- Electrons in sixth energy level: 9
- Electrons in seventh energy level: 2

#### 98. Californium

Symbol, Cf. The most common isotope has atomic weight 251. Classified as a rare earth. It is radioactive, emitting neutrons in large quantities. Californium is used as a portable source of neutrons, and in the process of locating precious-metal deposits. It has a short half-life. It is a human-made element, not known to occur in nature.

- Electrons in first energy level: 2
- Electrons in second energy level: 8
- Electrons in third energy level: 18

- Electrons in fourth energy level: 32
- Electrons in fifth energy level: 28
- Electrons in sixth energy level: 8
- Electrons in seventh energy level: 2

#### 99. Einsteinium

Symbol, E or Es. The most common isotope has atomic weight 252. Classified as a rare earth. It is radioactive with a short half-life. Einsteinium is a human-made element, and is not known to occur in nature.

- Electrons in first energy level: 2
- Electrons in second energy level: 8
- Electrons in third energy level: 18
- Electrons in fourth energy level: 32
- Electrons in fifth energy level: 29
- Electrons in sixth energy level: 8
- Electrons in seventh energy level: 2

#### 100. Fermium

Symbol, Fm. The most common isotope has atomic weight 257. Classified as a rare earth. It has a short half-life, is human-made, and is not known to occur in nature.

- Electrons in first energy level: 2
- Electrons in second energy level: 8
- Electrons in third energy level: 18
- Electrons in fourth energy level: 32
- Electrons in fifth energy level: 30
- Electrons in sixth energy level: 8
- Electrons in seventh energy level: 2

#### 101. Mendelevium

Symbol, Md or Mv. The most common isotope has atomic weight 258. Classified as a rare earth. It has a short half-life, is human-made, and is not known to occur in nature.

- Electrons in first energy level: 2
- Electrons in second energy level: 8
- Electrons in third energy level: 18
- Electrons in fourth energy level: 32
- Electrons in fifth energy level: 31
- Electrons in sixth energy level: 8
- Electrons in seventh energy level: 2

## 102. Nobelium

Symbol, No. The most common isotope has atomic weight 259. Classified as a rare earth. It has a short half-life (seconds or minutes, depending on the isotope), is human-made, and is not known to occur in nature.

- Electrons in first energy level: 2
- Electrons in second energy level: 8
- Electrons in third energy level: 18
- Electrons in fourth energy level: 32
- Electrons in fifth energy level: 32
- Electrons in sixth energy level: 8
- Electrons in seventh energy level: 2

#### 103. Lawrencium

Symbol, Lr or Lw. The most common isotope has atomic weight 262. Classified as a rare earth. It has a half life less than one minute, is human-made, and is not known to occur in nature.

- Electrons in first energy level: 2
- Electrons in second energy level: 8
- Electrons in third energy level: 18
- Electrons in fourth energy level: 32
- Electrons in fifth energy level: 32
- Electrons in sixth energy level: 9
- Electrons in seventh energy level: 2

## 104. Rutherfordium

Symbol, Rf. Also called *unnilquadium* (Unq) and *Kurchatovium* (Ku). The most common isotope has atomic weight 261. Classified as a transition metal. It has a half-life on the order of a few seconds to a few tenths of a second (depending on the isotope), is human-made, and is not known to occur in nature.

- Electrons in first energy level: 2
- Electrons in second energy level: 8
- Electrons in third energy level: 18
- Electrons in fourth energy level: 32
- Electrons in fifth energy level: 32
- Electrons in sixth energy level: 10
- Electrons in seventh energy level: 2

## 105. Dubnium

Symbol, Db. Also called *unnilpentium* (Unp) and *Hahnium* (Ha). The most common isotope has atomic weight 262. Classified as a transition metal. It has a half-life on the order of a few seconds to a few tenths of a second (depending on the isotope), is human-made, and is not known to occur in nature.

- Electrons in first energy level: 2
- Electrons in second energy level: 8
- Electrons in third energy level: 18
- Electrons in fourth energy level: 32
- Electrons in fifth energy level: 32
- Electrons in sixth energy level: 11
- Electrons in seventh energy level: 2

# 106. Seaborgium

Symbol, Sg. Also called unnilhexium (Unh). The most common isotope has atomic weight 263. Classified as a transition metal. It has a half-life on the order of one second or less, is humanmade, and is not known to occur in nature.

- Electrons in first energy level: 2
- Electrons in second energy level: 8
- Electrons in third energy level: 18
- Electrons in fourth energy level: 32
- Electrons in fifth energy level: 32
- Electrons in sixth energy level: 12
- Electrons in seventh energy level: 2

### 107. Bohrium

Symbol, Bh. Also called *unnilseptium* (Uns). The most common isotope has atomic weight 262. Classified as a transition metal. It is human-made, and is not known to occur in nature.

- Electrons in first energy level: 2
- Electrons in second energy level: 8
- Electrons in third energy level: 18
- Electrons in fourth energy level: 32
- Electrons in fifth energy level: 32
- Electrons in sixth energy level: 13
- Electrons in seventh energy level: 2

## 108. Hassium

Symbol, Hs. Also called *unniloctium* (Uno). The most common isotope has atomic weight 265. Classified as a transition metal. It is human-made, and not known to occur in nature.

- Electrons in first energy level: 2
- Electrons in second energy level: 8
- Electrons in third energy level: 18
- Electrons in fourth energy level: 32
- Electrons in fifth energy level: 32
- Electrons in sixth energy level: 14
- Electrons in seventh energy level: 2

## 109. Meitnerium

Symbol, Mt. Also called *unnilenium* (Une). The most common isotope has atomic weight 266. Classified as a transition metal. It is human-made, and not known to occur in nature.

- Electrons in first energy level: 2
- Electrons in second energy level: 8
- Electrons in third energy level: 18
- Electrons in fourth energy level: 32
- Electrons in fifth energy level: 32
- Electrons in sixth energy level: 15
- Electrons in seventh energy level: 2

## 110. Ununnilium

Symbol, Uun. The most common isotope has atomic weight 269. Classified as a transition metal. It is human-made, and not known to occur in nature.

- Electrons in first energy level: 2
- Electrons in second energy level: 8
- Electrons in third energy level: 18
- Electrons in fourth energy level: 32
- Electrons in fifth energy level: 32
- Electrons in sixth energy level: 17
- Electrons in seventh energy level: 1

## 111. Unununium

Symbol, Uuu. The most common isotope has atomic weight 272. Classified as a transition metal. It is human-made, and not known to occur in nature.

- Electrons in first energy level: 2
- Electrons in second energy level: 8
- Electrons in third energy level: 18
- Electrons in fourth energy level: 32

- Electrons in fifth energy level: 32
- Electrons in sixth energy level: 18
- Electrons in seventh energy level: 1

#### 112. Ununbium

Symbol, Uub. The most common isotope has atomic weight 277. Classified as a transition metal. It is human-made, and not known to occur in nature.

- Electrons in first energy level: 2
- Electrons in second energy level: 8
- Electrons in third energy level: 18
- Electrons in fourth energy level: 32
- Electrons in fifth energy level: 32
- Electrons in sixth energy level: 18
- Electrons in seventh energy level: 2

## 113.

As of this writing, no identifiable atoms of an element with atomic number 113 have been reported. The synthesis of or appearance of such an atom is believed possible because of the observation of ununqadium (Uuq, element 114) in the laboratory.

# 114. Ununquadium

Symbol, Uuq. The most common isotope has atomic weight 285. First reported in January 1999. It is human-made, and not known to occur in nature.

#### 115.

As of this writing, no identifiable atoms of an element with atomic number 115 have been reported. The synthesis or appearance of such an atom is believed possible, because of the observation of ununhexium (Uuh, element 116) in the laboratory.

## 116. Ununhexium

Symbol, Uuh. The most common isotope has atomic weight 289. First reported in January 1999. It is a decomposition product of ununoctium, and it in turn decomposes into ununquadium. It is not known to occur in nature.

#### 117.

As of this writing, no identifiable atoms of an element with atomic number 117 have been reported. The synthesis or appearance of such an atom is believed possible, because of the observation of ununoctium (Uuo, element 118) in the laboratory.

#### 118. Ununoctium

Symbol, Uuo. The most common isotope has atomic weight 293. It is the result of the fusion of krypton and lead, and decomposes into ununhexium. It is not known to occur in nature.

# **Chemical Compounds and Mixtures**

The following is a list of some chemical combinations used in scientific and industrial components, devices, and systems.

#### Alnico

Trade name for an alloy used in strong permanent magnets. Contains aluminum, nickel, and cobalt. Sometimes also contains copper and/or titanium.

#### Alumel

Trade name for an alloy used in thermocouple devices. Composed of nickel (three parts) and aluminum (one part).

#### **Alumina**

Trade name for an aluminum-oxide ceramic used in electron tube insulators and as a substrate in the fabrication of thin-film circuits.

## Aluminum antimonide

Formula, AlSb. A crystalline compound useful as a semiconductor dopant.

### **Barium-strontium oxides**

The combined oxides of barium and strontium, employed as coatings of vacuum-tube cathodes to increase electron emission at relatively low temperatures.

#### **Barium-strontium titanate**

A compound of barium, strontium, oxygen, and titanium, used as a ceramic dielectric material. Exhibits ferroelectric properties and a high dielectric constant.

## **Barium titanate**

Formula, BaTiO<sub>2</sub>. A ceramic employed as the dielectric in capacitors. Has a high dielectric constant and some ferroelectric properties.

# Beryllia

Formula, BeO. Trade name for beryllium oxide, used in various forms as an insulator and structural element (as in resistor cores).

#### Cadmium borate

Formula,  $(CdO + B_2O_3)$ : Mn. Used as a phosphor coating in CRT screens; characteristic fluorescence is green or orange.

#### Cadmium selenide

A compound consisting of cadmium and selenium. Exhibits photoconductive properties. Useful as a semiconductor in photoelectric cells.

#### Cadmium silicate

Formula, CdO + SiO<sub>2</sub>. Used as a phosphor coating in CRT screens; characteristic fluorescence is orange-yellow.

## Cadmium sulfide

A compound consisting of cadmium and sulfur. Exhibits photoconductive properties. Useful as a semiconductor in photoelectric cells.

## Cadmium tungstate

Formula, CdO + WO<sub>3</sub>. Used as a phosphor coating in CRT screens; characteristic fluorescence is blue-white.

# Calcium phosphate

Formula, Ca<sub>3</sub>(PO<sub>4</sub>)<sub>2</sub>. Used as a phosphor coating in CRT screens; characteristic fluorescence is white.

## Calcium silicate

Formula,  $(CaO + SiO_2)$ : Mn. Used as a phosphor coating in CRT screens; characteristic fluorescence ranges from orange to green.

# Calcium tungstate

Formula, CaWO<sub>4</sub>. Used as a phosphor coating in CRT screens; characteristic fluorescence is blue.

## **Chromel**

Trade name for a nickel/chromium/iron alloy that is used in the manufacture of thermocouples.

#### Chromium dioxide

Formula, CrO<sub>2</sub>. Used in the manufacture of specialized thermocouples and recording tape.

#### Constantan

Trade name for an alloy of copper and nickel, used in thermocouples and standard resistors.

# Copper oxides and sulfides

Compounds with semiconducting properties, occasionally used in the manufacture of rectifiers, meters, modulators, and photocells. These compounds have been largely replaced by silicon in recent years.

## **Ferrite**

Trade name for a ferromagnetic material consisting of iron oxide and one or more other metals. Used as core material for inductors and switching elements. Also used in CRT deflection coils, and in loopstick receiving antennas at very low, low, medium, and high radio frequencies.

## Gallium arsenide

Formula, GaAs. A compound of gallium and arsenic, used as a semiconductor material in low-noise diodes, varactors, and FETs.

## Gallium phosphide

A compound of gallium and phosphorus, used as a semiconductor material in light-emitting diodes (LEDs).

#### Garnet

A mineral containing silicon and various other elements, forming a hard crystalline material. Mixed with aluminum and yttrium, garnet is used in solid-state lasers.

### Germanium dioxide

Formula, GeO<sub>2</sub>. A gray or white powder obtainable from various sources; it is reduced in an atmosphere of hydrogen or helium to yield elemental germanium.

#### Helium/neon

Abbreviation, He-Ne. A mixture of these two gases is used in low-cost lasers for various applications. The output is in the red part of the visible spectrum.

#### Indium antimonide

A combination of indium and antimony, used in the manufacture of semiconductor components.

#### Iron oxides

Compounds consisting of iron and oxygen. The most familiar example is common rust. Used in specialized rechargeable cells and batteries.

# Lead peroxide

A compound used as a constituent of the positive electrodes in lead-acid electrochemical storage cells and batteries.

# Magnesium fluoride

Used as a phosphor coating on the screens of long-persistence CRTs. The fluorescence is orange.

# Magnesium silicate

Used as a phosphor coating on the screens of CRTs. Fluorescence is orange-red.

# Magnesium tungstate

Used as a phosphor coating on the screens of CRTs. Fluorescence is blue-white.

# Magnet steel

A high-retentivity alloy of chromium, cobalt, manganese, steel, and tungsten, employed in the manufacture of permanent magnets.

# Manganese dioxide

Formula, MnO<sub>2</sub>. Mixed with powdered carbon and used as a depolarizing agent in electrochemical dry cells.

# Manganin

Trade name for a low-temperature-coefficient alloy used in making wire for precision resistors. Consists of copper 84 percent, manganese 12 percent, and nickel 4 percent.

## Monel

Trade name for an alloy primarily consisting of nickel, copper, iron, manganese, and trace amounts of various other metals.

#### Mercuric iodide

Formula, HgI<sub>2</sub>. A compound whose crystals are used as detectors in high-resolution gamma-ray spectroscopy.

#### Mercuric oxide

A compound used in the cathodes of electrochemical mercury cells and batteries.

# Mercury cadmium telluride

Formula HgCdTe. An alloy used as a semiconductor in transistors, integrated circuits, and IR detectors.

# Neodymium/yttrium/aluminum/garnet

Abbreviation, neodymium-YAG. A mixture used in low-power, solid-state lasers. Employed in medical applications and other jobs where high precision is required.

#### **Nichrome**

Trade name for a nickel-chromium alloy used in the form of a wire or strip for resistors and heater elements.

#### Nickel/cadmium

Abbreviation, NiCd or NICAD. A mixture used in rechargeable electrochemical cells and batteries.

# Nickel hydroxide

A compound used in rechargeable electrochemical power supplies. Examples are nickel/cadmium (NiCd or NICAD) and nickel/metal hydride (NiMH) batteries, used in older notebook computers.

# Nickel/iron

A mixture used as a specialized rechargeable electrochemical cell in which the active positive plate material consists of nickel hydroxide, the active negative plate material is powdered iron oxide mixed with cadmium, and the electrolyte is potassium hydroxide.

#### Nickel oxide

A compound of nickel and oxygen, used in specialized semiconductor components, particularly diodes.

#### Nickel silver

An alloy of copper, nickel, and zinc, sometimes used for making resistance wire. Also called German silver.

#### Platinum/tellurium

These two metals, when placed in direct contact, form a thermocouple used in specialized metering devices.

#### Potassium chloride

Formula, KCl. A compound used as a phosphor coating on the screen of long-persistence CRTs. Fluorescence is magenta or white. Also used as a salt substitute for people on prescribed low-sodium diets.

# Potassium cyanide

Formula, KCN. A highly toxic salt used as an electrolyte in electroplating.

# Potassium hydroxide

A compound used in rechargeable electrochemical cells and batteries, along with various other compounds and mixtures. An example is the nickel/cadmium (NiCd or NICAD) cell.

## **Proustite**

Trade name for crystalline silver arsenide trisulfide. Artificial crystals of this compound are used in tunable IR emitting devices.

#### Silicon carbide

Formula, SiC. A compound of silicon and carbon, used as a semiconductor, an abrasive material, and a refractory substance. In industrial applications, this compound is sometimes called by its trade name, *Carborundum*.

#### Silicon dioxide

Formula, SiO<sub>2</sub>. Also called *silica*. Used in IR emitting devices. In the passivation of transistors and integrated circuits, a thin layer of silicon dioxide is grown on the surface of the wafer to protect the otherwise exposed junctions.

#### Silicon oxides

A mixture of silicon monoxide (SiO) and silicon dioxide (SiO<sub>2</sub>) that exhibits dielectric properties. Used in the manufacture of metal-oxide-semiconductor (MOS) devices.

#### Silicon steel

A high-permeability, high-resistance steel containing 2 to 3 percent silicon. Used as core material in transformers and other electromagnetic devices.

#### Silver solder

A solder consisting of an alloy of silver, copper, and zinc. Has a comparatively high melting temperature.

## Sodium iodide

A crystalline compound that sparkles when exposed to highspeed subatomic particles or radioactivity. Useful as a detector or counter of ionizing radiation.

# Sodium silicate

Also called *water glass*. A compound used as a fireproofing agent and protective coating.

## Steel

An alloy of iron, carbon, and other metals, used in the construction of antenna support towers, in permanent magnets and electromagnets, and as the core material for high-tensile-strength wire.

#### Sulfur hexafluoride

A gas employed as a coolant and insulant in some power transformers.

## Sulfuric acid

Formula, H<sub>2</sub>SO<sub>4</sub>. An acid consisting of hydrogen, sulfur, and oxygen. Used in a dilute solution or paste as the electrolyte in rechargeable lead-acid cells and batteries.

#### Tantalum nitride

A compound used in the manufacture of specialized, close-tolerance, thin-film resistors.

# Thallium oxysulfide

A compound of thallium, oxygen, and sulfur, used as the light-sensitive material in photoelectric cells.

#### Thorium oxide

A compound mixed with tungsten to increase electron emissivity in the filaments and cathodes of electron tubes.

## Tin/lead

These two elements are commonly alloyed to make solder. Usually combined in a tin-to-lead ratio of 50:50 or 60:40.

# Tin oxide

A combination of tin and oxygen, useful as resistive material in the manufacture of thin-film resistors.

#### Titanium dioxide

Formula, TiO<sub>2</sub>. A compound consisting of titanium and oxygen. Useful as a dielectric material.

# Yttrium/aluminum/garnet

Abbreviation, YAG. A crystalline mixture used along with various elements, such as neodymium, in low-power, solid-state lasers.

# Yttrium/iron/garnet

Abbreviation, YIG. A crystalline mixture used in acoustic delay lines, parametric amplifiers, and filters.

## Zinc aluminate

Either of two similar compounds used as phosphor coatings in CRT screens. One form glows blue; the other form glows red.

# Zinc beryllium silicate

A compound used as a phosphor coating in CRT screens. Fluorescence is yellow.

# Zinc beryllium zirconium silicate

A compound used as a phosphor coating in CRT screens. Fluorescence is white.

# Zinc borate

A compound used as a phosphor coating in CRT screens. Fluorescence is yellow-orange.

## Zinc cadmium sulfide

Either of two similar compounds used as phosphor coatings in CRT screens. One form glows blue; the other form glows red.

# Zinc germanate

A compound used as a phosphor coating in CRT screens. Fluorescence is yellow-green.

# Zinc magnesium fluoride

A compound used as a phosphor coating in CRT screens. Fluorescence is orange.

## Zinc orthoscilicate

Also called by the trade name *Willemite*. A compound used as a phosphor coating in CRT screens. Fluorescence is yellow-green.

#### Zinc oxide

A compound used as a phosphor coating in CRT screens. Fluorescence is blue-green. Also used in the manufacture of certain electronic components, such as voltage-dependent resistors (varistors). A cream containing this compound is used for relief of skin irriration.

#### Zinc silicate

A compound used as a phosphor coating in CRT screens. Fluorescence is blue.

#### Zinc sulfide

A compound used as a phosphor coating in CRT screens. Fluorescence is blue-green or yellow-green.

#### Zirconia

Any of various compounds containing zirconium, especially its oxide  $(ZrO_2)$ , valued for high-temperature dielectric properties.

# Chapter

# 6

# **Data Tables**

This chapter contains information in tabular form of of interest to engineers, mathematicians, and general scientists.

# **Prefix multipliers**

Table 6.1 Page 478

SI unit conversions Table 6.2 Page 479 This table lists names and multiplication factors for decimal (power-of-10) prefix multipliers and binary (power-of-2) prefix multipliers.

This is a conversion database for basic SI units to and from various other units. The first column lists units to be converted; the second column lists units to be derived. The third column lists factors by which units in the first column must be multiplied to obtain units in the second column. The fourth column lists factors by which units in the second column must be multiplied to obtain units in the first column.

# Electrical unit conversions

Table 6.3 Page 480

# Magnetic unit conversions

Table 6.4 Page 482

# Miscellaneous unit conversions

Table 6.5 Page 483

# **Constants**

Table 6.6 Page 485

This is a conversion database for electrical SI units to and from various other units. The first column lists units to be converted; the second column lists units to be derived. The third column lists numbers by which units in the first column must be multiplied to obtain units in the second column. The fourth column lists numbers by which units in the second column must be multiplied to obtain units in the first column.

This is a conversion database for magnetic SI units to and from various other units. The first column lists units to be converted; the second column lists units to be derived. The third column lists factors by which units in the first column must be multiplied to obtain units in the second column. The fourth column lists factors by which units in the second column must be multiplied to obtain units in the first column.

This is a conversion database for miscellaneous SI units to and from various other units. The first column lists units to be converted; the second column lists units to be derived. The third column lists factors by which units in the first column must be multiplied to obtain units in the second column. The fourth column lists factors by which units in the second column must be multiplied to obtain units in the first column.

This table lists common physical, electrical, and chemical constants. Expressed units can be converted to other units by using Tables 6.2 through 6.5.

# Chemical symbols and atomic numbers Table 6.7

Page 486

# **Derivatives**

Table 6.8 Page 489

Indefinite integrals

Table 6.9 Page 490

# Fourier series

Table 6.10 Page 496

Fourier transforms Table 6.11

Page 497

Orthogonal polynomials

Table 6.12 Page 499

Laplace transforms Table 6.13 Page 500 This table lists the known chemical elements in alphabetical order, with their chemical symbols and atomic numbers. For further information about these elements, refer to the section "Chemical Elements" in Chapter 5.

This table lists some common first derivatives. Functions are in the first column; their first derivatives are in the second column. For further information about differentiation, refer to the section "Scalar Differentiation" in Chapter 3.

This table lists some common indefinite integrals (antiderivatives). Functions are in the first column; their antiderivatives are in the second column. For further information about integration, refer to the section "Scalar Integration" in Chapter 3.

This table lists some common Fourier series. Descriptions are in the first column; the first few terms of the expansions are in the second column.

This table lists some common Fourier transforms. Functions are in the first column; transforms are in the second column.

This table depicts expansions of Tschebshev, Hermite, and Laguerre polynomials. Symbols are in the first column; expansions are in the second column.

This table depicts one-dimensional Laplace transforms. Image functions are in the first column, original functions are in the second column.

# Lowercase Greek alphabet

Table 6.14 Page 503

# Uppercase Greek alphabet

Table 6.15 Page 505

# General mathematical symbols

Table 6.16 Page 506

# Number conversion

Table 6.17 Page 511

# Flip-flops

Table 6.18 Page 516

# Logic gates

Table 6.19 Page 517

# Wire gauge Table 6.20 Page 518

This table lists lowercase Greek letters, character names (as written in English), and usages. These symbols are often italicized in printed texts.

This table lists uppercase Greek letters, character names (as written in English), and usages. These symbols are often italicized in printed texts.

This table lists symbols used to depict operations, relations, and specifications in mathematics. Some of these symbols may appear italicized in printed texts.

This table compares decimal, binary, octal, and hexadecimal numbers for decimal values 0 through 256.

Table A denotes the states for flip-flops of the R-S type; table B denotes the states for flip-flops of the J-K type.

This table denotes the states for logic gates of NOT, OR, AND, NOR, NAND, XOR, and XNOR types. The NOT gate (inverter) is specified as having one input and one output. The other gates are all specified as having two inputs and one output.

Table A shows designators and diameters for American Wire Gauge (AWG). Table B shows designators and diameters for British Standard Wire Gauge (NBS SWG). Table C shows designators and diameters for Birmingham Wire Gauge (BWG).

# Current-carrying capacity Table 6.21

Page 520

This table denotes the maximum safe continuous DC carrying capacities, in amperes, for American Wire Gauges (AWG) 8 through 20 in open air at room temperature.

# Resistivity

Table 6.22 Page 521 This table shows resistivity values, in micro-ohms per meter, for solid copper wire of sizes AWG No. 2 through No. 30 carrying DC at room temperature.

# **Permeability**

Table 6.23 Page 521 This table shows the permeability factors of some materials, in terms of the extent to which a substance concentrates magnetic lines of flux. Free space is assumed to have permeability 1.

# Solder data

Table 6.24 Page 522 This table denotes the most common types of solder used in industry, with melting points in degrees Fahrenheit and Celsius.

# Radio spectrum

Table 6.25 Page 522 This table denotes bands in the radiofrequency (RF) spectrum, with frequency and wavelength ranges defined in the common units for each band.

# Schematic symbols

Table 6.26 Page 523 This table shows common discretecomponent symbols used in electronic circuit diagrams.

# TV broadcast channels

Table 6.27 Page 536 Table A lists frequencies for very-high-frequency (VHF) television broadcast channels. Table B lists frequencies for ultra-high-frequency (UHF) television channels.

# **Q** signals

Table 6.28 Page 538 This table lists signals commonly used by Amateur Radio and some military communications personnel.

Ten-code signals	This table lists signals commonly used
Table 6.29 Page 541	by Citizens Radio and law-enforcement communications personnel.
Morse code Table 6.30 Page 549	This table lists "dot/dash" symbols for International Morse code, occasionally used by Amateur Radio and military communications personnel.
Phonetic alphabet Table 6.31 Page 550	This table lists standard words to define letters of the alphabet in voice communications modes. These designators are used by Amateur Radio, military, and law-enforcement personnel.
Time conversion Table 6.32 Page 551	This is a conversion database for time designations between Coordinated Universal Time (UTC) and various time zones in the United States.

**TABLE 6.1 Prefix Multipliers and Their Abbreviations** 

Designator	Symbol	Decimal	Binary
yocto-	у	$10^{-24}$	$2^{-80}$
zepto-	$\mathbf{z}$	$10^{-21}$	$2^{-70}$
atto-	a	$10^{-18}$	$2^{-60}$
femto-	$\mathbf{f}$	$10^{-15}$	$2^{-50}$
pico-	p	$10^{-12}$	$2^{-40}$
nano-	n	$10^{-9}$	$2^{-30}$
micro-	$\mu$ or mm	$10^{-6}$	$2^{-20}$
milli-	m	$10^{-3}$	$2^{-10}$
centi-	c	$10^{-2}$	_
deci-	d	$10^{-1}$	_
(none)	_	$10^{0}$	$2^0$
deka-	da or D	$10^{1}$	_
hecto-	h	$10^2$	_
kilo-	K or k	$10^3$	$2^{10}$
mega-	$\mathbf{M}$	$10^6$	$2^{20}$
giga-	G	$10^{9}$	$2^{30}$
tera-	$\mathbf{T}$	$10^{12}$	$2^{40}$
peta-	P	$10^{15}$	$2^{50}$
exa-	$\mathbf{E}$	$10^{18}$	$2^{60}$
zetta-	${f Z}$	$10^{21}$	$2^{70}$
yotta-	Y	$10^{24}$	$2^{80}$

TABLE 6.2 SI Unit Conversions\*

To convert:	To:	Multiply by:	Conversely, multiply by:
meters (m)	Angstroms	$10^{10}$	$10^{-10}$
meters (m)	nanometers (nm)	$10^{9}$	$10^{-9}$
meters (m)	microns $(\mu)$	$10^6$	$10^{-6}$
meters (m)	millimeters (mm)	$10^3$	$10^{-3}$
meters (m)	centimeters (cm)	$10^2$	$10^{-2}$
meters (m)	inches (in)	39.37	0.02540
meters (m)	feet (ft)	3.281	0.3048
meters (m)	yards (yd)	1.094	0.9144
meters (m)	kilometers (km)	$10^{-3}$	$10^{3}$
meters (m)	statute miles (mi)	$6.214 imes10^{-4}$	$1.609  imes 10^3$
meters (m)	nautical miles	$5.397 imes10^{-4}$	$1.853 imes10^3$
meters (m)	light seconds	$3.336 imes10^{-9}$	$2.998 imes10^8$
meters (m)	astronomical units (AU)	$6.685  imes 10^{-12}$	$1.496 \times 10^{11}$
meters (m)	light years	$1.057  imes 10^{-16}$	$9.461 imes10^{15}$
meters (m)	parsecs (pc)	$3.241  imes 10^{-17}$	$3.085 imes10^{16}$
kilograms (kg)	atomic mass units (amu)	$6.022  imes 10^{26}$	$1.661 \times 10^{-27}$
kilograms (kg)	nanograms (ng)	$10^{12}$	$10^{-12}$
kilograms (kg)	micrograms $(\mu g)$	$10^{9}$	$10^{-9}$
kilograms (kg)	milligrams (mg)	$10^{6}$	$10^{-6}$
kilograms (kg)	grams (g)	$10^3$	$10^{-3}$
kilograms (kg)	ounces (oz)	35.28	0.02834
kilograms (kg)	pounds (lb)	2.205	0.4535
kilograms (kg)	English tons	$1.103 imes10^{-3}$	907.0
seconds (s)	minutes (min)	0.01667	60.00
seconds (s)	hours (h)	$2.778 imes10^{-4}$	$3.600 imes10^3$
seconds (s)	days (dy)	$1.157 imes10^{-5}$	$8.640  imes 10^4$
seconds (s)	years (yr)	$3.169 imes10^{-8}$	$3.156 imes10^7$
seconds (s)	centuries	$3.169  imes 10^{-10}$	$3.156 imes10^9$
seconds (s)	millenia	$3.169  imes 10^{-11}$	$3.156 imes10^{10}$
degrees Kelvin (°K)	degrees Celsius (°C)	Subtract 273	Add 273
degrees Kelvin (°K)	degrees Fahrenheit (°F)	Multiply by 1.80, then subtract 459	Multiply by 0.556, then add 255
degrees Kelvin (°K)	degrees Rankine (°R)	1.80	0.556
amperes (A)	carriers per second	$6.24 imes10^{18}$	$1.60  imes 10^{-19}$
amperes (A)	statamperes (statA)	$2.998 imes10^9$	$3.336  imes 10^{-10}$
amperes (A)	nanoamperes (nA)	$10^{9}$	$10^{-9}$
amperes (A)	microamperes $(\mu A)$	$10^{6}$	$10^{-6}$
amperes (A)	abamperes (abA)	0.10000	10.000
amperes (A)	milliamperes (mA)	$10^3$	$10^{-3}$
candela (cd)	microwatts per steradian ( $\mu$ W/sr)	$1.464  imes 10^3$	$6.831 imes10^{-4}$

TABLE 6.2 SI Unit Conversions\* (Continued)

To convert:	То:	Multiply by:	Conversely, multiply by:
candela (cd)	milliwatts per steradian (mW/sr)	1.464	0.6831
candela (cd)	lumens per steradian (lum/sr)	identical; no conversion	identical; no conversion
candela (cd)	watts per steradian $(W/sr)$	$1.464 \times 10^{-3}$	683.1
moles (mol)	coulombs (C)	$9.65 imes10^4$	$1.04 imes10^{-5}$

<sup>\*</sup>When no coefficient is given, the coefficient is meant to be precisely equal to 1.

**TABLE 6.3 Electrical Unit Conversions\*** 

unit electric charges unit electric charges statcoulombs (abC) $4.80 \times 10^{-10} 2.08 \times 10^{9}$ coulombs (C) unit electric charges $6.24 \times 10^{18} 1.60 \times 10^{-10}$ coulombs (C) unit electric charges $6.24 \times 10^{18} 1.60 \times 10^{-10}$ coulombs (C) statcoulombs (statC) $2.998 \times 10^{9} 3.336 \times 10^{9}$ coulombs (C) abcoulombs (abC) $0.1000 10.000$ joules (J) electronvolts (eV) $6.242 \times 10^{18} 1.602 \times 10^{-10}$ joules (J) ergs (erg) $10^{7} 10^{-7}$ joules (J) $0.2389 \times 10^{-9} 10^{-7}$ joules (J) British thermal units $0.2389 \times 10^{-4} 1.055 \times 10^{-7}$ joules (J) watt-hours (Wh) $0.2389 \times 10^{-4} 1.055 \times 10^{-7}$ goules (J) watt-hours (kWh) $0.2778 \times 10^{-4} 1.055 \times 10^{-7}$ should be abvolts (abV) $0.2778 \times 10^{-7} 1.00^{-8} \times 10^{-8}$ volts (V) microvolts (μV) $0.2778 \times 10^{-7} 1.00^{-8} \times 10^{-8}$ volts (V) millivolts (mV) $0.2778 \times 10^{-7} 1.00^{-8} \times 10^{-8}$ volts (V) statvolts (statV) $0.2778 \times 10^{-7} 0.238 \times 10^{-8} \times$	To convert:	То:	Multiply by:	Conversely, multiply by:
$\begin{array}{cccccccccccccccccccccccccccccccccccc$	unit electric charges	coulombs (C)	$1.60  imes 10^{-19}$	$6.24  imes 10^{18}$
unit electric charges         statcoulombs (statC) $4.80 \times 10^{-10}$ $2.08 \times 10^9$ coulombs (C)         unit electric charges $6.24 \times 10^{18}$ $1.60 \times 10^{-10}$ coulombs (C)         statcoulombs (statC) $2.998 \times 10^9$ $3.336 \times 10$ coulombs (C)         abcoulombs (abC) $0.1000$ $10.000$ joules (J)         electronvolts (eV) $6.242 \times 10^{18}$ $1.602 \times 10$ joules (J)         ergs (erg) $10^7$ $10^{-7}$ joules (J)         British thermal units (EV) $9.478 \times 10^{-4}$ $1.055 \times 10$ joules (J)         watt-hours (Wh) $2.778 \times 10^{-4}$ $3.600 \times 10$ joules (J)         kilowatt-hours (kWh) $2.778 \times 10^{-4}$ $3.600 \times 10$ joules (J)         kilowatt-hours (kWh) $2.778 \times 10^{-4}$ $3.600 \times 10$ volts (V)         abvolts (abV) $10^8$ $10^{-8}$ volts (V)         millivolts (mV) $10^6$ $10^{-6}$ volts (V)         millivolts (mV) $10^{-3}$ $10^3$ volts (V)         kilovolts (kV) $10^{-6}$ $10^6$ ohms (Ω)			$1.60 imes10^{-20}$	$6.24 imes10^{19}$
$\begin{array}{cccccccccccccccccccccccccccccccccccc$	<u> </u>		$4.80 imes10^{-10}$	$2.08 imes10^9$
coulombs (C)         statcoulombs (statC)         2.998 × 10 <sup>9</sup> 3.336 × 10           coulombs (C)         abcoulombs (abC)         0.1000         10.000           joules (J)         electronvolts (eV)         6.242 × 10 <sup>18</sup> 1.602 × 10           joules (J)         ergs (erg) $10^7$ $10^{-7}$ joules (J)         British thermal units $9.478 \times 10^{-4}$ $1.055 \times 10$ (Btu)         (Btu) $9.478 \times 10^{-4}$ $3.600 \times 10$ joules (J)         watt-hours (Wh) $2.778 \times 10^{-4}$ $3.600 \times 10$ volts (J)         kilowatt-hours (kWh) $2.778 \times 10^{-4}$ $3.600 \times 10$ volts (V)         abvolts (abV) $10^8$ $10^{-8}$ volts (V)         microvolts (μV) $10^6$ $10^{-6}$ volts (V)         millivolts (mV) $10^3$ $10^{-3}$ volts (V)         statvolts (statV) $3.336 \times 10^{-3}$ $299.8$ volts (V)         megavolts (MV) $10^{-6}$ $10^6$ ohms (Ω)         abohms (abΩ) $10^{-6}$ $10^6$ ohms (Ω)         kilohms (kΩ) $10^{-6}$ $10^6$		unit electric charges	$6.24 imes10^{18}$	$1.60 imes10^{-19}$
joules (J)         electronvolts (eV) $6.242 \times 10^{18}$ $1.602 \times 10$ joules (J)         ergs (erg) $10^7$ $10^{-7}$ joules (J)         British thermal units $9.478 \times 10^{-4}$ $1.055 \times 10$ (Btu)         (Btu) $9.478 \times 10^{-4}$ $1.055 \times 10$ joules (J)         watt-hours (Wh) $2.778 \times 10^{-4}$ $3.600 \times 10$ joules (J)         kilowatt-hours (kWh) $2.778 \times 10^{-4}$ $3.600 \times 10$ joules (J)         watt-hours $9.478 \times 10^{-4}$ $1.055 \times 10$ joules (J)         watt-hours $9.478 \times 10^{-4}$ $1.055 \times 10$ (Btu) $9.478 \times 10^{-4}$ $1.055 \times 10$ joules (J)         watt-hours (Wh) $2.778 \times 10^{-4}$ $3.600 \times 10$ joules (J)         kilowatt-hours (Wh) $2.778 \times 10^{-4}$ $3.600 \times 10$ joules (J)         watts (W) $10^6$ $10^{-6}$ joules (J)         kilowatt-hours (Wh) $10^6$ $10^{-6}$ volts (V)         millivolts (abV) $10^{-6}$ $10^6$ volts (V)         megavits (MV) $10^{-6}$ $10^6$			$2.998 imes10^9$	$3.336  imes 10^{-10}$
joules (J) ergs (erg) $10^7$ $10^{-7}$ joules (J) calories (cal) $0.2389$ $4.1859$ joules (J) British thermal units $9.478 \times 10^{-4}$ $1.055 \times 10$ (Btu) joules (J) watt-hours (Wh) $2.778 \times 10^{-4}$ $3.600 \times 10$ yolts (V) abvolts (abV) $10^8$ $10^{-8}$ volts (V) microvolts (μV) $10^6$ $10^{-6}$ volts (V) statvolts (statV) $10^3$ $10^{-3}$ $10^3$ volts (V) megavolts (kV) $10^{-6}$ $10^{-6}$ $10^{-6}$ ohms (Ω) abohms (abΩ) $10^{-3}$ $10^{-3}$ $10^{-9}$ ohms (Ω) statohms (statΩ) $1.113 \times 10^{-12}$ $8.988 \times 10$ siemens (S) statsiemens (statS) $8.988 \times 10^{-1}$ $1.113 \times 10^{-6}$ siemens (S) millisiemens (mS) $10^{-9}$ $10^{-9}$ ohwatts (W) picowatts (pW) $10^{-9}$ $10^{-9}$	coulombs (C)	abcoulombs (abC)	0.1000	10.000
joules (J) ergs (erg) $10^7$ $10^{-7}$ joules (J) calories (cal) $0.2389$ $4.1859$ joules (J) British thermal units $9.478 \times 10^{-4}$ $1.055 \times 10$ (Btu) joules (J) watt-hours (Wh) $2.778 \times 10^{-4}$ $3.600 \times 10$ joules (J) kilowatt-hours (kWh) $2.778 \times 10^{-7}$ $3.600 \times 10$ volts (V) abvolts (abV) $10^8$ $10^{-8}$ volts (V) microvolts (μV) $10^6$ $10^{-6}$ volts (V) millivolts (mV) $10^3$ $10^{-3}$ volts (V) statvolts (statV) $3.336 \times 10^{-3}$ $299.8$ volts (V) megavolts (MV) $10^{-6}$ $10^6$ ohms (Ω) abohms (abΩ) $10^{-6}$ $10^6$ ohms (Ω) megohms (MΩ) $10^{-6}$ $10^6$ ohms (Ω) statohms (statΩ) $10^{-3}$ $10^3$ ohms (Ω) statohms (statΩ) $10^{-3}$ $10^3$ siemens (S) statsiemens (statS) $8.988 \times 10^{11}$ $1.113 \times 10^{-12}$ siemens (S) millisiemens (mS) $10^3$ $10^{-3}$ siemens (S) absiemens (abS) $10^{-9}$ $10^{-9}$ watts (W) picowatts (pW) $10^{12}$ $10^{-12}$	joules (J)	electronvolts (eV)	$6.242 imes10^{18}$	$1.602  imes 10^{-19}$
joules (J) British thermal units (Btu) $(Btu)$ youles (J) watt-hours (Wh) 2.778 × 10 <sup>-4</sup> 3.600 × 10 joules (J) kilowatt-hours (kWh) 2.778 × 10 <sup>-7</sup> 3.600 × 10 volts (V) abvolts (abV) 10 <sup>8</sup> 10 <sup>-8</sup> volts (V) microvolts (μV) 10 <sup>6</sup> 10 <sup>-6</sup> volts (V) millivolts (mV) 10 <sup>3</sup> 10 <sup>-3</sup> volts (V) statvolts (statV) 3.336 × 10 <sup>-3</sup> 299.8 volts (V) kilovolts (kV) 10 <sup>-3</sup> 10 <sup>3</sup> volts (V) megavolts (MV) 10 <sup>-6</sup> 10 <sup>6</sup> ohms (Ω) abohms (abΩ) 10 <sup>9</sup> 10 <sup>-9</sup> ohms (Ω) megohms (MΩ) 10 <sup>-6</sup> 10 <sup>6</sup> ohms (Ω) statohms (statΩ) 1.113 × 10 <sup>-12</sup> 8.988 × 10 siemens (S) statsiemens (statS) 8.988 × 10 <sup>11</sup> 1.113 × 10 siemens (S) microsiemens (μS) 10 <sup>6</sup> 10 <sup>-6</sup> siemens (S) absiemens (abS) 10 <sup>-9</sup> 10 <sup>-9</sup> 10 <sup>9</sup> watts (W) picowatts (pW) 10 <sup>12</sup> 10 <sup>-12</sup>	•	ergs (erg)	$10^{7}$	$10^{-7}$
$[Btu] \\ \text{joules (J)} & \text{watt-hours (Wh)} & 2.778 \times 10^{-4} & 3.600 \times 10 \\ \text{joules (J)} & \text{kilowatt-hours (kWh)} & 2.778 \times 10^{-7} & 3.600 \times 10 \\ \text{volts (V)} & \text{abvolts (abV)} & 10^8 & 10^{-8} \\ \text{volts (V)} & \text{microvolts } (\mu\text{V}) & 10^6 & 10^{-6} \\ \text{volts (V)} & \text{millivolts (mV)} & 10^3 & 10^{-3} \\ \text{volts (V)} & \text{statvolts (statV)} & 3.336 \times 10^{-3} & 299.8 \\ \text{volts (V)} & \text{kilovolts (kV)} & 10^{-3} & 10^3 \\ \text{volts (V)} & \text{megavolts (MV)} & 10^{-6} & 10^6 \\ \text{ohms } (\Omega) & \text{abohms (ab}\Omega) & 10^9 & 10^{-9} \\ \text{ohms } (\Omega) & \text{megohms (M}\Omega) & 10^{-6} & 10^6 \\ \text{ohms } (\Omega) & \text{kilohms (k}\Omega) & 10^{-3} & 10^3 \\ \text{ohms } (\Omega) & \text{statohms (stat}\Omega) & 1.113 \times 10^{-12} & 8.988 \times 10 \\ \text{siemens (S)} & \text{statsiemens (statS)} & 8.988 \times 10^{11} & 1.113 \times 10 \\ \text{siemens (S)} & \text{microsiemens } (\mu\text{S}) & 10^6 & 10^{-6} \\ \text{siemens (S)} & \text{absiemens (abS)} & 10^{-9} & 10^9 \\ \text{watts (W)} & \text{picowatts (pW)} & 10^{12} & 10^{-12} \\ \end{cases}$		0 0	0.2389	4.1859
$\begin{array}{llllllllllllllllllllllllllllllllllll$	joules (J)		$9.478 \times 10^{-4}$	$1.055  imes 10^3$
$\begin{array}{cccccccccccccccccccccccccccccccccccc$	joules (J)	watt-hours (Wh)	$2.778 imes10^{-4}$	$3.600 imes10^3$
$\begin{array}{cccccccccccccccccccccccccccccccccccc$			$2.778 imes10^{-7}$	$3.600  imes 10^6$
$\begin{array}{cccccccccccccccccccccccccccccccccccc$		abvolts (abV)	$10^{8}$	$10^{-8}$
$\begin{array}{cccccccccccccccccccccccccccccccccccc$	volts (V)	microvolts ( $\mu$ V)	$10^{6}$	$10^{-6}$
$\begin{array}{cccccccccccccccccccccccccccccccccccc$	volts (V)	millivolts (mV)	$10^3$	$10^{-3}$
$\begin{array}{cccccccccccccccccccccccccccccccccccc$	volts (V)		$3.336 imes10^{-3}$	299.8
$\begin{array}{cccccccccccccccccccccccccccccccccccc$	volts (V)	kilovolts (kV)	$10^{-3}$	$10^3$
$\begin{array}{cccccccccccccccccccccccccccccccccccc$	volts (V)	megavolts (MV)	$10^{-6}$	$10^6$
$\begin{array}{cccccccccccccccccccccccccccccccccccc$	ohms $(\Omega)$	abohms $(ab\Omega)$	$10^{9}$	$10^{-9}$
$\begin{array}{llllllllllllllllllllllllllllllllllll$	ohms $(\Omega)$	megohms $(M\Omega)$	$10^{-6}$	$10^6$
$\begin{array}{llllllllllllllllllllllllllllllllllll$	ohms $(\Omega)$	kilohms (k $\Omega$ )	$10^{-3}$	$10^{3}$
$\begin{array}{cccccccccccccccccccccccccccccccccccc$	ohms $(\Omega)$	statohms (stat $\Omega$ )	$1.113  imes 10^{-12}$	$8.988 imes10^{11}$
siemens (S)millisiemens (mS) $10^3$ $10^{-3}$ siemens (S)absiemens (abS) $10^{-9}$ $10^9$ watts (W)picowatts (pW) $10^{12}$ $10^{-12}$	siemens (S)	statsiemens (statS)	$8.988 imes10^{11}$	$1.113  imes 10^{-12}$
siemens (S) absiemens (abS) $10^{-9}$ $10^{9}$ watts (W) picowatts (pW) $10^{12}$ $10^{-12}$	siemens (S)	microsiemens ( $\mu$ S)	$10^{6}$	$10^{-6}$
watts (W) picowatts (pW) $10^{12}$ $10^{-12}$	siemens (S)	millisiemens (mS)		
T · · · · · · · · · · · · · · · · · · ·	siemens (S)	absiemens (abS)		
	watts (W)	picowatts (pW)		
watts (W) nanowatts (nW) $10^9$ $10^{-9}$	watts (W)	nanowatts (nW)	$10^{9}$	$10^{-9}$

TABLE 6.3 Electrical Unit Conversions\* (Continued)

		-	
To convert:	To:	Multiply by:	Conversely, multiply by:
watts (W)	microwatts ( $\mu$ W)	$10^{6}$	$10^{-6}$
watts (W)	milliwatts (mW)	$10^{3}$	$10^{-3}$
watts (W)	British thermal units per hour (Btu/hr)	3.412	0.2931
watts (W)	horsepower (hp)	$1.341 imes10^{-3}$	745.7
watts (W)	kilowatts (kW)	$10^{-3}$	$10^{3}$
watts (W)	megawatts (MW)	$10^{-6}$	$10^{6}$
watts (W)	gigawatts (GW)	$10^{-9}$	$10^{9}$
hertz (Hz)	degrees per second (deg/s)	360.0	0.002778
hertz (Hz)	radians per second (rad/s)	6.283	0.1592
hertz (Hz)	kilohertz (kHz)	$10^{-3}$	$10^{3}$
hertz (Hz)	megahertz (MHz)	$10^{-6}$	$10^{6}$
hertz (Hz)	gigahertz (GHz)	$10^{-9}$	$10^{9}$
hertz (Hz)	terahertz (THz)	$10^{-12}$	$10^{12}$
farads (F)	picofarads (pF)	$10^{12}$	$10^{-12}$
farads (F)	statfarads (statF)	$8.898 imes10^{11}$	$1.113  imes 10^{-12}$
farads (F)	nanofarads (nF)	$10^{9}$	$10^{-9}$
farads (F)	microfarads $(\mu F)$	$10^{6}$	$10^{-6}$
farads (F)	abfarads (abF)	$10^{-9}$	$10^{9}$
henrys (H)	nanohenrys (nH)	$10^{9}$	$10^{-9}$
henrys (H)	abhenrys (abH)	$10^{9}$	$10^{-9}$
henrys (H)	microhenrys ( $\mu$ H)	$10^{6}$	$10^{-6}$
henrys (H)	millihenrys (mH)	$10^3$	$10^{-3}$
henrys (H)	stathenrys (statH)	$1.113  imes 10^{-12}$	$8.898  imes 10^{11}$
volts per meter (V/m)	picovolts per meter (pV/m)	$10^{12}$	$10^{-12}$
volts per meter (V/m)	nanovolts per meter (nV/m)	$10^{9}$	$10^{-9}$
volts per meter (V/m)	microvolts per meter $(\mu V/m)$	$10^{6}$	$10^{-6}$
volts per meter (V/m)	millivolts per meter (mV/m)	$10^3$	$10^{-3}$
volts per meter (V/m)	volts per foot (v/ft)	3.281	0.3048
watts per square meter (W/m <sup>2</sup> )	picowatts per square meter (pW/m²)	$10^{12}$	$10^{-12}$
watts per square meter (W/m <sup>2</sup> )	nanowatts per square meter (pW/m²)	$10^{9}$	$10^{-9}$
watts per square meter (W/m <sup>2</sup> )	microwatts per square meter $(\mu W/m^2)$	$10^{6}$	$10^{-6}$
watts per square meter (W/m²)	milliwatts per square meter (mW/m²)	$10^3$	$10^{-3}$

TABLE 6.3 Electrical Unit Conversions\* (Continued)

To convert:	То:	Multiply by:	Conversely, multiply by:
watts per square meter (W/m²)	watts per square foot $(W/ft^2)$	0.09294	10.76
watts per square meter (W/m²)	watts per square inch (W/in²)	$6.452  imes 10^{-4}$	$1.550  imes 10^3$
watts per square meter (W/m <sup>2</sup> )	watts per square centimeter (W/cm <sup>2</sup> )	$10^{-4}$	$10^4$
watts per square meter $(W/m^2)$	watts per square millimeter $(W/mm^2)$	$10^{-6}$	$10^6$

<sup>\*</sup>When no coefficient is given, the coefficient is meant to be precisely equal to 1.

TABLE 6.4 Magnetic Unit Conversions\*

To convert:	То:	Multiply by:	Conversely, multiply by:
webers (Wb)	maxwells (Mx)	108	$10^{-8}$
webers (Wb)	ampere-microhenrys $(A\mu H)$	$10^6$	$10^{-6}$
webers (Wb)	ampere-millihenrys (AmH)	$10^3$	$10^{-3}$
webers (Wb)	unit poles	$1.257 imes10^{-7}$	$7.956 imes10^6$
teslas (T)	maxwells per square meter (Mx/m <sup>2</sup> )	$10^8$	$10^{-8}$
teslas (T)	gauss (G)	$10^4$	$10^{-4}$
teslas (T)	maxwells per square centimeter (Mx/cm <sup>2</sup> )	$10^4$	$10^{-4}$
teslas (T)	maxwells per square millimeter (Mx/mm <sup>2</sup> )	$10^2$	$10^{-2}$
teslas (T)	webers per square centimeter (W/cm <sup>2</sup> )	$10^4$	$10^4$
teslas (T)	webers per square millimeter (W/mm <sup>2</sup> )	$10^{-6}$	$10^{6}$
oersteds (Oe)	microamperes per meter $(\mu A/m)$	$7.956  imes 10^7$	$1.257  imes 10^{-8}$
oersteds (Oe)	milliamperes per meter (mA/m)	$7.956  imes 10^4$	$1.257\times10^{-5}$
oersteds (Oe)	amperes per meter (A/m)	79.56	0.01257
ampere-turns (AT)	microampere-turns ( $\mu$ AT)	$10^6$	$10^{-6}$
ampere-turns (AT)	milliampere-turns (mAT)	$10^{3}$	$10^{-3}$
ampere-turns (AT)	gilberts (G)	1.256	0.7956

<sup>\*</sup>When no coefficient is given, the coefficient is meant to be precisely equal to 1.

TABLE 6.5 Miscellaneous Unit Conversions\*

To convert:	То:	Multiply by:	Conversely, multiply by:
square meters (m²)	square Angstroms	$10^{20}$	$10^{-20}$
square meters (m²)	square nanometers (nm²)	$10^{18}$	$10^{-18}$
square meters (m²)	square microns $(\mu^2)$	$10^{12}$	$10^{-12}$
square meters (m²)	square millimeters (mm²)	$10^6$	$10^{-6}$
square meters (m²)	square centimeters (cm <sup>2</sup> )	$10^4$	$10^{-4}$
square meters (m²)	square inches (in²)	$1.550  imes 10^3$	$6.452  imes 10^{-4}$
square meters (m <sup>2</sup> )	square feet (ft²)	10.76	0.09294
square meters (m²)	acres	$2.471  imes 10^{-4}$	$4.047  imes 10^3$
square meters (m <sup>2</sup> )	hectares	$10^{-4}$	$10^4$
square meters (m <sup>2</sup> )	square kilometers (km²)	$10^{-6}$	$10^6$
square meters (m²)	square statute miles (mi <sup>2</sup> )	$3.863  imes 10^{-7}$	$2.589 imes10^6$
square meters (m <sup>2</sup> )	square nautical miles	$2.910  imes 10^{-7}$	$3.434 imes10^6$
square meters (m²)	square light years	$1.117  imes 10^{-17}$	$8.951  imes 10^{16}$
square meters (m <sup>2</sup> )	square parsecs (pc²)	$1.051  imes 10^{-33}$	$9.517 imes10^{32}$
cubic meters (m³)	cubic Angstroms	$10^{30}$	$10^{-30}$
cubic meters (m³)	cubic nanometers (nm³)	$10^{27}$	$10^{-27}$
cubic meters (m³)	cubic microns $(\mu^3)$	$10^{18}$	$10^{-18}$
cubic meters (m³)	cubic millimeters (mm³)	$10^{9}$	$10^{-9}$
cubic meters (m³)	cubic centimeters (cm <sup>3</sup> )	$10^{6}$	$10^{-6}$
cubic meters (m³)	milliliters (ml)	$10^{6}$	$10^{-6}$
cubic meters (m³)	liters (l)	$10^{3}$	$10^{-3}$
cubic meters (m³)	U.S. gallons (gal)	264.2	$3.785 imes10^{-3}$
cubic meters (m³)	cubic inches (in³)	$6.102  imes 10^4$	$1.639 imes10^{-5}$
cubic meters (m³)	cubic feet (ft³)	35.32	0.02831
cubic meters (m³)	cubic kilometers (km³)	$10^{-9}$	$10^{9}$
cubic meters (m³)	cubic statute miles (mi <sup>3</sup> )	$2.399  imes 10^{-10}$	$4.166  imes 10^{9}$
cubic meters (m³)	cubic nautical miles	$1.572  imes 10^{-10}$	$6.362 imes10^9$
cubic meters (m³)	cubic light seconds	$3.711  imes 10^{-26}$	$2.695  imes 10^{25}$

TABLE 6.5 Miscellaneous Unit Conversions\* (Continued)

To convert:	To:	Multiply by:	Conversely, multiply by:
cubic meters (m³)	cubic astronomical units (AU <sup>3</sup> )	$2.987  imes 10^{-34}$	$3.348  imes 10^{33}$
cubic meters (m³)	cubic light years	$1.181  imes 10^{-48}$	$8.469  imes 10^{47}$
cubic meters (m³)	cubic parsecs (pc³)	$3.406  imes 10^{-50}$	$2.936 imes10^{49}$
radians (rad)	degrees (° or deg)	57.30	0.01745
meters per second (m/s)	inches per second (in/s)	39.37	0.02540
meters per second (m/s)	kilometers per hour (km/hr)	3.600	0.2778
meters per second (m/s)	feet per second (ft/s)	3.281	0.3048
meters per second (m/s)	statute miles per hour (mi/hr)	2.237	0.4470
meters per second (m/s)	knots (kt)	1.942	0.5149
meters per second (m/s)	kilometers per minute (km/min)	0.06000	16.67
meters per second (m/s)	kilometers per second (km/s)	$10^{-3}$	$10^3$
radians per second (rad/s)	degrees per second (°/s or deg/s)	57.30	0.01745
radians per second (rad/s)	revolutions per second (rev/s or rps)	0.1592	6.283
radians per second (rad/s)	revolutions per minute (rev/min or rpm)	$2.653  imes 10^{-3}$	377.0
meters per second per second (m/s²)	inches per second per second (in/s²)	39.37	0.02540
meters per second per second (m/s <sup>2</sup> )	feet per second per second (ft/s²)	3.281	0.3048
radians per second per second (rad/s²)	degrees per second per second ( $^{\circ}/s^2$ or deg/ $s^2$ )	57.30	0.01745
radians per second per second (rad/s²)	revolutions per second per second (rev/s² or rps/s)	0.1592	6.283
radians per second per second (rad/s²)	revolutions per minute per second (rev/min/s or rpm/s)	$2.653  imes 10^{-3}$	377.0
newtons (N)	dynes	$10^{5}$	$10^{-5}$
newtons (N)	ounces (oz)	3.597	0.2780
newtons (N)	pounds (lb)	0.2248	4.448

<sup>\*</sup>When no coefficient is given, the coefficient is meant to be precisely equal to 1.

TABLE 6.6 Physical, Electrical, and Chemical Constants

Quantity or phenomenon	Value	Symbol
Mass of sun Mass of earth Avogadro's number Mass of moon Mean radius of sun	$1.989  imes 10^{30}  ext{ kg} \ 5.974  imes 10^{24}  ext{ kg} \ 6.022169  imes 10^{23}  ext{ mol}^{-1} \ 7.348  imes 10^{22}  ext{ kg} \ 6.970  imes 10^8  ext{ m}$	$m_{ m sun} \ m_{ m earth} \ N \ { m or} \ N_{ m A} \ m_{ m moon} \ r_{ m sun}$
Speed of electromagnetic-field propagation in free space	$2.99792  imes 10^8  ext{ m/s}$	c
Faraday constant Mean radius of earth Mean orbital speed of earth Base of natural logarithms	$9.64867  imes 10^4  ext{ C/mol} \ 6.371  imes 10^6  ext{ m} \ 2.978  imes 10^4  ext{ m/s} \ 2.718282$	$F$ $r_{ m earth}$ $e$ or $arepsilon$
Ratio of circle circumference to radius	3.14159	$\pi$
Mean radius of moon Characteristic impedance of free space	$1.738  imes 10^6  ext{ m} \ 376.7  ext{ } \Omega$	$egin{array}{c} r_{ m moon} \ Z_0 \end{array}$
Speed of sound in dry air at standard atmospheric temperature and pressure	344 m/s	
Gravitational acceleration at sea level Gas constant Fine structure constant Wien's constant Second radiation constant Permeability of free space Stefan-Boltzmann constant Gravitational constant Permittivity of free space Boltzmann's constant First radiation constant Atomic mass unit (AMU) Bohr magneton Bohr radius Nuclear magneton Mass of alpha particle Mass of neutron at rest Mass of proton at rest Compton wavelength of proton Mass of electron Elementary charge Charge-to-mass ratio of electron Compton wavelength of electron Planck's constant	$\begin{array}{c} 9.8067 \text{ m/s}^2 \\ 8.31434 \text{ J/K/mol} \\ 7.2974 \times 10^{-3} \\ 0.0029 \text{ m} \cdot \text{K} \\ 0.0143883 \text{ m} \cdot \text{K} \\ 1.257 \times 10^{-6} \text{ H/m} \\ 5.66961 \times 10^{-8} \text{ W/m}^2/\text{K}^4 \\ 6.6732 \times 10^{-11} \text{ N} \cdot \text{m}^2/\text{kg}^2 \\ 8.85 \times 10^{-12} \text{ F/m} \\ 1.380622 \times 10^{-23} \text{ J/K} \\ 4.99258 \times 10^{-24} \text{ J} \cdot \text{m} \\ 1.66053 \times 10^{-27} \text{ kg} \\ 9.2741 \times 10^{-24} \text{ J/T} \\ 5.2918 \times 10^{-11} \text{ m} \\ 5.0510 \times 10^{-27} \text{ J/T} \\ 6.64 \times 10^{-27} \text{ kg} \\ 1.67492 \times 10^{-27} \text{ kg} \\ 1.67261 \times 10^{-27} \text{ kg} \\ 1.3214 \times 10^{-15} \text{ m} \\ 9.10956 \times 10^{-31} \text{ kg} \\ 2.81794 \times 10^{-19} \text{ C} \\ 1.7588 \times 10^{11} \text{ C/kg} \\ 2.4263 \times 10^{-12} \text{ m} \\ 6.6262 \times 10^{-34} \text{ J} \cdot \text{s} \end{array}$	$egin{aligned} g & R &  ext{or } R_0 \ lpha & \sigma_{ ext{W}} \ c_2 & \mu_0 \ \sigma & G \ & \epsilon_0 & k \ & c_1 & u \ & \mu_{ ext{B}} & lpha_0 \ & \mu_{ ext{n}} & m_{ ext{m}} \ & m_{ ext{p}} & m_{ ext{e}} \ & e \ e \ e \ m_{ ext{e}} & e \ & e \ h \end{aligned}$
Quantum-charge ratio Rydberg constant Euler's constant	$6.6262 \times 10^{-34} \text{ J} \cdot \text{s}$ $4.1357 \times 10^{-5} \text{ J} \cdot \text{s/C}$ $1.0974 \times 10^{7} \text{ m}^{-1}$ 0.577216	$n \ h/e \ R_{\scriptscriptstyle \infty} \ \gamma$

TABLE 6.7 The Chemical Elements in Alphabetical Order by Name, Including Chemical Symbols and Atomic Numbers 1 Through 118\*

	Chemical	Atomic
Element name	symbol	number
Actinium	Ac	89
Aluminum	Al	13
Americium	Am	95
Antimony	Sb	51
Argon	Ar	18
Arsenic	$\mathbf{A}\mathbf{s}$	33
Astatine	$\operatorname{At}$	85
Barium	Ba	56
Berkelium	Bk	97
Beryllium	Be	4
Bismuth	Bi	83
Bohrium	Bh	107
Boron	В	5
Bromine	$\operatorname{Br}$	35
Cadmium	Cd	48
Calcium	Ca	20
Californium	$\mathbf{Cf}$	98
Carbon	$\mathbf{C}$	6
Cerium	Ce	58
Cesium	$\mathbf{C}\mathbf{s}$	55
Chlorine	Cl	17
Chromium	$\mathbf{Cr}$	24
Cobalt	$\mathbf{Co}$	27
Copper	Cu	29
Curium	$\mathbf{Cm}$	96
Dubnium	$\operatorname{Db}$	105
Dysprosium	Dy	66
Einsteinium	$\mathbf{E}\mathbf{s}$	99
Erbium	$\mathbf{Er}$	68
Europium	Eu	63
Fermium	$\mathbf{Fm}$	100
Fluorine	$\mathbf{F}$	9
Francium	$\mathbf{Fr}$	87
Gadolinium	$\operatorname{Gd}$	64
Gallium	Ga	31
Germanium	Ge	32
Gold	Au	79
Hafnium	$\mathbf{H}\mathbf{f}$	72
Hassium	${ m Hs}$	108
Helium	${ m He}$	2
Holmium	Ho	67
Hydrogen	H	1

TABLE 6.7 The Chemical Elements in Alphabetical Order by Name, Including Chemical Symbols and Atomic Numbers 1 Through 118\* (Continued)

	Chemical	Atomic
Element name	$\operatorname{symbol}$	number
Indium	In	49
Iodine	I	53
Iridium	${f Ir}$	77
Iron	${ m Fe}$	26
Krypton	$\mathbf{Kr}$	36
Lanthanum	La	57
Lawrencium	Lr or Lw	103
Lead	Pb	82
Lithium	${ m Li}$	3
Lutetium	Lu	71
Magnesium	Mg	12
Manganese	$\overline{Mn}$	25
Meitnerium	${ m Mt}$	109
Mendelevium	Md	101
Mercury	$_{ m Hg}$	80
Molybdenum	Mo	42
Neodymium	Nd	60
Neon	Ne	10
Neptunium	Np	93
Nickel	Ni	28
Niobium	Nb	41
Nitrogen	N	7
Nobelium	No	102
Osmium	Os	76
Oxygen	O	8
Palladium	$\operatorname{Pd}$	46
Phosphorus	P	15
Platinum	$\operatorname{Pt}$	78
Plutonium	Pu	94
Polonium	Po	84
Potassium	K	19
Praseodymium	Pr	59
Promethium	Pm	61
Protactinium	Pa	91
Radium	Ra	88
Radon	Rn	86
Rhenium	Re	75
Rhodium	Rh	45
Rubidium	Rb	37
Ruthenium	Ru	44

TABLE 6.7 The Chemical Elements in Alphabetical Order by Name, Including Chemical Symbols and Atomic Numbers 1 Through 118\* (Continued)

	3 (	,
	Chemical	Atomic
Element name	symbol	number
Rutherfordium	$\operatorname{Rf}$	104
Samarium	$\operatorname{Sm}$	62
Scandium	$\operatorname{Sc}$	21
Seaborgium	$\operatorname{Sg}$	106
Selenium	Se	34
Silicon	$\operatorname{Si}$	14
Silver	Ag	47
Sodium	Na	11
Strontium	$\operatorname{Sr}$	38
Sulfur	$\mathbf{S}$	16
Tantalum	Ta	73
Technetium	$\mathrm{Tc}$	43
Tellurium	Te	52
Terbium	Tb	65
Thallium	Tl	81
Thorium	$\operatorname{Th}$	90
Thulium	Tm	69
Tin	Sn	50
Titanium	${ m Ti}$	22
Tungsten	W	74
Ununbium	Uub	112
Ununhexium	Uuh	116
Ununnilium	Uun	110
Ununoctium	Uuo	118
Ununquadium	$\mathbf{U}\mathbf{u}\mathbf{q}$	114
Unununium	Uuu	111
Uranium	U	92
Vanadium	V	23
Xenon	Xe	54
Ytterbium	Yb	70
Yttrium	Y	39
Zinc	$\mathbf{Z}\mathbf{n}$	30
Zirconium	$\mathbf{Zr}$	40

<sup>\*</sup>As of the time of writing, there were no known elements with atomic numbers 113, 115, or 117. For further details about each element, please refer to the section "Chemical Elements" in Chapter 5.

**TABLE 6.8 Derivatives\*** 

Function	Derivative
$\overline{f(x) = a}$	f'(x) = 0
f(x) = ax	f'(x) = a
$f(x) = ax^n$	$f'(x) = nax^{n-1}$
f(x) = 1/x	$f'(x) = \ln  x $
$f(x) = \ln x$	f'(x) = 1/x
$f(x) = \ln g(x)$	$f'(x) = g^{-1}(x) g'(x)$
$f(x) = 1/x^a$	$f'(x) = -a/(x^{a+1})$
$f(x) = e^x$	$f'(x) = e^x$
$f(x) = a^x$	$f'(x) = a^x \ln a$
$f(x) = a^{g(x)}$	$f'(x) = (a^{g(x)}) (\ln a) (g'(x))$
$f(x) = e^{ax}$	$f'(x) = ae^x$
$f(x) = e^{g(x)}$	$f'(x) = e^{g(x)} g'(x)$
$f(x) = \sin x$	$f'(x) = \cos x$
$f(x) = \cos x$	$f'(x) = -\sin x$
$f(x) = \tan x$	$f'(x) = \sec^2 x$
$f(x) = \csc x$	$f'(x) = -\csc x \cot x$
$f(x) = \sec x$	$f'(x) = \sec x \tan x$
$f(x) = \cot x$	$f'(x) = -\csc^2 x$
$f(x) = \arcsin x = \sin^{-1} x$	$f'(x) = 1/(1-x^2)^{1/2}$
$f(x) = \arccos x = \cos^{-1} x$	$f'(x) = -1/(1 - x^2)^{1/2}$
$f(x) = \arctan x = \tan^{-1} x$	$f'(x) = 1/(1 + x^2)$
$f(x) = \operatorname{arccsc} x = \operatorname{csc}^{-1} x$	$f'(x) = -1/[x (x^2 - 1)^{1/2}]$
$f(x) = \operatorname{arcsec} x = \operatorname{sec}^{-1} x$	$f'(x) = 1/[x (x^2 - 1)^{1/2}]$
$f(x) = \operatorname{arccot} x = \cot^{-1} x$	$f'(x) = -1/(1 + x^2)$
$f(x) = \sinh x$	$f'(x) = \cosh x$
$f(x) = \cosh x$	$f'(x) = \sinh x$
$f(x) = \tanh x$	$f'(x) = \operatorname{sech}^2 x$
$f(x) = \operatorname{csch} x$	$f'(x) = -\operatorname{csch} x \operatorname{coth} x$
$f(x) = \operatorname{sech} x$	$f'(x) = \operatorname{sech} x \tanh x$
$f(x) = \coth x$	$f'(x) = -\operatorname{csch}^2 x$
$f(x) = \operatorname{arcsinh} x = \sinh^{-1} x$	$f'(x) = 1/(x^2 + 1)^{1/2}$
$f(x) = \operatorname{arccosh} x = \cosh^{-1} x$	$f'(x) = 1/(x^2 - 1)^{1/2}$
$f(x) = \operatorname{arctanh} x = \operatorname{tanh}^{-1} x$	$f'(x) = 1/(1 - x^2)$
$f(x) = \operatorname{arccsch} x = \operatorname{csch}^{-1} x$	$f'(x) = -1/[x(1+x^2)^{1/2}]$ for $x > 0$
	$f'(x) = 1/[x(1+x^2)^{1/2}]$ for $x < 0$
$f(x) = \operatorname{arcsech} x = \operatorname{sech}^{-1} x$	$f'(x) = -1/[x(1-x^2)^{1/2}]$ for $x > 0$
	$f'(x) = 1/[x(1-x^2)^{1/2}]$ for $x < 0$
$f(x) = \operatorname{arccoth} x = \operatorname{coth}^{-1} x$	$f'(x) = 1/(1 - x^2)$

<sup>\*</sup>Letters a, b, and c denote constants. Letters f, g, and h denote functions; m, n, and p denote integers; w, x, y, and z denote variables. The letter e represents the exponential constant (approximately 2.71828).

**TABLE 6.9 Indefinite Integrals\*** 

Function	Indefinite integral
$\overline{f(x) = 0}$	$\int f(x) \ dx = c$
f(x) = 1	$\int f(x) \ dx = 1 + c$
f(x) = a	$\int f(x) \ dx = a + c$
f(x) = x	$\int f(x) \ dx = 0.5x^2 + c$
f(x) = ax	$\int f(x) \ dx = 0.5ax^2 + c$
$f(x) = ax^2$	$\int f(x) \ dx = (\frac{1}{3})ax^3 + c$
$f(x) = ax^3$	$\int f(x) \ dx = (\frac{1}{4})ax^4 + c$
$f(x) = ax^4$	$\int f(x) \ dx = (\frac{1}{5})ax^5 + c$
$f(x) = ax^{-1}$	$\int f(x) \ dx = a \ln  x  + c$
$f(x) = ax^{-2}$	$\int f(x) \ dx = -ax^{-1} + c$
$f(x) = ax^{-3}$	$\int f(x)  dx = -0.5ax^{-2} + c$
$f(x) = ax^{-4}$	$\int f(x)  dx = (-\frac{1}{3})ax^{-3} + c$
$f(x) = (ax + b)^{1/2}$	$\int f(x) dx = (2/3)(ax + b)^{3/2} a^{-1} + c$
$f(x) = (ax + b)^{-1/2}$	$\int f(x) \ dx = 2(ax + b)^{1/2} \ a^{-1} + c$
$f(x) = (ax + b)^{-1}$	$\int f(x)  dx = a^{-1} (\ln (ax + b)) + c$
$f(x) = (ax + b)^{-2}$	$\int f(x)  dx = -a^{-1}(ax+b)^{-1} + c$
$f(x) = (ax + b)^{-3}$	$\int f(x) dx = -0.5a^{-1}(ax + b)^{-2} + c$
$f(x) = (ax + b)^n$	$\int f(x) \ dx = (ax + b)^{n+1} (an + a)^{-1} + c$
where $n \neq -1$	$(C(x), I_{x}, (1/x)) = \frac{2(C_{x}, x_{x}, I_{x})}{4I_{x}(x_{x}, I_{x})} + \frac{1}{3}\frac{3}{2} + \frac{1}{3}$
$f(x) = x(ax + b)^{1/2}$ $f(x) = x(ax + b)^{-1/2}$	$\int f(x) dx = (\frac{1}{15})a^{-2}(6ax - 4b)(ax + b)^{3/2} + c$ $\int f(x) dx = (\frac{1}{3})a^{-2}(4ax - 4b)(ax + b)^{1/2} + c$
$f(x) = x(ax + b)$ $f(x) = x(ax + b)^{-1}$	$\int f(x) dx = (73)a (4ax - 4b)(ax + b) + c$ $\int f(x) dx = (a^{-1}x) - a^{-2}b \ln(ax + b) + c$
$f(x) = x(ax + b)^{-2}$	$\int f(x) dx = (a^{2}x) + a^{2}b \ln(ax + b) + c$ $\int f(x) dx = b(a^{3}x + a^{2}b)^{-1} + a^{-2}\ln(ax + b) + c$
$f(x) = x(ax + b)^{-3}$	$\int f(x) dx = b(a + a + b) + a + a + b + b$ $\int f(x) dx = (b - (a^3x + a^2b)^{-1})(2a^4x^2 + 4a^3bx)$
	$+2a^2b^2)^{-1}+c$
$f(x) = x^2 (ax + b)^{1/2}$	$\int f(x) dx =$
	$(\frac{1}{105})a^{-3}(30a^2x^2 - 24abx + 16b^2)(ax + b)^{3/2} + c$
$f(x) = x^2 (ax + b)^{-1/2}$	$\int f(x) \ dx =$
	$(\frac{1}{15})a^{-3}(6a^2x^2 - 8abx + 16b^2)(ax + b)^{1/2} + c$
$f(x) = x^2(ax + b)^{-1}$	$\int f(x)  dx = ((ax + b)^2 / 2a^3)$
0( ) 9( . 1) 9	$-a^{-3}(2abx + 2b^2) + (a^{-3}b^2) \ln (ax + b) + c$
$f(x) = x^2(ax + b)^{-2}$	$\int f(x) dx = a^{-2}x + a^{-3}b - a^{-3}b^{2} (ax + b)^{-1}$
C( ) 2( 1)-3	$-2a^{-3}b \ln (ax + b) + c$
$f(x) = x^2(ax + b)^{-3}$	$\int f(x)  dx = 2a^{-3}b(ax+b)^{-1}$
C(x) = (x, y, z) + L(y) = 1	$-b^2(2a^3(ax+b)^2)^{-1}+a^{-3}\ln(ax+b)+c$
$f(x) = (ax^2 + bx)^{-1}$	$\int f(x)  dx = (b^{-2}a)(\ln\left((ax+b)/x\right)) - (bx)^{-1} + c$
$f(x) = (ax^3 + bx^2)^{-1}$ f(x) = (ax + b)(rx + s)	$\int f(x) dx = (\ln (x(ax + b)^{-1}))/b$ $\int f(x) dx = (br - as)^{-1} \ln ((ax + b)^{-1} (rx + s)) + c$
f(x) = (ax + b)(7x + s) $f(x) =$	$\int f(x)  dx = (br - as) \ln ((ax + b) - (rx + s)) + c$ $\int f(x)  dx = ar^{-1}x + r^{-2}(br - as) \ln (rx + s) + c$
$(ax + b)(rx + s)^{-1}$	$\int \int (x)  dx - u  dx + f  (u - u  s)  \ln (f  x + s) + c$
$f(x) = (x^2 + a^2)^{1/2}$	$\int f(x) \ dx = 0.5x(x^2 + a^2)^{1/2}$
f(u) = (u + u)	$+0.5a^{2} \ln (x + (x^{2} + a^{2})^{1/2}) + c$
	. 5.500 111 (00 1 (00 1 00 ) ) 1 0

TABLE 6.9 Indefinite Integrals\* (Continued)

Function	Indefinite integral
$f(x) = (x^2 - a^2)^{1/2}$	$\int f(x) \ dx = 0.5x(x^2 - a^2)^{1/2}$
•	$+ 0.5a^2 \ln (x + (x^2 - a^2)^{1/2}) + c$
$f(x) = (a^2 - x^2)^{1/2}$	$\int f(x) \ dx = 0.5x(a^2 - x^2)^{1/2} + 0.5a^2 \sin^{-1}(a^{-1}x) + c$
$f(x) = (x^2 + a^2)^{-1/2}$	$\int f(x)  dx = \ln \left( x + (x^2 + a^2)^{1/2} \right) + c$
$f(x) = (x^2 - a^2)^{-1/2}$	$\int f(x) \ dx = \ln (x + (x^2 - \alpha^2)^{1/2}) + c$
$f(x) = (a^2 - x^2)^{-1/2}$	$\int f(x) \ dx = \sin^{-1} \left( a^{-1} x \right) + c$
$f(x) = (x^2 + a^2)^{-1}$	$\int f(x)  dx = a^{-1} \tan^{-1} (a^{-1}x) + c$
$f(x) = (x^2 - a^2)^{-1}$	$\int f(x) dx = 0.5a^{-1} \ln ((x + a)^{-1} (x - a)) + c$
$f(x) = (a^2 - x^2)^{-1}$	$\int f(x) \ dx = 0.5a^{-1} \ln \left( (a - x)^{-1} (a + x) \right) + c$
where $ a  >  x $	
$f(x) = (x^2 + a^2)^{-2}$	$\int f(x) dx =$
	$(2a^2x^2 + 2a^4)^{-1}x + 0.5a^{-3}\tan^{-1}(a^{-1}x) + c$
$f(x) = (x^2 - a^2)^{-2}$	$\int f(x) \ dx = (-x)(2a^2x^2 - 2a^4)^{-1}$
	$-0.25a^{-3} \ln ((x+a)^{-1} (x-a)) + c$
$f(x) = (a^2 - x^2)^{-2}$	$\int f(x) \ dx = -x(2a^4 - 2a^2x^2)^{-1}$
where $ a  >  x $	$+ 0.25a^{-3} \ln ((a - X)^{-1} (a + x)) + c$
$f(x) = x(x^2 + a^2)^{1/2}$	$\int f(x) \ dx = (\frac{1}{3})(x^2 + a^2)^{3/2} + c$
$f(x) = x(x^2 - a^2)^{1/2}$	$\int f(x) \ dx = (\frac{1}{3})(x^2 - a^2)^{3/2} + c$
$f(x) = x(a^2 - x^2)^{1/2}$	$\int f(x)  dx = (-\frac{1}{3})(a^2 - x^2)^{3/2} + c$
$f(x) = x(x^2 + a^2)^{-1/2}$	$\int f(x)  dx = (x^2 + a^2)^{1/2} + c$
$f(x) = x(x^2 - a^2)^{-1/2}$	$\int f(x) dx = (x^2 - a^2)^{1/2} + c$
$f(x) = x(a^2 - x^2)^{-1/2}$	$\int f(x)  dx = -(a^2 - x^2)^{1/2} + c$
$f(x) = x(x^2 + a^2)^{-1}$	$\int f(x)  dx = 0.5 \ln (x^2 + a^2) + c$
$f(x) = x(x^2 - a^2)^{-1}$	$\int f(x)  dx = 0.5 \ln (x^2 - a^2) + c$
$f(x) = x(a^2 - x^2)^{-1}$	$\int f(x)  dx = -0.5 \ln \left( a^2 - x^2 \right) + c$
where $ a  >  x $ $f(x) = x(x^2 + a^2)^{-2}$	$\int f(x) \ dx = (-2x^2 - 2a^2)^{-1} + c$
$f(x) = x(x^2 + a^2)^{-2}$	$\int f(x) dx = (-2x - 2a) + c$ $\int f(x) dx = -0.5(x^2 - a^2)^{-1} + c$
f(x) = x(x - a) $f(x) = x(a^2 - x^2)^{-2}$	$ \int f(x) dx = -0.5(x - a) + c  \int f(x) dx = 0.5(a^2 - x^2)^{-1} + c $
where $ a  >  x $	$\int f(x) dx = 0.5(d - x) + c$
$f(x) = x^2(x^2 + a^2)^{1/2}$	$\int f(x) \ dx = 0.25x(x^2 + a^2)^{3/2} - (\frac{1}{8})a^2x(x^2 + a^2)^{1/2}$
f(x) = x (x + a)	$- (\frac{1}{8})a^4 \ln (x + (x^2 + a^2)^{1/2}) + c$
$f(x) = x^2(x^2 - a^2)^{1/2}$	$\int f(x) dx = 0.25x(x^2 - a^2)^{3/2} + (\frac{1}{8})a^2x(x^2 - a^2)^{1/2}$
$f(x) = x \cdot (x - \alpha)$	$- (\frac{1}{8})a^4 \ln (x + (x^2 - a^2)^{1/2}) + c$
$f(x) = x^2(a^2 - x^2)^{1/2}$	$\int f(x) dx = -0.25x(a^2 - x^2)^{3/2} + (\frac{1}{8})a^2x(a^2 - x^2)^{1/2}$
, (a) a (a)	$+ (\frac{1}{8})a^4 \sin^{-1}(a^{-1}x) + c$
$f(x) = x^2(x^2 + a^2)^{-1/2}$	$\int f(x)  dx = 0.5(x^2 + a^2)^{1/2}$
,,	$-0.5a^2 \ln (x + (x^2 + a^2)^{1/2}) + c$
$f(x) = x^2(x^2 - a^2)^{-1/2}$	$\int f(x) \ dx = 0.5x(x^2 - a^2)^{1/2}$
•	$+ 0.5a^2 \ln (x + (x^2 - a^2)^{1/2}) + c$
$f(x) = x^2(a^2 - x^2)^{-1/2}$	$\int f(x) \ dx = -0.5x(a^2 - x^2)^{1/2}$
	$+ 0.5a^2 \sin^{-1}(a^{-1}x) + c$
$f(x) = x^2(x^2 + a^2)^{-1}$	$\int f(x)  dx = x - a  \tan^{-1} (a^{-1}x) + c$

TABLE 6.9 Indefinite Integrals\* (Continued)

Function	Indefinite integral
$f(x) = x^2(x^2 - a^2)^{-1}$	$\int f(x)  dx = x + 0.5a  \ln \left( (x+a)^{-1} (x-a) \right) + c$
$f(x) = x^2(a^2 - x^2)^{-1}$	$\int f(x)  dx = -x + 0.5a \ln \left( (a - x)^{-1} (a + x) \right) + c$
where $ a  >  x $	
$f(x) = x^2(x^2 + a^2)^{-2}$	$\int f(x) dx = -x(2x^2 + 2a^2)^{-1} + (2a)^{-1} \tan^{-1} (a^{-1}x) + c$
$f(x) = x^2(x^2 - a^2)^{-2}$	$\int f(x) dx = (-x)(2x^2 - 2a^2)^{-1}$
	$+ 0.25 a^{-1} \ln ((x+a)^{-1} (x-a)) + c$
$f(x) = x^2(a^2 - x^2)^{-2}$	$\int f(x) \ dx = x(2a^2 - 2x^2)^{-1}$
where $ a  >  x $	$-0.25a^{-1}\ln((a-x)^{-1}(a+x))+c$
$f(x) = ax^n$	$\int f(x)  dx = ax^{n+1}  (n+1)^{-1} + c$
f()	provided that $n \neq -1$
f(x) = a g(x) f(x) = g(x) + h(x)	$ \int f(x) dx = a \int g(x) dx + c  \int f(x) dx = \int g(x) dx + \int h(x) dx + c $
f(x) = g(x) + h(x) f(x) = h(x) g'(x)	$\int f(x) dx - \int g(x) dx + \int h(x) dx + c$ $\int f(x) dx = g(x)h(x) - \int g(x)h'(x) + c$
$f(x) = e^x$	$\int f(x) dx = e^x + c$
$f(x) = a e^{bx}$	$\int f(x) dx = a e^{bx}/b + c$
$f(x) = x^{-1} e^{bx}$	$\int f(x) \ dx = \ln x + c + bx + (2! \times 2)^{-1} b^2 x^2$
	$+(3!\times 3)^{-1}b^3x^3+(4!\times 4)^{-1}b^4x^4+\ldots$
$f(x) = x e^{bx}$	$\int f(x) dx = b^{-1}x e^{bx} - b^{-2}e^{bx} + c$
$f(x) = x^2 e^{bx}$ $f(x) = \ln^{-1} x$	$ \int f(x) dx = b^{-1}x^2 e^{bx} - 2b^{-2}x e^{bx} + 2b^{-3} e^{bx} + c  \int f(x) dx = \ln(\ln x) + \ln x + c $
f(x) = m - x	$ + (2! \times 2)^{-1} \ln^2 x + (3! \times 3)^{-1} \ln^3 x + \dots $
$f(x) = x^{-2} \ln x$	$\int f(x)  dx = -x^{-1} \ln x - x^{-1} + c$
$f(x) = x^{-1} \ln x$	$\int f(x)  dx = 0.5  \ln^2 x + c$
$f(x) = \ln x$	$\int f(x) \ dx = x \ln x - x + c$
$f(x) = x \ln x$	$\int f(x)  dx = (\frac{1}{2})x^2 \ln x - (\frac{1}{4})x^2 + c$
$f(x) = x^2 \ln x$	$\int f(x)  dx = (\frac{1}{3})x^3 \ln x - (\frac{1}{9})x^3 + c$
$f(x) = \ln^2 x$	$\int f(x) dx = x \ln^2 x - 2x \ln x + 2x + c$ $\int f(x) dx = -\cos x + c$
$f(x) = \sin x$ $f(x) = \cos x$	$\int f(x) dx = -\cos x + c$ $\int f(x) dx = \sin x + c$
$f(x) = \cos x$ $f(x) = \tan x$	$\int f(x) dx = \sin x + c$ $\int f(x) dx = \ln \sec x  + c$
$f(x) = \csc x$	$\int f(x) dx = \ln  \tan (0.5 x)  + c$
$f(x) = \sec x$	$\int f(x) \ dx = \ln \left  \sec x + \tan x \right  + c$
$f(x) = \cot x$	$\int f(x) \ dx = \ln \left  \sin x \right  + c$
$f(x) = \sin ax$	$\int f(x)  dx = -a^{-1} \cos ax + c$
$f(x) = \cos ax$	$\int f(x) dx = a^{-1} \sin ax + c$
$f(x) = \tan ax$ $f(x) = \csc ax$	$ \int f(x) dx = a^{-1} \ln (\sec ax) + c $ $ \int f(x) dx = a^{-1} \ln (\tan (0.5ax)) + c $
$f(x) = \csc ax$ $f(x) = \sec ax$	$\int f(x) dx = a^{-1} \ln \left( \tan \left( 0.04x \right) \right) + c$ $\int f(x) dx = a^{-1} \ln \left( \tan \left( 0.25\pi + 0.5ax \right) \right) + c$
$f(x) = \cot ax$	$\int f(x) dx = a^{-1} \ln \left( \sin ax \right) + c$
$f(x) = \sin^2 x$	$\int f(x) \ dx = 0.5 \ (x - (0.5 \sin (2x))) + c$
$f(x) = \cos^2 x$	$\int f(x) \ dx = 0.5 \ (x + (0.5 \sin (2x))) + c$
$f(x) = \tan^2 x$	$\int f(x)  dx = \tan x - x + c$
$f(x) = \csc^2 x$	$\int f(x)  dx = -\cot x + c$
$f(x) = \sec^2 x$	$\int f(x) \ dx = \tan x + c$

TABLE 6.9 Indefinite Integrals\* (Continued)

Function	Indefinite integral
$f(x) = \cot^2 x$	$\int f(x) \ dx = -\cot x - x + c$
$f(x) = \sin^2 ax$	$\int f(x) \ dx = 0.5x - 0.25a^{-1} \left( \sin 2ax \right) + c$
$f(x) = \cos^2 ax$	$\int f(x) \ dx = 0.5x + 0.25a^{-1} \left( \sin 2ax \right) + c$
$f(x) = \tan^2 ax$	$\int f(x) \ dx = a^{-1} \tan ax - x + c$
$f(x) = \csc^2 ax$	$\int f(x) \ dx = -a^{-1} \cot ax + c$
$f(x) = \sec^2 ax$	$\int f(x) \ dx = a^{-1} \tan ax + c$
$f(x) = \cot^2 ax$	$\int f(x) \ dx = -a^{-1} \cot ax - x + c$
$f(x) = x \sin ax$	$\int f(x) \ dx = a^{-2} \sin ax - a^{-1}x \cos ax + c$
$f(x) = x \cos ax$	$\int f(x) \ dx = a^{-2} \cos ax + a^{-1}x \sin ax + c$
$f(x) = x^2 \sin ax$	$\int f(x) \ dx = 2a^{-2}x \sin ax$
	$+(2a^{-3}-a^{-1}x^2)\cos ax+c$
$f(x) = x^2 \cos ax$	$\int f(x) \ dx = 2a^{-2}x \cos ax$
	$+(a^{-1}x^2-2a^{-3})\sin ax+c$
$f(x) = (\sin x \cos x)^{-2}$	$\int f(x) \ dx = 2 \cot 2x + c$
$f(x) = (\sin x \cos x)^{-1}$	$\int f(x)  dx = \ln \left( \tan x \right) + c$
$f(x) = \sin x \cos x$	$\int f(x)  dx = 0.5 \sin^2 x + c$
$f(x) = \sin^2 x \cos^2 x$	$\int f(x)  dx = (\frac{1}{8})  x - (\frac{1}{32}) \sin 4x + c$
$f(x) = (\sin ax \cos ax)^{-2}$	$\int f(x) dx = 2a^{-1} \cot 2ax + c$
$f(x) = (\sin ax \cos ax)^{-1}$	$\int f(x) dx = a^{-1} \ln(\tan ax) + c$
$f(x) = \sin ax \cos ax$	$\int f(x)  dx = 0.5  a^{-1} \sin^2 ax + c$
$f(x) = \sin^2 ax \cos^2 ax$	$\int f(x)  dx = (\frac{1}{8}) x - (\frac{1}{32}) (a^{-1}) \sin 4ax + c$
$f(x) = \sec x \tan x$	$\int f(x)  dx = \sec x + c$
$f(x) = \sin^{-1} x$	$\int f(x) dx = x \sin^{-1} x + (1 - x^2)^{1/2} + c$
$f(x) = \cos^{-1} x$	$\int f(x) dx = x \cos^{-1} x - (1 - x^2)^{1/2} + c$
$f(x) = \tan^{-1} x$	$\int f(x) dx = x \tan^{-1} x - 0.5 \ln (1 + x^2) + c$
$f(x) = \csc^{-1} x$	$\int f(x) dx = x \csc^{-1} x - \ln(x + (x^2 - 1)^{1/2}) + c$ when $-\pi/2 < \csc^{-1} x < 0$
	$\int f(x) dx = x \csc^{-1} x + \ln(x + (x^2 - 1)^{1/2}) + c$
	when $0 < \csc^{-1} x < \pi/2$
$f(x) = \sec^{-1} x$	$\int f(x)  dx = x \sec^{-1} x - \ln (x + (x^2 - 1)^{1/2}) + c$
, (u) 200 u	when $0 < \sec^{-1} x < \pi/2$
	$\int f(x) dx = x \sec^{-1} x + \ln (x + (x^2 - 1)^{1/2}) + c$
	when $\pi/2 < \sec^{-1} x < \pi$
$f(x) = \cot^{-1} x$	$\int f(x)  dx = x \cot^{-1} x + 0.5 \ln (1 + x^2) + c$
$f(x) = \sinh x$	$\int f(x)  dx = \cosh x + c$
$f(x) = \cosh x$	$\int f(x)  dx = \sinh x + c$
$f(x) = \tanh x$	$\int f(x)  dx = \ln  \cosh x  + c$
$f(x) = \operatorname{csch} x$	$\int f(x) dx = \ln  \tanh (0.5 x)  + c$
$f(x) = \operatorname{sech} x$	$\int f(x) \ dx = 2 \tan^{-1} \left( e^x \right) + c$
$f(x) = \coth x$	$\int f(x)  dx = \ln  \sinh x  + c$
$f(x) = \sinh ax$	$\int f(x) \ dx = a^{-1} \cosh ax + c$
$f(x) = \cosh ax$	$\int f(x) \ dx = a^{-1} \sinh ax + c$
$f(x) = \tanh ax$	$\int f(x)  dx = a^{-1} \ln \left  \cosh  ax \right  + c$
$f(x) = \operatorname{csch} ax$	$\int f(x) dx = a^{-1} \ln \left  \tanh \left( 0.5 \ ax \right) \right  + c$
$f(x) = \operatorname{sech} ax$	$\int f(x)  dx = 2a^{-1} \tan^{-1} \left( e^{ax} \right) + c$
$f(x) = \coth ax$	$\int f(x) \ dx = a^{-1} \ln \left  \sinh ax \right  + c$
$f(x) = \sinh^2 x$	$\int f(x) dx = 0.5 \sinh x \cosh x - 0.5x + c$

TABLE 6.9 Indefinite Integrals\* (Continued)

Function	Indefinite integral	
$f(x) = \cosh^2 x$	$\int f(x) dx = 0.5 \sinh x \cosh x + 0.5x + c$	
$f(x) = \tanh^2 x$	$\int f(x)  dx = x - \tanh x + c$	
$f(x) = \operatorname{csch}^2 x$	$\int f(x) \ dx = - \coth x + c$	
$f(x) = \operatorname{sech}^2 x$	$\int f(x)  dx = \tanh x + c$	
$f(x) = \coth^2 x$	$\int f(x) \ dx = x - \coth x + c$	
$f(x) = \sinh^2 ax$	$\int f(x) dx = 0.5a^{-1} \sinh ax \cosh ax - 0.5x + c$	
$f(x) = \cosh^2 ax$	$\int f(x) dx = 0.5a^{-1} \sinh ax \cosh ax + 0.5x + c$	
$f(x) = \tanh^2 ax$	$\int f(x) \ dx = x - a^{-1} \tanh ax + c$	
$f(x) = \operatorname{csch}^2 ax$	$\int f(x) \ dx = -a^{-1} \coth ax + c$	
$f(x) = \operatorname{sech}^2 ax$	$\int f(x)  dx = a^{-1} \tanh  ax + c$	
$f(x) = \coth^2 ax$	$\int f(x) \ dx = x - a^{-1} \coth ax + c$	
$f(x) = (\sinh x)^1$	$\int f(x) \ dx = \ln  \tanh 0.5x  + c$	
$f(x) = (\cosh x)^{-1}$	$\int f(x) \ dx = 2 \tan^{-1} e^x + c$	
$f(x) = (\sinh ax)^{-1}$	$\int f(x) \ dx = a^{-1} \ln \left  \tanh 0.5ax \right  + c$	
$f(x) = (\cosh ax)^{-1}$	$\int f(x)  dx = 2a^{-1} \tan^{-1} e^{ax} + c$	
$f(x) = (\sinh x)^{-2}$	$\int f(x) \ dx = \coth x + c$	
$f(x) = (\cosh x)^{-2}$	$\int f(x)  dx = \tanh x + c$	
$f(x) = (\sinh ax)^{-2}$	$\int f(x)  dx = a^{-1} \coth ax + c$	
$f(x) = (\cosh ax)^{-2}$	$\int f(x)  dx = a^{-1} \tanh ax + c$	
f(x) =	$\int f(x) \ dx = -2 \coth 2x + c$	
$(\sinh x \cosh x)^{-2}$		
f(x) =	$\int f(x)  dx = \ln  \tanh x  + c$	
$(\sinh x \cosh x)^{-1}$		
$f(x) = \sinh x \cosh x$	$\int f(x)  dx = 0.5 \sinh^2 x + c$	
$f(x) = \sinh^2 x \cosh^2 x$	$\int f(x)  dx = (\frac{1}{32}) \sinh 4x - (\frac{1}{8})x + c$	
$f(x) = \frac{1}{x^2}$	$\int f(x) \ dx = -2a^{-1} \coth 2ax + c$	
$(\sinh ax \cosh ax)^{-2}$		
$f(x) = \frac{1}{(x^2 - 1)^2} = \frac{1}{(x^2 - 1)^2}$	$\int f(x) \ dx = a^{-1} \ln  \tanh ax  + c$	
$(\sinh ax \cosh ax)^{-1}$	(f(x)) dx = 0 $f(x) = 1$ $f(x) = 1$	
$f(x) = \sinh ax \cosh ax$	$\int f(x)  dx = 0.5a^{-1} \sinh^2 ax + c$	
$f(x) = \frac{1}{x^2 + 1} \int_{-\infty}^{\infty} \frac{1}{x^2 + 1} dx$	$\int f(x) \ dx = (\frac{1}{32}) \ a^{-1} \sinh 4ax - (\frac{1}{8})x + c$	
$\sinh^2 ax \cosh^2 ax$	$(f(u)) du = u \sinh^{-1} u  (u^2 + 1)^{1/2} + c$	
$f(x) = \sinh^{-1} x$ $f(x) = \cosh^{-1} x$	$\int f(x) dx = x \sinh^{-1} x - (x^2 + 1)^{1/2} + c$ $\int f(x) dx = x \cosh^{-1} x + (x^2 - 1)^{1/2} + c$	
$f(x) = \cosh^{-1} x$	$y/(x) dx - x \cosh^{-1} x + (x - 1) + c$ when $\cosh^{-1} x < 0$	
	$\int f(x)  dx = x \cosh^{-1} x - (x^2 - 1)^{1/2} + c$	
	$x - (x - 1) + c$ when $\cosh^{-1} x > 0$	
$f(x) = \tanh^{-1} x$	$f(x) dx = x \tanh^{-1} x + 0.5 \ln (1 - x^2) + c$	
$f(x) = \operatorname{csch}^{-1} x$	$\int f(x)  dx = x  \cosh^{-1} x - \sinh^{-1} x + c$	
f(x) = cscn x	$y/(x) dx - x \operatorname{cscn} x - \operatorname{sinn} x + c$ when $x < 0$	
	$\int f(x) dx = x \operatorname{csch}^{-1} x + \sinh^{-1} x + c$	
	$\frac{1}{x} \frac{1}{x} = x \operatorname{csch}^{-1} x + \operatorname{shift}^{-1} x + c$ when $x > 0$	
$f(x) = \operatorname{sech}^{-1} x$	$\int f(x) dx = x \operatorname{sech}^{-1} x - \sin^{-1} x + c$	
J (W) DOOLL W	when $\operatorname{sech}^{-1} x < 0$	
	$\int f(x) dx = x \operatorname{sech}^{-1} x + \sin^{-1} x + c$	
	when $\operatorname{sech}^{-1} x > 0$	
	11 11 01 1 00011 W > 0	

**TABLE 6.9 Indefinite Integrals\* (Continued)** 

Function	Indefinite integral
$\overline{f(x) = \coth^{-1} x}$	$\int f(x)  dx = x  \coth^{-1} x + 0.5  \ln (x^2 - 1) + c$
$f(x) = \sinh^{-1} ax$	$\int f(x) dx = x \sinh^{-1} ax - (x^2 + a^{-2})^{1/2} + c$
$f(x) = \cosh^{-1} ax$	$\int f(x) dx = x \cosh^{-1} ax + (x^2 - a^{-2})^{1/2} + c$ when $\cosh^{-1} ax < 0$
	$\int f(x) dx = x \cosh^{-1} ax - (x^2 - a^{-2})^{1/2} + c$ when $\cosh^{-1} ax > 0$
$f(x) = \tanh^{-1} ax$	$\int f(x)  dx = x  \tanh^{-1} ax + 0.5a^{-1} \ln (a^{-2} - x^2) + c$
$f(x) = \operatorname{csch}^{-1} ax$	$\int f(x) dx = x \operatorname{csch}^{-1} ax - a^{-1} \sinh^{-1} ax + c$ when $x < 0$
	$\int f(x) dx = x \operatorname{csch}^{-1} ax + a^{-1} \sinh^{-1} ax + c$ when $x > 0$
$f(x) = \operatorname{sech}^{-1} ax$	$\int f(x)  dx = x  \operatorname{sech}^{-1} ax - a^{-1} \sin^{-1} ax + c$ when $\operatorname{sech}^{-1} ax < 0$
	$\int f(x)  dx = x  \operatorname{sech}^{-1} ax + a^{-1} \sin^{-1} ax + c$ when $\operatorname{sech}^{-1} ax > 0$
$f(x) = \coth^{-1} ax$	$\int f(x) \ dx = x \coth^{-1} ax + 0.5a^{-1} \ln (x^2 - a^{-2}) + c$

<sup>\*</sup>Letters a, b, r, and s denote general constants; c denotes the constant of integration; f, g, and h denote functions; w, x, y, and z denote variables. The letter e represents the exponential constant (approximately 2.71828)

**TABLE 6.10 Fourier Series\*** 

Description	Expansion
General Fourier series	$F(x) = a_0/2 + a_1 \cos(\pi x/L) + b_1 \sin(\pi x/L) $ + $a_2 \cos(2\pi x/L) + b_2 \sin(2\pi x/L) $ + $a_3 \cos(3\pi x/L) + b_3 \sin(3\pi x/L) + \dots $ + $a_n \cos(n\pi x/L) + b_n \sin(n\pi x/L) + \dots$
Square wave $f(\theta) = -1$ for $-\pi < \theta < 0$ $f(\theta) = 1$ for $0 < \theta < \pi$	$F(\theta) = \sin \theta + (\sin 3\theta)/3 + (\sin 5\theta)/5 + (\sin 7\theta)/7 + (\sin 9\theta)/9 + \dots$
Ramp wave	$F(\theta) = \sin \theta - (\sin 2\theta)/2 + (\sin 3\theta/3)$
$f(\theta) = \theta \text{ for } -\pi < \theta < \pi$	$-(\sin 4\theta)/4 + (\sin 5\theta)/5 - \dots$
Inverted full-rectified sine	$F(\theta) = \pi/3 - 4\cos\theta + (4\cos 2\theta)/2^2$
wave	$-(4\cos 3\theta)/3^2 + (4\cos 4\theta)/4^2$
$f(\theta) = \theta^2 \text{ for } -\pi < \theta < \pi$	$-(4\cos 5\theta)/5^2 - \dots$
Sawtooth wave	$F(\theta) = \cos \theta + (\cos 3\theta)/3^2 + (\cos 5\theta)/5^2$
$f(\theta) =  \theta $ Helf wave mostified sine	$+ (\cos 7\theta)/7^2 + (\cos 9\theta)/9^2 + \dots$
Half-wave-rectified sine wave	$F(\theta) = \frac{1}{2} + (\pi/4) \sin \theta - (\cos 2\theta)/3 - (\cos 4\theta)/(3 \times 5) - (\cos 6\theta)/(5 \times 7) - \dots$
$f(\theta) = \sin \theta \text{ for } 0 < \theta < \pi$	$(\cos 4\theta)/(3 \times 3)  (\cos 6\theta)/(3 \times 1)  \dots$
$f(\theta) = 0 \text{ for } \pi \leq \theta \leq 2\pi$	
Full-wave-rectified sine	$F(\theta) = \frac{1}{2} - (\cos 2\theta)/3 - (\cos 4\theta)/(3 \times 5)$
wave	$-(\cos 6\theta)/(5\times 7)-(\cos 8\theta)/(7\times 9)-\ldots$
$f(\theta) =$	
$ \sin   heta    ext{for}  -\pi <  heta < \pi$	
$2\pi$	$8 - \frac{8}{3} + \frac{8}{5} - \frac{8}{7} + \frac{8}{9} - \frac{8}{11} + \dots$
$\pi$	$4 - \frac{4}{3} + \frac{4}{5} - \frac{4}{7} + \frac{4}{9} - \frac{4}{11} + \dots$
$\pi/2$	$2 - \frac{2}{3} + \frac{2}{5} - \frac{2}{7} + \frac{2}{9} - \frac{2}{11} + \dots$
$\pi/4$ $\pi/8$	$1 - \frac{1}{3} + \frac{1}{5} - \frac{1}{7} + \frac{1}{9} - \frac{1}{11} + \dots$ $\frac{1}{2} - \frac{1}{6} + \frac{1}{10} - \frac{1}{14} + \frac{1}{18} - \frac{1}{22} + \dots$
$\pi$ 70 $\pi^2$	$6 + \frac{6}{4} + \frac{6}{9} + \frac{6}{16} + \dots + \frac{6}{n^2} + \dots$
$\pi^2/2$	$3 + \frac{3}{4} + \frac{3}{9} + \frac{3}{16} + \dots + \frac{3}{n^2} + \dots$
$\pi^{2}/3$	$2 + \frac{2}{4} + \frac{2}{9} + \frac{2}{16} + \ldots + \frac{2}{n^2} + \ldots$
$\pi^2/6$	$1 + \frac{1}{4} + \frac{1}{9} + \frac{1}{16} + \ldots + \frac{1}{n^2} + \ldots$
$\pi^2/8$	$1 + \frac{1}{9} + \frac{1}{25} + \ldots + \frac{1}{(2n-1)^2} + \ldots$
$\pi^2/12$	$1 - \frac{1}{4} + \frac{1}{9} - \frac{1}{16} + \frac{1}{25} - \frac{1}{36} \pm \dots$
	$+ 1/(n^2)$ if $n$ is odd
	$-1/(n^2)$ if $n$ is even $\pm$

<sup>\*</sup>Functions are in the first column; initial terms are in the second column. Letters a and b (with or without subscripts) denote constants; n denotes a positive integer; f denotes a function; F denotes a Fourier series corresponding to the function f. Characters x and  $\theta$  denote variables.

**TABLE 6.11 Fourier Transforms\*** 

Description	Transform
General	
Fourier transform	
of $f(x)$	$F(\omega) = \int_{-\infty}^{\infty} f(x) \ e^{-i\omega x} \ dx$
General	
Fourier sine	$\int_{-\infty}^{\infty}$
transform	$S(\omega) = \int_0^\infty f(x) \sin \omega x  dx$
of $f(x)$	• •
General	
Fourier cosine	$C(x) = \int_{-\infty}^{\infty} C(x) dx$
transform	$C(\omega) = \int_0^\infty f(x) \cos \omega x  dx$
of $f(x)$	. •
$f(x) = x^{-1}$	$S(\omega) = 0.5\pi$
$f(x) = x^{-1/2}$	$S(\omega) = (0.5\pi/\omega)^{1/2}$
$f(x) = x^{-1/2}$	$C(\omega) = (0.5\pi/\omega)^{1/2}$
$f(x) = (x^2 + 1)^{-1}$	$F(\omega) = \pi e^{-\omega}$
$f(x) = (x^2 + 1)^{-1}$	$C(\omega) = 0.5\pie^{-\omega}$
$f(x) = (x^2 + a^2)^{-1}$	$F(\omega) = a^{-1}\pie^{-a\omega}$
$f(x) = (x^2 + a^2)^{-1}$	$C(\omega) = 0.5a^{-1}\pie^{-a\omega}$
$f(x) = x(x^2 + 1)^{-1}$	$F(\omega) = -i\pie^{-\omega}$
$f(x) = x(x^2 + 1)^{-1}$	$S(\omega) = 0.5\pie^{-\omega}$
$f(x) = x(x^2 + a^2)^{-1}$	$F(\omega) = -i\pi  e^{-a\omega}$
$f(x) = x(x^2 + a^2)^{-1}$	$S(\omega) = 0.5\pi e^{-a\omega}$
$f(x) = e^{- x }$	$F(\omega) = -(2\pi^{-1})^{1/2}(1+\omega^2)^{-1}$
$f(x) = e^{- x }$	$S(\omega) = (2\pi^{-1})^{1/2}\omega(1+\omega^2)^{-1}$
$f(x) = e^{- x }$	$C(\omega) = (2\pi^{-1})^{1/2}(1+\omega^2)^{-1}$
$f(x) = e^{-a x }$	$F(\omega) = -a(2\pi^{-1})^{1/2}(a^2 + \omega^2)^{-1}$
$f(x) = e^{-a x }$	$S(\omega) = (2\pi^{-1})^{1/2}\omega(\alpha^2 + \omega^2)^{-1}$
$f(x) = e^{-a x }$	$C(\omega) = (2\pi^{-1})^{1/2} \alpha (\alpha^2 + \omega^2)^{-1}$
$f(x) =  x ^{-1/2} e^{- x }$	$F(\omega) = (1 + \omega^2)^{-1/2} (1 + (1 + \omega^2)^{1/2})^{1/2}$
$f(x) =  x ^{-1/2} e^{-a x }$	$F(\omega) = (a^2 + \omega^2)^{-1/2} (a + (a^2 + \omega^2)^{1/2})^{1/2}$
$f(x) = x^{-1} \sin x$	$F(\omega) = (0.5\pi)^{1/2} \text{ when }  \omega  < 1$
f()=1	$F(\omega) = 0 \text{ when }  \omega  > 1$
$f(x) = x^{-1} \sin x$	$S(\omega) = 0.5 \ln ((\omega - 1)^{-1}(\omega + 1))$
$f(x) = x^{-1} \sin x$	$C(\omega) = 0.5\pi \text{ when } \omega < 1$
	$C(\omega) = 0.25\pi$ when $\omega = 1$
f() = = 1 aim $$	$C(\omega) = 0$ when $\omega > 1$
$f(x) = x^{-1} \sin ax$	$F(\omega) = (0.5\pi)^{1/2} \text{ when }  \omega  < a$
f() = = 1 aim $$	$F(\omega) = 0 \text{ when }  \omega  > a$ $F(\omega) = 0.5 \ln ((\omega - z)^{-1}(\omega + z))$
$f(x) = x^{-1} \sin ax$	$S(\omega) = 0.5 \ln \left( (\omega - a)^{-1} (\omega + a) \right)$
$f(x) = x^{-1} \sin ax$	$C(\omega) = 0.5\pi \text{ when } \omega < a$
	$C(\omega) = 0.25\pi$ when $\omega = a$
$f(x) = x^{-2} \sin x$	$C(\omega) = 0$ when $\omega > a$ $S(\omega) = 0.5\omega\pi$ when $\omega < 1$
$f(x) = x - \sin x$	$S(\omega) = 0.5\omega\pi$ when $\omega < 1$ $S(\omega) = 0.5\pi$ when $\omega > 1$
$f(x) = x^{-2} \sin ax$	$S(\omega) = 0.5\pi$ when $\omega > 1$ $S(\omega) = 0.5\omega\pi$ when $\omega < a$
$f(x) = x \sin ax$	$S(\omega) = 0.5 \omega \pi$ when $\omega < a$ $S(\omega) = 0.5 a \pi$ when $\omega > a$
	$B(\omega) = 0.500\pi \text{ when } \omega \geq 0$

**TABLE 6.11 Fourier Transforms\* (Continued)** 

Description	Transform
$f(x) = \sin x^2$	$F(\omega) = (2)^{-1/2} (\cos (0.25\omega^2) + 0.25\pi)$
$f(x) = \sin x^2$	$C(\omega) = (\pi/8)^{1/2} (\cos (0.25\omega^2) - \sin (0.25\omega^2))$
$f(x) = \sin ax^2$	$F(\omega) = (2a)^{-1/2} (\cos (0.25a^{-1}\omega^2) + 0.25\pi)$
$f(x) = \sin ax^2$	$C(\omega) = (a^{-1}\pi/8)^{1/2} (\cos(0.25a^{-1}\omega^2) - \sin(0.25a^{-1}\omega^2))$
$f(x) = x^{-1} \cos x$	$S(\omega) = 0$ when $\omega < 1$
	$S(\omega) = 0.25\pi$ when $\omega = 1$
	$S(\omega) = 0.5\pi$ when $\omega > 1$
$f(x) = x^{-1} \cos ax$	$S(\omega) = 0$ when $\omega < a$
	$S(\omega) = 0.25\pi$ when $\omega = a$
	$S(\omega) = 0.5\pi$ when $\omega > a$
$f(x) = \cos x^2$	$F(\omega) = (2)^{-1/2} (\cos (0.25\omega^2) - 0.25\pi)$
$f(x) = \cos x^2$	$C(\omega) = (0.125\pi)^{1/2} (\cos (0.25\omega^2) + \sin (0.25\omega^2))$
$f(x) = \cos ax^2$	$F(\omega) = (2a)^{-1/2} (\cos (0.25a^{-1}\omega^2) - 0.25\pi)$
$f(x) = \cos ax^2$	$C(\omega) = (a^{-1}\pi/8)^{1/2}(\cos(0.25a^{-1}\omega^2) + \sin(0.25a^{-1}\omega^2))$
$f(x) = \tan^{-1} x$	$S(\omega) = 0.5\omega^{-1}\pi e^{-\omega}$
$f(x) = \tan^{-1} ax$	$S(\omega) = 0.5\omega^{-1}\pi e^{-\omega/a}$
$f(x) = (\sinh x)/$	$F(\omega) \approx 0.1339 (\cos a + \cosh \omega)^{-1}$
$(\sinh \pi x)$	
$f(x) = (\sinh ax)/$	$F(\omega) = (2\pi)^{-1/2} (\cos a + \cosh \omega)^{-1} \sin a$
$(\sinh \pi x)$ when	
$-\pi < a < \pi$	
$f(x) = (\cosh x)/$	$F(\omega) \approx 0.7979 \ (0.8776 + \cosh \omega)^{-1} \cosh 0.5\omega$
$(\cosh \pi x)$	
$f(x) = (\cosh ax)/$	$F(\omega) = (2\pi^{-1})^{1/2} (\cos a + \cosh \omega)^{-1} \cos 0.5a$
$(\cosh \pi x)$ when	$\cosh~0.5\omega$
$-\pi < a < \pi$	
$f(x) = \csc x$	$S(\omega) = 0.5\pi \tanh(0.5\pi\omega)$
$f(x) = \csc ax$	$S(\omega) = 0.5a^{-1}\pi \tanh (0.5a^{-1}\pi\omega)$
$f(x) = \operatorname{sech} x$	$C(\omega) = 0.5\pi \mathrm{sech} \ (0.5\pi\omega)$
$f(x) = \operatorname{sech} ax$	$C(\omega) = 0.5a^{-1}\pi \text{ sech } (0.5a^{-1}\pi\omega)$

<sup>\*</sup>Functions are in the first column; transform functions are in the second column. Letters a and b denote constants; n denotes a positive integer; i denotes the unit imaginary number  $(-1)^{1/2}$ ; f denotes a function; F denotes a Fourier transform; S denotes a Fourier sine transform; S denotes a Fourier cosine transform. Characters S and S denote variables.

TABLE 6.12 Orthogonal Polynomials\*

```
Symbol
                                  Polynomial expansion
T_0(x)
          1
T_1(x)
          \boldsymbol{x}
T_{2}(x)
          2x^2 - 1
T_3(x)
          4x^3 - 3x
T_{4}(x)
          8x^4 - 8x^2 + 1
T_5(x)
          16x^5 - 20x^3 + 5x
T_6(x)
          32x^6 - 48x^4 + 18x^2 - 1
          64x^7 - 112x^5 + 56x^3 - 7x
T_7(x)
          128x^8 - 256x^6 + 160x^4 - 32x^2 + 1
T_8(x)
          256x^9 - 576x^7 + 432x^5 - 120x^3 + 9x
T_9(x)
          512x^{10} - 1280x^8 + 1120x^6 - 400x^4 + 50x^2 - 1
T_{10}(x)
U_0(x)
          1
U_1(x)
          2x
          4x^2 - 1
U_2(x)
U_3(x)
          8x^3 - 4x
U_{4}(x)
          16x^4 - 12x^2 + 1
U_5(x)
          32x^5 - 32x^3 + 6x
U_6(x)
          64x^6 - 80x^4 + 24x^2 - 1
U_7(x)
          128x^7 - 192x^5 + 80x^3 - 8x
          256x^8 - 448x^6 + 240x^4 - 40x^2 + 1
U_{8}(x)
          512x^9 - 1024x^7 + 672x^5 - 160x^3 + 10x
U_9(x)
          1024x^{10} - 2304x^8 + 1792x^6 - 560x^4 + 60x^2 - 1
U_{10}(x)
H_0(x)
          1
H_1(x)
          2x
          4x^2 - 2
H_{2}(x)
H_3(x)
          8x3 - 12x
H_4(x)
          16x^4 - 48x^2 + 12
H_5(x)
          32x^5 - 160x^3 + 120x
          64x^6 - 480x^4 + 720x^2 - 120
H_6(x)
H_7(x)
          128x^7 - 1344x^5 + 3360x^3 - 1680x
H_8(x)
          256x^8 - 3584x^6 + 13440x^4 - 13440x^2 + 1680
          512x^9 - 9216x^7 + 48384x^5 - 80640x^3 + 30240x
H_9(x)
          1024x^{10} - 23040x^8 + 161280x^6 - 403200x^4 + 302400x^2 - 30240
H_{10}(x)
L_0(x)
          1
L_1(x)
          -x + 1
          x^2 - 4x + 2
L_{2}(x)
L_3(x)
          -x^3 + 9x^2 - 18x + 6
          x^4 - 16x^3 + 72x^2 - 96x + 24
L_4(x)
          -x^5 + 25x^4 - 200x^3 + 600x^2 - 600x + 120
L_5(x)
          x^6 - 36x^5 + 450x^4 - 2400x^3 + 5400x^2 - 4320x + 720
L_6(x)
          -x^7 + 49x^6 - 882x^5 + 7350x^4 - 29400x^3 + 52920x^2 - 35280x
L_7(x)
             + 5040
          x^8 - 64x^7 + 1568x^6 - 18816x^5 + 117600x^4 - 376320x^3
L_8(x)
             +564480x^2 - 322560x + 40320
```

**TABLE 6.12 Orthogonal Polynomials\* (Continued)** 

Symbol	Polynomial expansion	
$L_9(x)$	$-x^9 + 81x^8 - 2592x^7 + 42336x^6 - 381024x^5 + 1905120x^4  - 5080320x^3 + 6531840x^2 - 3265930x + 362880$	
$L_{10}(x)$	$x^{10} - 100x^9 + 4050x^8 - 86400x^7 + 1058400x^6 - 7620480x^5 + 31752000x^4 - 72576000x^3 + 81648000x^2 - 36288000x + 3628800$	

\*Symbols are in the first column; expansions are in the second column.  $T_n$  represent Tschebyshev polynomials of the first kind;  $U_n$  represent Tschebyshev polynomials of the second kind;  $H_n$  represent Hermite polynomials;  $L_n$  represent Laguerre polynomials.

TABLE 6.13 One-dimensional Laplace Transforms\*

Image function	Original function
$f(s) = s^{-1}$ $f(s) = s^{-2}$ $f(s) = s^{-3}$ $f(s) = s^{-4}$ $f(s) = s^{-5}$ $f(s) = s^{-n}$ $f(s) = s^{-1/2}$ $f(s) = s^{-3/2}$ $f(s) = s^{-5/2}$ $f(s) = s^{-7/2}$ $f(s) = s^{-9/2}$ $f(s) = s^{(-n-1/2)}$ $f(s) = (s + a)^{-1}$ $f(s) = (s + a)^{-2}$ $f(s) = (s - a)^{-2}$	$F(t) = 1$ $F(t) = t$ $F(t) = 0.5 t^2$ $F(t) = (\frac{1}{6}) t^3$ $F(t) = (\frac{1}{24}) t^4$ $F(t) = (\frac{1}{24}) t^{-1/2}$ $F(t) = \pi^{-1/2} t^{-1/2}$ $F(t) = 2\pi^{-1/2} t^{1/2}$ $F(t) = (\frac{4}{3}) \pi^{-1/2} t^{3/2}$ $F(t) = (\frac{8}{15}) \pi^{-1/2} t^{5/2}$ $F(t) = (16 \times 3 \times 5 \times \cdots \times (2n-1)) \times 2^n \pi^{-1/2} t^{(n-1/2)}$ $F(t) = e^{-at}$ $F(t) = e^{at}$ $F(t) = t e^{-at}$ $F(t) = t e^{at}$
$f(s) = s^{(-n-1/2)}$ $f(s) = (s + a)^{-1}$ $f(s) = (s - a)^{-1}$ $f(s) = (s + a)^{-2}$ $f(s) = (s - a)^{-2}$ $f(s) = (s + a)^{-3}$ $f(s) = (s - a)^{-3}$ $f(s) = (s + a)^{-4}$ $f(s) = (s - a)^{-4}$ $f(s) = (s + a)^{-5}$ $f(s) = (s - a)^{-5}$ $f(s) = (s + a)^{-n}$	$F(t) = ((1 \times 3 \times 5 \times \cdots \times (2n-1)) \times 2^n \pi^{-1/2} t^{(n-1/2)}$ $F(t) = e^{-at}$ $F(t) = e^{at}$ $F(t) = t e^{-at}$ $F(t) = t e^{at}$ $F(t) = 0.5 t^2 e^{-at}$ $F(t) = 0.5 t^2 e^{at}$ $F(t) = (\frac{1}{6}) t^3 e^{-at}$ $F(t) = (\frac{1}{24}) t^4 e^{-at}$ $F(t) = (\frac{1}{24}) t^4 e^{at}$ $F(t) = (\frac{1}{24}) t^4 e^{at}$ $F(t) = (\frac{1}{24}) t^4 e^{at}$
$f(s) = (s - a)^{-n}$ $f(s) = s(s + a)^{-3/2}$ $f(s) = (s^{2} + a^{2})^{-1}$ $f(s) = (s^{2} - a^{2})^{-1}$ $f(s) = s(s^{2} + a^{2})^{-1}$ $f(s) = s(s^{2} - a^{2})^{-1}$ $f(s) = s(s^{2} - a^{2})^{-1}$ $f(s) = (s^{4} - a^{4})^{-1}$ $f(s) = s^{2} (s^{4} - a^{4})^{-1}$	$F(t) = (1/(n-1)!) \ t^{(n-1)} e^{at}$ $F(t) = \pi^{-1/2} t^{-1/2} (e^{-at} - 2at \ e^{-at})$ $F(t) = a^{-1} \sin at$ $F(t) = a^{-1} \sinh at$ $F(t) = \cos at$ $F(t) = \cosh at$ $F(t) = 0.5 \ a^{-3} \sinh at$ $-0.5 \ a^{-3} \sin at$ $F(t) = 0.5 \ a^{-2} \cosh at$ $F(t) = 0.5 \ a^{-1} \sinh at$ $-0.5 \ a^{-1} \sinh at$

## TABLE 6.13 One-dimensional Laplace Transforms\* (Continued)

Image function	Original function
$f(s) = s^{3} (s^{4} - a^{4})^{-1}$ $f(s) = (s^{4} + 4a^{4})^{-1}$	$F(t) = 0.5 \cosh at + 0.5 \cos at \ F(t) = 0.25 \ a^{-3} \sin at \cosh at \ - 0.25 \ a^{-3} \cos at \sinh at$
$f(s) = s(s^4 + 4a^4)^{-1}$ $f(s) = s^2 (s^4 + 4a^4)^{-1}$	$F(t) = 0.5 \ a^{-2} \sin at \sinh at \ F(t) = 0.5 \ a^{-1} \sin at \cosh at \ + 0.5 \ a^{-1} \cos at \sinh at$
$f(s) = s^3(s^4 + 4a^4)^{-1}$	$F(t) = \cosh at \cos at$
$f(s) = 3(s^{-1} + 4a^{-1})$ $f(s) = 4a^3(s^4 + 4a^4)^{-1}$	$F(t) = \cosh at \cos at$ $F(t) = \sin at \cosh at - \cos at \sinh at$
$f(s) = (s^3 + a^2 s)^{-1}$	$F(t) = a^{-2} - a^{-2} \cos at$
$f(s) = (s^4 + a^2 s^2)^{-1}$	$F(t) = a^{-2}t - a^{-3}\sin at$
$f(s) = (s^2 + a^2)^{-2}$	$F(t) = 0.5 a^{-3} \sin at$
$f(s) = (s^2 - a^2)^{-2}$	$-0.5 a^{-2}t \cos at$
$f(s) = (s^2 - a^2)^2$	$F(t) = 0.5 \; a^{-2} t \; { m cosh} \; at \ - \; 0.5 \; a^{-3} \; { m sinh} \; at$
$f(s) = s(s^2 + a^2)^{-2}$	$F(t) = 0.5 \ a^{-1}t \sin at$
$f(s) = s(s^2 - a^2)^{-2}$	$F(t) = 0.5 a^{-1}t \sinh at$
$f(s) = s^2 (s^2 + a^2)^{-2}$	$F(t) = 0.5 \ a^{-1} \sin at + 0.5 \ t \cos at$
$f(s) = s^2 (s^2 - a^2)^{-2}$	$F(t) = 0.5 \ a^{-1} \sinh at + 0.5 \ t \cosh at$
$f(s) = s^3 (s^2 + a^2)^{-2}$	$F(t) = \cos at - 0.5 at \sin at$
$f(s) = s^3 (s^2 - a^2)^{-2}$	$F(t) = \cosh at + 0.5 at \sinh at$
$f(s) = (s^2 - a^2)(s^2 + a^2)^{-2}$	$F(t) = t \cos at$
$f(s) = (s^2 + a^2)(s^2 - a^2)^{-2}$	$F(t) = t \cosh at$
$f(s) = (s^2 + a^2)^{-3}$	$F(t) = (\frac{3}{8}) a^{-5} \sin at - (\frac{1}{8}) a^{-3}t^{2} \sin at$
	$-\frac{(78)}{6}a^{-1}t \sin at$ $-\frac{3}{8}a^{-4}t \cos at$
$f(s) = (s^2 - a^2)^{-3}$	$F(t) = (3/8) a^{-5} \sinh at + (1/8) a^{-3}t^{2} \sinh at$
$f(s) = s (s^2 + a^2)^{-3}$	
$f(s) = s (s^2 - a^2)^{-3}$	$-(1/8) a^{-2}t^{2} \cos at$ $F(t) = (1/8) a^{-2}t^{2} \cosh at$
$f(s) = s^2 (s^2 + a^2)^{-3}$	$-(1/8) a^{-3}t \sinh at$ $F(t) = (1/8) a^{-3} \sin at$
	$+\ ({}^{1}\!\!/\!\!s)\ a^{-1}t^{2}\sinat \ -\ {}^{1}\!\!/\!\!s\ a^{-2}t\cosat$
$f(s) = s^2 (s^2 - a^2)^{-3}$	$F(t) = (\frac{1}{8}) a^{-1}t^2 \sinh at$
	$-(1/8) a^{-3} \sinh at$
	$+ \frac{1}{8} a^{-2}t \cosh at$
$f(s) = s^3 (s^2 + a^2)^{-3}$	$F(t) = (\frac{3}{8}) a^{-1}t \sin at + (\frac{1}{8}) t^{2} \cos at$
$f(s) = s^3 (s^2 - a^2)^{-3}$	$F(t) = (3/8) a^{-1}t \sinh at + (1/8) t^{2} \cosh at$
$f(s) = s^4 (s^2 + a^2)^{-3}$	$F(t) = (3/8) a^{-1} \sin at$ $- (1/8) at^{2} \sin at + 5t \cos at$
$f(s) = s^4 (s^2 - a^2)^{-3}$	$F(t) = (\%) a^{-1} \sinh at$
$f(s) = s^5 (s^2 + a^2)^{-3}$	$+ (1/8) at^2 \sinh at + 5t \cosh at$ $F(t) = \cos at - (1/8) a^2t^2 \cos at$ $- (7/8) at \sin at$
$f(s) = s^5 (s^2 - a^2)^{-3}$	$F(t) = \cosh at + (\frac{1}{8}) a^2t^2 \cosh at + (\frac{7}{8}) at \sinh at$

**TABLE 6.13 One-dimensional Laplace Transforms\* (Continued)** 

Image function	Original function
$f(s) = (3s^2 - a^2)(s^2 + a^2)^{-3}$	$F(t) = 0.5 \ a^{-1}t^2 \sin at$
$f(s) = (3s^2 + a^2)(s^2 - a^2)^{-3}$	$F(t) = 0.5 \ a^{-1}t^2 \sinh at$
$f(s) = (s^2 - 3a^2s)(s^2 + a^2)^{-3}$	$F(t) = 0.5 t^2 \cos at$
$f(s) = (s^2 + 3a^2s)(s^2 - a^2)^{-3}$	$F(t) = 0.5 t^2 \cosh at$
$f(s) = 8a^3s^2 (s^2 - a^2)^{-3}$	$F(t) = \sin at + a^2t^2 \sin at - at \cos at$
$f(s) = (s^4 - 6a^2s^2 + a^4)(s^2 + a^2)^{-4}$	$F(t) = (\frac{1}{6}) t^3 \cos at$
$f(s) = (s^4 + 6a^2s^2 + a^4)(s^2 - a^2)^{-4}$	$F(t) = (\frac{1}{6}) t^3 \cosh at$
$f(s) = (s^3 - a^2 s) (s^2 + a^2)^{-4}$	$F(t) = (\frac{1}{24}) a^{-1}t^3 \sin at$
$f(s) = (s^3 + a^2s) (s^2 - a^2)^{-4}$	$F(t) = (\frac{1}{24}) a^{-1}t^3 \sinh at$
$f(s) = (s^2 + 2sa + a^2 + b^2)^{-1}$	$F(t) = b^{-1} e^{-at} \sin bt$
$f(s) = (s^2 - 2sa + a^2 + b^2)^{-1}$	$F(t) = b^{-1} e^{at} \sin bt$
$f(s) = (s^2 - 2sa + a^2 - b^2)^{-1}$	$F(t) = b^{-1} e^{at} \sinh bt$
$f(s) = (s + a) (s^2 + 2sa + a^2 + b^2)^{-1}$	$F(t) = e^{-at} \cos bt$
$f(s) = (s - a) (s^2 - 2sa + a^2 + b^2)^{-1}$	$F(t) = e^{at} \cos bt$
$f(s) = (s - a) (s^2 - 2sa + a^2 - b^2)^{-1}$	$F(t) = e^{at} \cosh bt$
$f(s) = (s + a)^{-1} (s + b)^{-1}$	$F(t) = (b - a)^{-1} e^{-at} - (b - a)^{-1} e^{-bt}$
when $a \neq b$	$\mathbf{D}(t)$ ( $\mathbf{D} = \mathbf{D}(t)$
$f(s) = s(s + a)^{-1} (s + b)^{-1}$	$F(t) = (a - b)^{-1}a e^{-at}$
when $a \neq b$	$-(a-b)^{-1}b e^{-bt}$
$f(s) = (s+a)^{1/2} - (s+b)^{1/2}$	$F(t) = 0.5 \ \pi^{-1/2} t^{-3/2} (e^{-bt} - e^{-at})$
$f(s) = s(s^2 + a^2)^{-1} (s^2 + b^2)^{-1}$ when $a^2 \neq b^2$	$F(t) = (b^2 - a^2)^{-1} \cos at  - (b^2 - a^2)^{-1} \cos bt$
when $a^{-} \neq b^{-}$ $f(s) = ((s+a)^{1/2} + (s+b)^{1/2})^{-1}$	$F(t) = (2b - 2a)^{-1/2} \pi^{-1/2} t^{-3/2} e^{-bt}$
$f(s) = ((s+a)^{-1} + (s+b)^{-1})$	$\pi(t) - (2b - 2a) + \pi + t + e - (2b - 2a)^{-1/2} \pi^{-1/2} t^{-3/2} e^{-at}$
$f(s) = s^{-3/2} e^{-a/s}$	$F(t) = \pi^{-1/2} a^{-1/2} \sin (2a^{1/2} t^{1/2})$
f(s) - s $ef(s) = \ln ((s + a)^{-1} (s + b))$	$F(t) = t^{-1} e^{-at} - t^{-1} e^{-bt}$
$f(s) = \ln ((s + a) - (s + b))$ $f(s) = \ln ((s - a)^{-1} (s - b))$	$F(t) = t - e - t - e$ $F(t) = t^{-1} e^{at} - t^{-1} e^{bt}$
$f(s) = \ln ((s^2 + a^2)^{-1} (s^2 + b^2))$	$F(t) = 2 t^{-1} \cos bt - 2 t^{-1} \cos at$
$f(s) = \ln (1 + s^{-2}a^2)$	$F(t) = 2 t^{-1} - 2 t^{-1} \cos at$
$f(s) = \ln (1 - s^{-2}a^2)$	$F(t) = 2 t^{-1} - 2 t^{-1} \cosh at$
$f(s) = s^{-1} \ln s$	$F(t) = -\ln t - \gamma$
$f(s) = -s^{-1} (\gamma + \ln s)$	$F(t) = \ln t$
$f(s) = s^{-1} \ln^2 s$	$F(t) = \ln^2 t + 2\gamma \ln t + \gamma^2$
	$-(\frac{1}{6}) \pi^2$
$f(s) = (\frac{1}{6}) s^{-1} \pi^2 + s^{-1} \ln^2 s + 2$	$F(t) = \ln^2 t$
$s^{-1} \gamma \ln s + s^{-1} \gamma^2$	
$f(s) = \tan^{-1}(s^{-1}a)$	$F(t) = t^{-1} \sin at$

\*The character F represents the original function; f represents the image function. The character t represents a real variable; s represents a complex variable; a and b represent constants; n represents a positive integer. The character e represents the natural logarithm base, approximately equal to 2.71828. The symbol  $\gamma$  represents Euler's constant, approximately equal to 0.577216. The symbol  $\pi$  represents the circumference-to-diameter ratio of a circle in a plane, approximately equal to 3.14159.

General

one-dimensional

$$f(s) = \int_0^\infty e^{-st} F(t) dt$$

Laplace transform

**TABLE 6.14 Lowercase Greek Alphabet** 

Symbol	Character name	Common representations	
α	alpha	current gain of bipolar transistor in common-base configuration; alpha particle; angular acceleration; angle; direction angle; transcendental number; scalar coefficient	
β	beta	current gain of bipolar transistor in common-emitter configuration; magnetic flux density; beta particle; angle; direction angle; transcendental number; scalar coefficient	
γ	gamma	gamma radiation; electrical conductivity; Euler's constant; gravity; direction angle; scalar coefficient; permutation; cycle	
δ	delta	derivative; variation of a quantity; point evaluation; support function; metric function; distance function; variation of an integral; Laplacian	
ε	epsilon	electric permittivity; natural logarithm base (approximately 2.71828); eccentricity; signature	
ζ	zeta	impedance, coefficient; coordinate variable in a transformation	
η	eta	electric susceptibility; hysteresis coefficient; efficiency; coordinate variable in a transformation	
$\theta$	theta	angle; phase angle; angle in polar coordinates; angle in cylindrical coordinates; angle in spherical coordinates; parameter; homomorphism	
ι	iota	definite description (in predicate logic)	
κ	kappa	dielectric constant; coefficient of coupling; curvature	
λ	lambda	wavelength; Wien Displacement Law constant; ratio; Lebesgue measure; eigenvalue	
$\mu$	mu	micro-; magnetic permeability; amplification factor; charge carrier mobility; mean; statistical parameter	
$\nu$	nu	frequency; reluctivity; statistical parameter; natural epimorphism	
ξ	xi	coordinate variable in a transformation	
o	omicron	order	
$\pi$	pi	ratio of circle circumference to diameter (approximately 3.14159); radian; permutation	
ρ	rho	electrical resistivity; variable representing an angle; curvature; correlation; metric; density	
σ	sigma	electrical conductivity; Stefan-Boltzmann constant; standard deviation; variance; mathematical partition; permutation; topology	

## 504 Chapter Six

TABLE 6.14 Lowercase Greek Alphabet (Continued)

Symbol	Character name	Common representations
au	tau	time-phase displacement; torsion; mathematical partition; topology
v	upsilon	_
$\phi$ or $\varphi$	phi	angle; phase angle; dielectric flux; angle in spherical coordinates; Euler phi function; mapping; predicate
arphi	chi	magnetic susceptibility; characteristic function; chromatic number; configuration of a body
$\psi$	psi	angle; mapping; predicate; chart
ω	omega	angular velocity; period; modulus of continuity

**TABLE 6.15 Uppercase Greek Alphabet** 

	Chamastan		
Symbol	Character name	Common representations	
A	alpha	_	
В	beta	magnetic flux density	
Γ	gamma	gamma match; general index set; curve; contour	
Δ	delta	delta match; three-phase AC circuit with no common ground; increment; difference quotient; difference sequence; Laplacian	
E	epsilon	voltage; energy	
Z	zeta	impedance	
Н	eta	efficiency	
Θ	theta	order	
I	iota	current	
K	kappa	magnetic susceptibility; degrees Kelvin	
$\Lambda$	lambda	general index set	
$\mathbf{M}$	mu	mutual inductance	
$\mathbf N$	nu	Avogadro's number (6.022169 $\times$ 10 <sup>23</sup> )	
臣	xi	_	
O	omicron	order	
П	pi	product; infinite product; homotopy	
P	rho	Power	
$\Sigma$	sigma	summation; series; infinite series	
T	tau	time constant; temperature	
Y	upsilon	_	
Φ	phi	magnetic flux; Frattini subgroup	
$\mathbf{X}$	chi	reactance	
$\Psi$	psi	dielectric flux	
Ω	omega	ohms; volume of a body	

TABLE 6.16 General Mmathematical Symbols and Their Common Meanings\*

Symbol	Character name	Common representations	
	decimal or radix point	separates integral part of number from fractional part	
$\forall$	universal qualifier	read "for all"	
#	pound sign	number; pounds	
3	existential qualifier	read "there exists" or "for some"	
%	per cent sign	read "parts per hundred" or "percent"	
‰	per mil sign	read "parts per thousand" or "permil"	
&	ampersand	logical AND operation	
@	at sign	read "at the rate of" or "at the cost of"	
( )	parentheses	encloses elements defining coordinates of a point; encloses elements of a of ordered numbers; encloses bounds of an open interval	
[]	brackets	encloses a group of terms that includes one or more groups in parenthese encloses elements of an equivalence class; encloses bounds of a closed interval	
{ }	braces	encloses a group of terms that includes one or more groups in brackets; encloses elements comprising a set	
[ ) or ( ]	half-brackets	encloses bounds of a half-open interval	
] [	inside-out brackets	encloses bounds of an open interval	
( ) or [ ]	parenthesis or brackets (enlarged)	encloses elements of a matrix	
*	asterisk	multiplication; logical AND operation	
×	cross	multiplication; logical AND operation; vector (cross) product of two vectors	
П	uppercase Greek letter pi (enlarged)	product of many values	

TABLE 6.16 General Mmathematical Symbols and Their Common Meanings\* (Continued)

Symbol	Character name	Common representations
•	dot	multiplication; logical AND operation; scalar (dot) product of two vectors
+	plus sign	addition; logical OR operation
Σ	uppercase Greek letter sigma (enlarged)	summation of many values
•	comma	separates large numbers by thousands; separates elements defining coordinates of a point; separates elements of a set of ordered numbers; separates bounds of an interval
_	minus sign	subtraction; logical NOT symbol
±	plus/minus sign	read "plus or minus" and defines the extent to which a value can deviate from the nominal value
'	slash or slant	division; ratio; proportion; separates parts of a Web site uniform resource locator (URL)
÷	_	division
	colon	ratio; separates hours from minutes; separates minutes from seconds
:	double colon	mean
	exclamation mark	factorial
≤	inequality sign	read "is less than or equal to"
<	inequality sign	read "is less than"
<<	inequality sign	read "is much less than"
=	equal sign	read "is equal to"; logical equivalence
≥	inequality sign	read "is greater than or equal to"
>	inequality sign	read "is greater than"
>>	inequality sign	read "is much greater than"
≅	congruence sign	read "is congruent with"

TABLE 6.16 General Mmathematical Symbols and Their Common Meanings\* (Continued)

Symbol	Character name	Common representations	
<b>≠</b>	unequal sign	read "is not equal to"	
=	equivalence sign	read "is logically equivalent to"	
≈	approximation sign	read "is approximately equal to"	
$\propto$	_	read "is proportional to"	
~	squiggle	read "is similar to"	
	triple dot	read "and so on" or "and beyond"	
	vertical line	read "is exactly divisible by"	
	vertical lines	absolute value of quantity between lines; length of vector quantity denoted between lines; distance between two points; cardinality of number; modulu	
	vertical line (elongated)	denotes limits of evaluation for a function	
	vertical lines (elongated)	determinant of matrix whose elements are enumerated between lines	
Х	uppercase Hebrew letter aleph	transfinite cardinal number; Continuum Hypothesis	
$\cap$	intersection sign	set-intersection operation	
U	union sign	set-union operation	
Ø	null sign	set containing no elements (empty set or null set)	
$\in$	_	read "is an element of"	
∉	_	read "is not an element of"	
$\subset$	_	read "is a proper subset of"	
$\supset$	implication sign	read "logically implies"	

TABLE 6.16 General Mmathematical Symbols and Their Common Meanings\* (Continued)

Symbol	Character name	Common representations
$\subseteq$	_	read "is a subset of"
¢	_	read "is not a proper subset of"
_	angle sign	angle; angle measure
$\perp$	_	read "is perpendicular to"
$\nabla$	del or nabla	vector differential operator
$\sqrt{}$	radical or surd	root; square root
⇔ or ↔	double arrow	read "if and only if" or "is logically equivalent to"
$\Rightarrow$	right arrow	logical implication
<i>:</i> .	three dots	read "therefore"
$\rightarrow$	right arrow	logical implication; convergence; mapping
<b>↑</b>	upward arrow	read "above" or "increasing"
$\downarrow$	downward arrow	read "below" or "decreasing"
д	_	partial derivative; Jacobian; surface of a body
ſ	_	integral
	_	double integral
$\int_{ m E}$	_	Riemann integral

TABLE 6.16 General Mmathematical Symbols and Their Common Meanings\* (Continued)

Symbol	Character name	Common representations	
ſ	_	contour integral	
$\iint_{\mathbf{S}}$	_	surface integral	
	_	triple integral	
° ∞	degree sign (superscript) infinity sign	degree of angle; degree of temperature infinity; an arbitrarily large number; an arbitrarily great distance away	

<sup>\*</sup>For meanings of Greek letters, refer to Tables 6.14 and 6.15.

TABLE 6.17 Comparison of Values in Decimal, Binary, Octal, and Hexadecimal Numbering Systems for Decimal 0 through 256

Decimal	Binary	Octal	Hexadecimal
0	0	0	0
1	1	1	1
<b>2</b>	10	<b>2</b>	2
3	11	3	3
4	100	4	4
5	101	5	5
6	110	6	6
7	111	7	7
8	1000	10	8
9	1001	11	9
10	1010	12	A
11	1011	13	В
12	1100	14	$\mathbf{C}$
13	1101	15	D
14	1110	16	${f E}$
15	1111	17	$\mathbf{F}$
16	10000	20	10
17	10001	21	11
18	10010	22	12
19	10011	23	13
20	10100	24	14
21	10101	25	15
22	10110	26	16
23	10111	27	17
24	11000	30	18
25	11001	31	19
26	11010	32	1A
27	11011	33	1B
28	11100	34	1C
29	11101	35	1D
30	11110	36	1E
31	11111	37	1F
32	100000	40	20
33	100001	41	21
34	100010	42	22
35	100011	43	23
36	100100	44	24
37	100101	45	25
38	100110	46	26
39	100111	47	27
40	101000	50	28
41	101001	51	29
42	101010	52 52	2A
43	101011	53	2B
44	101100	54	2C
45	101101	55	2D

TABLE 6.17 Comparison of Values in Decimal, Binary, Octal, and Hexadecimal Numbering Systems for Decimal 0 through 256 (*Continued*)

Decimal	Binary	Octal	Hexadecimal
46	101110	56	2E
47	101111	57	$2\mathrm{F}$
48	110000	60	30
49	110001	61	31
50	110010	62	32
51	110011	63	33
52	110100	64	34
53	110101	65	35
54	110110	66	36
55	110111	67	37
56	111000	70	38
57	111001	71	39
58	111010	72	3A
59	111011	73	3B
60	111100	74	3C
61	111101	75	3D
62	111110	76	3E
63	111111	77	3F
64	1000000	100	40
65	1000001	101	41
66	1000010	102	42
67	1000011	103	43
68	1000100	104	44
69	1000101	105	45
70	1000110	106	46
71	1000111	107	47
72	1001000	110	48
73	1001001	111	49
74	1001010	112	4A
<b>75</b>	1001011	113	4B
76	1001100	114	4C
77	1001101	115	4D
78 <b>7</b> 8	1001110	116	4E
79	1001111	117	4F
80	1010000	120	50
81	1010001	121	51
82	1010010	122	52
83	1010011	123	53
84	1010100	124	54
85	1010101	125	55 56
86	1010110	126	56 57
87	1010111	127	57 50
88	1011000	130	58 50
89	1011001	131	59 5 A
90	1011010	132	5A
91	1011011	133	5B

TABLE 6.17 Comparison of Values in Decimal, Binary, Octal, and Hexadecimal Numbering Systems for Decimal 0 through 256 (*Continued*)

-		•	•
Decimal	Binary	Octal	Hexadecima
92	1011100	134	5C
93	1011101	135	5D
94	1011110	136	$5\mathrm{E}$
95	1011111	137	5F
96	1100000	140	60
97	1100001	141	61
98	1100010	142	62
99	1100011	143	63
100	1100100	144	64
101	1100101	145	65
102	1100110	146	66
103	1100111	147	67
104	1101000	150	68
105	1101001	151	69
106	1101010	152	6A
107	1101011	153	6B
108	1101100	154	6C
109	1101101	155	6D
110	1101110	156	$6\mathrm{E}$
111	1101111	157	$6\mathrm{F}$
112	1110000	160	70
113	1110001	161	71
114	1110010	162	72
115	1110011	163	73
116	1110100	164	74
117	1110101	165	75
118	1110110	166	76
119	1110111	167	77
120	1111000	170	78
121	1111001	171	79
122	1111010	172	7A
123	1111011	173	$7\mathrm{B}$
124	1111100	174	$7\mathrm{C}$
125	1111101	175	7D
126	1111110	176	$7\mathrm{E}$
127	1111111	177	$7\mathrm{F}$
128	10000000	200	80
129	10000001	201	81
130	10000010	202	82
131	10000011	203	83
132	10000100	204	84
133	10000101	205	85
134	10000110	206	86
135	10000111	207	87
136	10001000	210	88
137	10001001	211	89

TABLE 6.17 Comparison of Values in Decimal, Binary, Octal, and Hexadecimal Numbering Systems for Decimal 0 through 256 (*Continued*)

Decimal	Binary	Octal	Hexadecimal
138	10001010	212	8A
139	10001011	213	8B
140	10001100	214	8C
141	10001101	215	8D
142	10001110	216	8E
143	10001111	217	8F
144	10010000	220	90
145	10010001	221	91
146	10010010	222	92
147	10010011	223	93
148	10010100	224	94
149	10010101	225	95
150	10010110	226	96
151	10010111	227	97
152	10011000	230	98
153	10011001	231	99
154	10011010	232	9A
155	10011011	233	9B
156	10011100	234	9C
157	10011101	235	9D
158	10011110	236	$9\mathrm{E}$
159	10011111	237	9F
160	10100000	240	A0
161	10100001	241	A1
162	10100010	242	A2
163	10100011	243	<b>A</b> 3
164	10100100	244	A4
165	10100101	245	A5
166	10100110	246	A6
167	10100111	247	A7
168	10101000	250	A8
169	10101001	251	A9
170	10101010	252	AA
171	10101011	253	AB
172	10101100	254	$\mathbf{AC}$
173	10101101	255	AD
174	10101110	256	$\mathbf{AE}$
175	10101111	257	$\operatorname{AF}$
176	10110000	260	$\mathbf{B0}$
177	10110001	261	B1
178	10110010	262	B2
179	10110011	263	B3
180	10110100	264	B4
181	10110101	265	B5
182	10110110	266	B6
183	10110111	267	B7

TABLE 6.17 Comparison of Values in Decimal, Binary, Octal, and Hexadecimal Numbering Systems for Decimal 0 through 256 (*Continued*)

Decimal	Binary	Octal	Hexadecimal
184	10111000	270	B8
185	10111001	271	B9
186	10111010	272	BA
187	10111011	273	BB
188	10111100	274	$\operatorname{BC}$
189	10111101	275	BD
190	10111110	276	${ m BE}$
191	10111111	277	$\operatorname{BF}$
192	11000000	300	C0
193	11000001	301	C1
194	11000010	302	C2
195	11000011	303	C3
196	11000100	304	C4
197	11000101	305	C5
198	11000110	306	C6
199	11000111	307	C7
200	11001000	310	C8
201	11001001	311	C9
202	11001010	312	$\mathbf{C}\mathbf{A}$
203	11001011	313	$^{\mathrm{CB}}$
204	11001100	314	$\mathbf{CC}$
205	11001101	315	$^{\mathrm{CD}}$
206	11001110	316	$\mathbf{CE}$
207	11001111	317	$\mathbf{CF}$
208	11010000	320	D0
209	11010001	321	D1
210	11010010	322	D2
211	11010011	323	D3
212	11010100	324	D4
213	11010101	325	D5
214	11010110	326	D6
215	11010111	327	D7
216	11011000	330	D8
217	11011001	331	D9
218	11011010	332	DA
219	11011011	333	DB
220	11011100	334	$\operatorname{DC}$
221	11011101	335	$\overline{\mathrm{DD}}$
222	11011110	336	$\mathbf{DE}$
223	11011111	337	$\mathbf{D}\mathbf{F}$
224	11100000	340	$\mathbf{E0}$
225	11100001	341	E1
226	11100010	342	E2
227	11100011	343	E3
228	11100100	344	E4
229	11100101	345	E5

TABLE 6.17 Comparison of Values in Decimal, Binary, Octal, and Hexadecimal Numbering Systems for Decimal 0 through 256 (*Continued*)

•		- 5	
Decimal	Binary	Octal	Hexadecimal
230	11100110	346	E6
231	11100111	347	$\mathbf{E7}$
232	11101000	350	$\mathbf{E8}$
233	11101001	351	E9
234	11101010	352	$\mathbf{E}\mathbf{A}$
235	11101011	353	EB
236	11101100	354	EC
237	11101101	355	$\mathrm{ED}$
238	11101110	356	$\mathbf{E}\mathbf{E}$
239	11101111	357	$\mathbf{EF}$
240	11110000	360	$\mathbf{F0}$
241	11110001	361	F1
242	11110010	362	F2
243	11110011	363	F3
244	11110100	364	F4
245	11110101	365	F5
246	11110110	366	F6
247	11110111	367	$\mathbf{F7}$
248	11111000	370	F8
249	11111001	371	F9
250	11111010	372	FA
251	11111011	373	FB
252	11111100	374	FC
253	11111101	375	FD
254	11111110	376	$\mathbf{FE}$
255	11111111	377	$\mathbf{FF}$
256	100000000	400	100

**TABLE 6.18 Flip-flop States** 

A: R-	S flip-flop		
${f R}$	$\mathbf{s}$	${f Q}$	$-\mathbf{Q}$
0	0	$\mathbf{Q}$	$-\mathbf{Q}$
0	1	1	0
1	0	0	1
1	1	?	?
B: J-	K flip-flop		
J	K	${f Q}$	$-\mathbf{Q}$
0	0	Q	$-\mathbf{Q}$
0	1	1	0
1	0	0	1
1	1	$-\mathbf{Q}$	Q

**TABLE 6.19 Logic Gates and Their Characteristics** 

Gate type	Number of inputs	Remarks
NOT	1	Changes state of input.
OR	2 or more	Output high if any inputs are high. Output low if all inputs are low.
AND	2 or more	Output low if any inputs are low. Output high if all inputs are high.
NOR	2 or more	Output low if any inputs are high. Output high if all inputs are low.
NAND	2 or more	Output high if any inputs are low. Output low if all inputs are high.
XOR	2	Output high if inputs differ. Output low if inputs are the same.
XNOR	2	Output low if inputs differ. Output high if inputs are the same.

TABLE 6.20A American Wire Gauge (AWG) Diameters

AWG	Millimeters	Inches
1	7.35	0.289
2	6.54	0.257
3	5.83	0.230
4	5.19	0.204
5	4.62	0.182
6	4.12	0.163
7	3.67	0.144
8	3.26	0.128
9	2.91	0.115
10	2.59	0.102
11	2.31	0.0909
12	2.05	0.0807
13	1.83	0.0720
14	1.63	0.0642
15	1.45	0.0571
16	1.29	0.0508
17	1.15	0.0453
18	1.02	0.0402
19	0.912	0.0359
20	0.812	0.0320
21	0.723	0.0285
22	0.644	0.0254
23	0.573	0.0226
24	0.511	0.0201
25	0.455	0.0179
26	0.405	0.0159
27	0.361	0.0142
28	0.321	0.0126
29	0.286	0.0113
30	0.255	0.0100
31	0.227	0.00894
32	0.202	0.00795
33	0.180	0.00709
34	0.160	0.00630
35	0.143	0.00563
36	0.127	0.00500
37	0.113	0.00445
38	0.101	0.00398
39	0.090	0.00354
40	0.080	0.00315

**TABLE 6.20B** British Standard Wire Gauge (NBS SWG) Diameters

NBS SWG	Millimeters	Inches
1	7.62	0.300
2	7.01	0.276
3	6.40	0.252
4	5.89	0.232
5	5.38	0.212
6	4.88	0.192
7	4.47	0.176
8	4.06	0.160
9	3.66	0.144
10	3.25	0.128
11	2.95	0.116
12	2.64	0.104
13	2.34	0.092
14	2.03	0.080
15	1.83	0.072
16	1.63	0.064
17	1.42	0.056
18	1.22	0.048
19	1.02	0.040
20	0.91	0.036
21	0.81	0.032
22	0.71	0.028
23	0.61	0.024
24	0.56	0.022
25	0.51	0.020
26	0.46	0.018
27	0.42	0.0164
28	0.38	0.0148
29	0.345	0.0136
30	0.315	0.0124
31	0.295	0.0116
32	0.274	0.0108
33	0.254	0.0100
34	0.234	0.0092
35	0.213	0.0084
36	0.193	0.0076
37	0.173	0.0068
38	0.152	0.0060
39	0.132	0.0052
40	0.122	0.0048

TABLE 6.20C Birmingham Wire Gauge (BWG) Diameters

BWG	Millimeters	Inches
1	7.62	0.300
2	7.21	0.284
3	6.58	0.259
4	6.05	0.238
5	5.59	0.220
6	5.16	0.203
7	4.57	0.180
8	4.19	0.165
9	3.76	0.148
10	3.40	0.134
11	3.05	0.120
12	2.77	0.109
13	2.41	0.095
14	2.11	0.083
15	1.83	0.072
16	1.65	0.064
17	1.47	0.058
18	1.25	0.049
19	1.07	0.042
20	0.889	0.035

TABLE 6.21 Maximum Safe Continuous DC Carrying Capacity, in Amperes, for Various Wire Sizes (AWG) in Open Air

Wire size, AWG	Current, A
8	73
9	63
10	55
11	47
12	41
13	36
14	31
15	26
16	22
17	18
18	15
19	13
20	11

TABLE 6.22 Resistivity of Various Gauges of Solid Copper Wire, in Micro-ohms per Meter, to Three Significant Figures

Wire size, AWG	Resistivity, $\mu\Omega/m$
2	523
4	831
6	1320
8	2100
10	3340
12	5320
14	8450
16	13,400
18	21,400
20	34,000
22	54,000
24	85,900
26	137,000
28	217,000
30	345,000

TABLE 6.23 Permeability Figures for Some Common Materials

Substance	Permeability (approx.)
Aluminum	Slightly more than 1
Bismuth	Slightly less than 1
Cobalt	60-70
Ferrite	100-3000
Free space	1
Iron	60-100
Iron, refined	3000-8000
Nickel	50-60
Permalloy	3000-30,000
Silver	Slightly less than 1
Steel	300-600
Super permalloys	100,000 to 1,000,000
Wax	Slightly less than 1
Wood, dry	Slightly less than 1

TABLE 6.24 Common Types of Solder Used in Industry

Solder type	Melting point	Common uses
Tin/lead 50/50 rosin core	430 F 220 C	Electronics
Tin/lead 60/40 rosin core, low heat	370 F 190 C	Electronics
Tin/lead 63/37 rosin core, low heat	360 F 180 C	Electronics
Silver high heat, high current	600 F 320 C	Electronics
Tin/lead 50/50 acid core	430 F 220 C	Sheet-metal bonding

TABLE 6.25 Bands in the Radio Spectrum

Standard designation	Frequency range	Wavelength range
Very Low (VLF)	3 kHz–30 kHz	100 km-10 km
Low (LF)	30  kHz - 300  kHz	10 km-1 km
Medium (MF)	$300 \text{ kHz}{-3 \text{ MHz}}$	1 km-100 m
High (HF)	$3~\mathrm{MHz}$ – $30~\mathrm{MHz}$	100 m-10 m
Very High (VHF)	$30~\mathrm{MHz} - 300~\mathrm{MHz}$	$10 \text{ m}{-}1 \text{ m}$
Ultra High (UHF)	$300~\mathrm{MHz}$ $-3~\mathrm{GHz}$	1  m-100  mm
Super High (SHF)	$3~\mathrm{GHz}{-30~\mathrm{GHz}}$	100 mm-10 mm
Extremely High (EHF)	$30~\mathrm{GHz}{-}300~\mathrm{GHz}$	$10 \text{ mm}{-}1 \text{ mm}$

**TABLE 6.26 Schematic Symbols Used in Electronics** 

Component	Symbol
Component	Symbol
Ammeter	——(Z)^
Amplifier general	
Amplifier, inverting	
Amplifier, operational	=
AND gate	
Antenna, balanced	
Antenna, general	Ψ
Antenna, loop	
Antenna, loop, multiturn	
Battery	<u></u> -          <del> </del> -
Capacitor, feedthrough	$\dashv \models$
Capacitor, fixed	
Capacitor, variable	**
Capacitor, variable, split-rotor	
Capacitor, variable, split-stator	<u></u>

TABLE 6.26 Schematic Symbols Used in Electronics (Continued)

Component	Symbol
Cathode, electron-tube, cold	, , , , , , , , , , , , , , , , , , ,
Cathode, electron-tube, directly heated	$\bigcap$
Cathode, electron-tube indirectly heated	
Cavity resonator	•
Cell, electrochemical	<u></u>
Circuit breaker	<b>-</b> ←
Coaxial cable	
Crystal, piezoelectric	$ \square$ $\vdash$
Delay line	
Diac	<del>-</del>
Diode, field-effect	<del></del>
Diode, general	<del></del>
Diode, Gunn	<b></b>
Diode, light-emitting	<u> </u>
Diode, photosensitive	<b>)</b>

TABLE 6.26 Schematic Symbols Used in Electronics (Continued)

Component	Symbol
Diode, PIN	
Diode, Schottky	
Diode, tunnel	<b>-</b>
Diode, varactor	<b>→</b>   -
Diode, zener	<del></del>
Directional coupler	<del></del>
Directional wattmeter	
Exclusive-OR gate	
Female contact, general	$\overline{}$
Ferrite bead	
Filament, electron-tube	$\cap$
Fuse	<b>-</b> o∕_o-
Galvanometer	
Grid, electron-tube	
Ground, chassis	

TABLE 6.26 Schematic Symbols Used in Electronics (Continued)

Component	Symbol
Ground, earth	<u>_</u>
Handset	
Headset, double	_6_
Headset, single	
Headset, stereo	
Inductor, air core	
Inductor, air core, bifilar	
Inductor, air core, tapped	
Inductor, air core, variable	
Inductor, iron core	
Inductor, iron core, bifilar	
Inductor, iron core, tapped	
Inductor iron core, variable	
Inductor, powdered-iron core	
Inductor, powdered-iron core, bifilar	

TABLE 6.26 Schematic Symbols Used in Electronics (Continued)

Component	Symbol
Inductor, powdered-iron core, tapped	
Inductor, powdered-iron core, variable	
Integrated circuit, general	(Designator)
Jack, coaxial or phono	<del>-</del>
Jack, phone, two-conductor	
Jack, phone, three-conductor	
Key, telegraph	
Lamp, incandescent	
Lamp, neon	<b>—</b>
Male contact, general	$\rightarrow$
Meter, general	<b>—</b> Ø—
Microammeter	
Microphone	

TABLE 6.26 Schematic Symbols Used in Electronics (Continued)

Component	Symbol
Microphone, directional	
Milliammeter	
NAND gate	
Negative voltage connection	<b>——o</b> –
NOR gate	
NOT gate	
Optoisolator	( ) ( ) ( ) ( ) ( ) ( ) ( ) ( ) ( ) ( )
OR gate	
Outlet, two-wire, nonpolarized	<del></del>
Outlet, two-wire, polarized	—(I)—
Outlet, three-wire	
Outlet, 234-V	
Plate, electron-tube	
Plug, two-wire, nonpolarized	<b>———</b>

TABLE 6.26 Schematic Symbols Used in Electronics (Continued)

Component	Symbol
Plug, two-wire, polarized	<del>-11-</del>
Plug, three-wire	<b>—</b>
Plug, 234-V	<b>-</b>
Plug, coaxial or phono	•
Plug, phone, two-conductor	
Plug, phone, three-conductor	
Positive voltage connection	<del></del> 0 +
Potentiometer	
Probe, radio-frequency	
Rectifier, gas-filled	
Rectifier, high-vacuum	<b>\$</b>
Rectifier, semiconductor	<del></del>
Rectifier, silicon-controlled	

TABLE 6.26 Schematic Symbols Used in Electronics (Continued)

Component	Symbol
Relay, double-pole, double-throw	
Relay, double-pole, single-throw	7 00000
Relay, single-pole, double-throw	
Relay, single-pole, single-throw	
Resistor, fixed	
Resistor, preset	->>>
Resistor, tapped	<b>-</b>
Resonator	
Rheostat	
Saturable reactor	
Signal generator	<b>-</b> ⊘ <b>-</b>
Solar battery	<u></u>

TABLE 6.26 Schematic Symbols Used in Electronics (Continued)

Component	Symbol
Solar cell	<u> </u>
Source, constant-current	<b>─</b>
Source, constant-voltage	· <u>·</u>
Speaker	
Switch, double-pole, double-throw	
Switch, double-pole, rotary	
Switch, double-pole, single-throw	
Switch, momentary-contact	
Switch, silicon-controlled	
Switch, single-pole, rotary	
Switch, single-pole, double-throw	
Switch, single-pole, single-throw	-00

TABLE 6.26 Schematic Symbols Used in Electronics (Continued)

Component	Symbol
Terminals, general, balanced	
Terminals, general, unbalanced	
Test point	——• ТР
Thermocouple	Or WINNIN
Transformer, air core	000000
Transformer, air core, step-down	000000
Transformer, air core, step-up	(00000)
Transformer, air core, tapped primary	00000
Transformer, air core, tapped secondary	00000
Transformer, iron core	70000 70000 70000
Transformer, iron core, step-down	00000
Transformer, iron core, step-up	0000
Transformer, iron core, tapped primary	00000
Transformer, iron core, tapped secondary	00000

TABLE 6.26 Schematic Symbols Used in Electronics (Continued)

Component	Symbol
Transformer, powdered-iron core	00000
Transformer, powdered-iron core, step-down	00000
Transformer, powdered-iron core, step-up	00000
Transformer, powdered-iron core, tapped primary	000000000000000000000000000000000000000
Transformer, powdered-iron core, tapped secondary	00000 00000
Transistor, bipolar, NPN	
Transistor, bipolar, PNP	
${\bf Transistor, field\text{-}effect, \textit{N}\text{-}channel}$	— <del>(1</del> )
${\bf Transistor, field\text{-}effect, \textit{P-}channel}$	-(1)
${\bf Transistor, MOS\ field\text{-}effect}, \textit{N-}{\bf channel}$	
Transistor, MOS field-effect, $P$ -channel	_(15)
${\bf Transistor, photosensitive, } NPN$	
${\it Transistor, photosensitive, PNP}$	

TABLE 6.26 Schematic Symbols Used in Electronics (Continued)

Component	Symbol
Transistor, photosensitive, field-effect, $N$ -channel	<b>→</b>
Transistor, photosensitive, field-effect, $P$ -channel	
Transistor, unijunction	
Triac	
Tube, diode	<b>\$</b>
Tube, heptode	
Tube, hexode	
Tube, pentode	
Tube, photosensitive	
Tube, tetrode	

TABLE 6.26 Schematic Symbols Used in Electronics (Continued)

Component	Symbol
Tube, triode	
Voltmeter	
Wattmeter	
Waveguide, circular	<del></del>
Waveguide, flexible	<b>-</b>
Waveguide, rectangular	
Waveguide, twisted	
Wires, crossing, connected	(preferred) or (alternative)
Wires, crossing, not connected	(preferred) or (alternative)

TABLE 6.27A VHF Television Broadcast Channels

Channel	Frequency, MHz
2	54-60
3	60–66
4	66-72
5	76-82
6	82–88
7	174–180
8	180–186
9	186-192
10	192–198
11	198–204
12	204-210
13	210–216

TABLE 6.27B UHF Television Broadcast Channels

Frequency, MHz
470–476
476 – 482
482–488
488-494
494 - 500
500 – 506
506 – 512
512 – 518
518 – 524
524 - 530
530 - 536
536 – 542
542 - 548
548 - 554
554-560
560-566
566 – 572
572 – 578
578 – 584
584 - 590
590 – 596
596-602
602–608
608-614
614 – 620
620-626
626 - 632

**TABLE 6.27B UHF Television Broadcast Channels (Continued)** 

Channel	Frequency, MHz
41	632-638
42	638-644
43	644 - 650
44	650 - 656
45	656 – 662
46	662 - 668
47	668 – 674
48	674 - 680
49	680-686
50	686 – 692
51	692-698
52	698 - 704
53	704-710
54	710 - 716
55	716 – 722
56	722 - 728
57	728 - 734
58	734 - 740
59	740 - 746
60	746 - 752
61	752 - 758
62	758 - 764
63	764 - 770
64	770 – 776
65	776 – 782
66	782 - 788
67	788 – 794
68	794–800
69	800–806

TABLE 6.28 Common Q Signals and Their Meanings

Signal	Query and response
QRA	What is the name of your station? The name of my station is —.
QRB	How far from my station are you? I am — miles or — kilometers from your station.
QRD	From where are you coming, and where are you going? I am coming from —, and am going to —.
QRG	What is my frequency, or that of —? Your frequency, or that of —, is— (kHz, MHz, GHz).
QRH	Is my frequency unstable? Your frequency is unstable.
QRI	How is the tone of my signal? Your signal tone is: 1 (good), 2 (fair), 3 (poor).
QRK	How readable is my signal? Your signal is: 1 (unreadable), 2 (barely readable), 3 (readable with difficulty), 4 (readable with almost no difficulty), 5 (perfectly readable).
QRL	Are you busy? Or, Is this frequency in use? I am busy. Or, This frequency is in use.
QRM	Are you experiencing interference from other stations? I am experiencing interference from other stations.
QRN	Is your reception degraded by sferics or electrical noise? My reception is degraded by sferics or electrical noise.
QRO	Should I increase my transmitter output power? Increase your transmitter output power.
QRP	Should I reduce my transmitter output power? Reduce your transmitter output power.
QRQ	Should I send (Morse code) faster? Send (Morse code) faster.
QRS	Should I send (Morse code) more slowly? Send (Morse code) more slowly.
QRT	Shall I stop transmitting? Or, Are you going to stop transmitting? Stop transmitting. Or, I am going to stop transmitting.
QRU	Do you have information for me? I have no information for you.
QRV	Are you ready for —? I am ready for —.
QRW	Should I tell — that you are calling him/her/them? Tell — that I am calling him/her/them.
QRX	When will you call me again? I will call you again at —.

TABLE 6.28 Common Q Signals and Their Meanings (Continued)

Signal	Query and response
QRY	What is my turn in order? Your turn is number — in order.
QRZ	Who is calling me? You are being called by —.
QSA	How strong are my signals? Your signals are: 1 (almost inaudible), 2 (weak), 3 (fairly strong), 4 (strong), 5 (very strong).
QSB	Are my signals varying in strength? Your signals are varying in strength.
QSD	Are my signals mutilated? Or, is my keying bad? Your signals are mutilated. Or, your keying is bad.
QSG	Should I send more than one message? Send — messages.
QSJ	What is your charge per word? My charge per word is —.
QSK	Can you hear me between your signals? Or, Do you have full breakin capability? I can hear you between my signals. Or, I have full break-in capability.
QSL	Do you acknowledge receipt of my message? I acknowledge receipt of your message.
QSM	Should I repeat my message? Repeat your message.
QSN	Did you hear me on — (frequency, channel, or wavelength)? I heard you on — (frequency, channel, or wavelength).
QSO	Can you communicate with —? I can communicate with —.
QSP	Will you send a message to —? I will send a message to —.
QSQ	Is there a doctor there? Or, Is — there? There is a doctor here. Or, — is here.
QSU	On what frequency, channel, or wavelength should I reply? Reply on — (frequency, channel, or wavelength).
QSV	Shall I transmit a series of V's for test purposes? Transmit a series of V's for test purposes.
QSW	On which frequency, channel, or wavelength will you transmit? I will transmit on — (frequency, channel, or wavelength).
QSX	Will you listen for me? Or, Will you listen for —? I will listen for you. Or, I will listen for —.
QSY	Should I change frequency, channel, or wavelength? Change frequency, channel, or wavelength to —.

TABLE 6.28 Common Q Signals and Their Meanings (Continued)

Signal	Query and response
QSZ	Should I send each word or word group more than once? Send each word or word group more than once.
QTA	Should I cancel message number —? Cancel message number —.
QTB	Does your word count agree with mine? My word count disagrees with yours.
QTC	How many messages do you have to send? I have — messages to send.
QTE	What is my bearing relative to you? Your bearing relative to me is — (azimuth degrees).
QTH	What is your location? My location is —.
QTJ	What is the speed at which your vehicle is traveling? My vehicle is traveling at — (miles or kilometers per hour).
QTL	In what direction are you headed? I am headed toward —. Or, My heading is — (azimuth degrees).
QTN	When did you leave —? I left — at —.
QTO	Are you airborne? I am airborne.
QTP	Do you intend to land? I intend to land.
QTR	What is the correct time? The correct time is — Coordinated Universal Time (UTC).
QTX	Will you stand by for me? I will stand by for you until —.
QUA	Do you have information concerning —? I have information concerning —.
QUD	Have you received my urgent signal, or that of —? I have received your urgent signal, or that of —.
QUF	Have you received my distress signal, or that of —? I have received your distress signal, or that of —.

TABLE 6.29 Ten-Code Signals and Their Meanings

	Ten-code signals used in the Citizens Radio Service.
Signal	Query and response
10-1	Are you having trouble receiving my signals? I am having trouble receiving your signals.
10-2	Are my signals good? Your signals are good.
10-3	Shall I stop transmitting? Stop transmitting.
10-4	Have you received my message completely? I have received your message completely.
10-5	Shall I relay a message to —? Relay a message to —.
10-6	Are you busy? I am busy; stand by until —.
10-7	Is your station out of service? My station is out of service.
10-8	Is your station in service? My station is in service.
10-9	Shall I repeat my message? Or, Is reception poor? Repeat your message. Or, Reception is poor.
10-10	Are you finished transmitting? I am finished transmitting.
10-11	Am I talking too fast? You are talking too fast.
10-12	Do you have visitors? I have visitors.
10-13	How are your weather and road conditions? My weather and road conditions are —.
10-14	What is the local time, or the time at —? The local time, or the time at —, is —.
10-15	Shall I pick up — at —? Pick up — at —.
10-16	Have you picked up —? I have picked up —.
10-17	Do you have urgent business? I have urgent business.
10-18	Have you any information for me? I have some information for you; it is —.
10-19	Have you no information for me? I have no information for you.

TABLE 6.29 Ten-Code Signals and Their Meanings (Continued)

-	Ten-code signals used in the Citizens Radio Service.
Signal	Query and response
10-20	Where are you located? I am located at —.
10-21	Shall I call you on the telephone? Call me on the telephone.
10-22	Shall I report in person to —? Report in person to —.
10-23	Shall I stand by? Stand by until —.
10-24	Are you finished with your last assignment? I am finished with my last assignment.
10-25	Are you in contact with —? I am in contact with —.
10-26	Shall I disregard the information you just sent? Disregard the information I just sent.
10-27	Shall I move to channel —? Move to channel —.
10-30	Is this action legal or is it illegal? This action is illegal.
10-33	Do you have an emergency message? I have an emergency message.
10-34	Do you have trouble? I have trouble.
10-35	Do you have confidential information? I have confidential information.
10-36	Is there an accident? There is an accident at —.
10-37	Is a tow truck needed? A tow truck is needed at —.
10-38	Is an ambulance needed? An ambulance is needed at —.
10-39	Is there a convoy at —? There is a convoy at —.
10-41	Shall we change channels? Change channels.
10-60	Please give me your message number. My message number is —.
10-63	Is this net directed? This net is directed.

TABLE 6.29 Ten-Code Signals and Their Meanings (Continued)

	Ten-code signals used in the Citizens Radio Service.
Signal	Query and response
10-64	Do you intend to stop transmitting? I intend to stop transmitting.
10-65	Do you have a net message for —? I have a net message for —.
10-66	Do you wish to cancel your messages number ——through —? I wish to cancel my messages number — through —.
10-67	Shall I stop transmitting to receive a message? Stop transmitting to receive a message.
10-68	Shall I repeat my messages number — through —? Repeat your messages number — through —.
10-70	Have you a message? I have a message.
10-71	Shall I send messages by number? Send messages by number.
10-79	Shall I inform — regarding a fire at —? Inform — regarding a fire at —.
10-84	What is your telephone number? My telephone number is —.
10-91	Are my signals weak? Your signals are weak.
10-92	Are my signals distorted? Your signals are distorted.
10-94	Shall I make a test transmission? Make a test transmission.
10-95	Shall I key my microphone without speaking? Key your microphone without speaking.
	Ten-code signals used in law enforcement
10-1	Are you having trouble receiving my signals? I am having trouble receiving your signals.
10-2	Are my signals good? Your signals are good.
10-3	Shall I stop transmitting? Stop transmitting.
10-4	Have you received my message in full? I have received your message in full.
10-5	Shall I relay a message to —? Relay a message to —.
10-6	Are you busy? I am busy; stand by until —.

TABLE 6.29 Ten-Code Signals and Their Meanings (Continued)

Ten-code signals used in law enforcement	
Signal	Query and response
10-7	Is your station out of service? My station is out of service.
10-8	Is your station in service? My station is in service.
10-9	Shall I repeat my message? Repeat your message.
10-10	Is there a fight in progress at your location? There is a fight in progress at my location.
10-11	Do you have a case involving a dog? I have a case involving a dog.
10-12	Shall I stand by? Or, Shall I stand by until —? Stand by. Or, Stand by until —.
10-13	How are your weather and road conditions? My weather and road conditions are —.
10-14	Have you received a report of a prowler? I have received a report of a prowler.
10-15	Is there a civil disturbance at your location? There is a civil disturbance at my location.
10-16	Is there domestic trouble at your location? There is domestic trouble at my location.
10-17	Shall I meet the person who issued the complaint? Meet the person who issued the complaint.
10-18	Shall I hurry to finish this assignment? Hurry to finish this assignment.
10-19	Shall I return to —? Return to —.
10-20	What is your location? My location is —.
10-21	Shall I call — by telephone? Call — by telephone.
10-22	Shall I ignore the previous information? Ignore the previous information.
10-23	Has — arrived at —? —has arrived at —.
10-24	Have you finished your assignment? I have finished my assignment.
10-25	Shall I report in person to —? Report in person to —.

TABLE 6.29 Ten-Code Signals and Their Meanings (Continued)

TABLE 0.29 Tell-Code Signals and Their Meanings (Continued)	
<del></del>	Ten-code signals used in law enforcement
Signal	Query and response
10-26	Are you detaining a subject? I am detaining a subject.
10-27	Do you have data on driver license number —? Here is data on driver license number —.
10-28	Do you have data on vehicle registration number —? Here is data on vehicle registration number —.
10-29	Shall I check records to see if — is a wanted person? Check records to see if — is a wanted person.
10-30	Is — using a radio illegally? — is using a radio illegally.
10-31	Is there a crime in progress at your location (or at —)? There is a crime in progress at my location (or at —).
10-32	Is there a person with a gun at your location (or at —)? There is a person with a gun at my location (or at —).
10-33	Is there an emergency at your location (or at —)? There is an emergency at my location (or at —.)
10-34	Is there a riot at your location (or at —)? There is a riot at my location (or at —).
10-35	Do you have an alert concerning a major crime? I have an alert concerning a major crime.
10-36	What is the correct time? The correct time is — local (or — UTC).
10-37	Shall I investigate a suspicious vehicle? Investigate a suspicious vehicle.
10-38	Are you stopping a suspicious vehicle? I am stopping a suspicious vehicle (of type —).
10-39	Is your (or this) situation urgent? My (or this) situation is urgent, use lights and/or siren.
10-40	Shall I refrain from using my light or siren? Refrain from using your light or siren.
10-41	Are you just starting duty? I am just starting duty.
10-42	Are you finishing duty? I am finishing duty.
10-43	Do you need, or are you sending, data about —? I need, or am sending, data about —.
10-44	Do you want to leave patrol? I want to leave patrol and go to —.

TABLE 6.29 Ten-Code Signals and Their Meanings (Continued)

Ten-code signals used in law enforcement	
Signal	Query and response
10-45	Is there a dead animal at your location (or at —)? There is a dead animal at my location (or at —).
10-46	Shall I assist a motorist at my location (or at —)? Or, are you assisting a motorist at your location (or at —)? Assist a motorist at your location (or at —). Or, I am assisting a motorist at my location (or at —).
10-47	Are road repairs needed now at your location (or at —)? Road repairs are needed now at my location (or at —).
10-48	Does a traffic standard need to be fixed at your location (or at —)? A traffic standard needs to be fixed at my location (or at —).
10-49	Is a traffic light out at your location (or at ——? A traffic light is out at my location (or at —).
10-50	Is there an accident at your location (or at —)? There is an accident at my location (or at —).
10-51	Is a tow truck needed at your location (or at —)? A tow truck is needed at my location (or at —).
10-52	Is an ambulance needed at your location (or at —)? An ambulance is needed at my location (or at —).
10-53	Is the road blocked at your location (or at —)? The road is blocked at my location (or at —).
10-54	Are there animals on the road at your location (or at —)? There are animals on the road at my location (or at —).
10-55	Is there a drunk driver at your location (or at —)? There is a drunk driver at my location (or at —).
10-56	Is there a drunk pedestrian at your location (or at —)? There is a drunk pedestrian at my location (or at —).
10-57	Has there been a hit-and-run accident at your location (or at —)? There has been a hit-and-run accident at my location (or at —).
10-58	Shall I direct traffic at my location (or at —)? Direct traffic at your location (or at —).
10-59	Is there a convoy at your location (or at —)? Or, does — need an escort? There is a convoy at my location (or at —). Or, —needs an escort.
10-60	Is there a squad at your location (or at —)? There is a squad at my location (or at —).
10-61	Are there personnel in your vicinity (or in the vicinity of —)? There are personnel in my vicinity (or in the vicinity of —).
10-62	Shall I reply to the message of —? Reply to the message of —.

TABLE 6.29 Ten-Code Signals and Their Meanings (Continued)

Ten-code signals used in law enforcement	
Signal	Query and response
10-63	Shall I make a written record of —? Make a written record of —.
10-64	Is this message to be delivered locally? This message is to be delivered locally.
10-65	Do you have a net message assignment? I have a net message assignment.
10-66	Do you want to cancel message number —? I want to cancel message number —.
10-67	Shall I clear for a net message? Clear for a net message.
10-68	Shall I disseminate data concerning —? Disseminate data concerning —.
10-69	Have you received my messages numbered — through —? I have received your messages numbered — through —.
10-70	Is there a fire at your location (or at —)? There is a fire at my location (or at —).
10-71	Shall I advise of details concerning the fire at my location (or at —)?  Advise of details concerning the fire at your location (or at —).
10-72	Shall I report on the progress of the fire at my location (or at —)? Report on the progress of the fire at your location (or at —).
10-73	Is there a report of smoke at your location (or at —)? There is a report of smoke at my location (or at —).
10-74	(No query) Negative.
10-75	Are you in contact with —? I am in contact with —.
10-76	Are you going to —? I am going to —.
10-77	When do you estimate arrival at —? I estimate arrival at — at — local time (or — UTC).
10-78	Do you need help? I need help at this location (or at —).
10-79	Shall I notify a coroner of —? Notify a coroner of —.
10-82	Shall I reserve a hotel or motel room at —? Reserve a hotel or motel room at —.
10-85	Will you (or —) be late? I (or —) will be late.

TABLE 6.29 Ten-Code Signals and Their Meanings (Continued)

	Ten-code signals used in law enforcement
Signal	Query and response
10-87	Shall I pick up checks for distribution? Pick up checks for distribution. Or, I am picking up checks for distribution.
10-88	What is the telephone number of —? The telephone number of — is —.
10-90	Is there a bank alarm at your location (or at —)? There is a bank alarm at my location (or at —).
10-91	Am I using a radio without cause? Or, Is — using a radio without cause?  You are using a radio without cause. Or, — is using a radio without cause.
10-93	Is there a blockade at your location (or at —)? There is a blockade at my location (or at —).
10-94	Is there an illegal drag race at your location (or at —)? There is an illegal drag race at my location (or at —).
10-96	Is there a person acting mentally ill at your location (or at —)? There is a person acting mentally ill at my location (or at —).
10-98	Has someone escaped from jail at your location (or at —)? Someone has escaped from jail at my location (or at —).
10-99	<ul> <li>Is — wanted or stolen?</li> <li>— is wanted or stolen. Or, there is a wanted person or stolen article at —.</li> </ul>

**TABLE 6.30 The International** Morse Code

Character	Symbol
A	•-
В	
C	
D	
E	•
F	••-•
G	•
H	••••
I	••
J K	•
L	
M	
N	_•
0	
P	•
Q	
Q R	•-•
S	• • •
T	_
$\begin{array}{c} U \\ V \end{array}$	••-
V	•••-
W	•
X	-••-
Y	
Z	••
0	
1 2	•
3	•••
4	•••-
5	••••
6	
7	
8	•
9	•
Period	•-•
Comma	
Query	••
Slash	
Dash	
Break (pause)	
Semicolon	
Colon	
-	

TABLE 6.31 Phonetic Alphabet as Recommended by the International Telecommunication Union (ITU). Uppercase Indicates Syllable Emphasis

Letter	Phonetic
A	AL-fa
В	BRAH-vo
$\mathbf{C}$	m CHAR-lie
D	DEL-ta
${f E}$	ECK-o
$\mathbf{F}$	FOX-trot
G	$\operatorname{GOLF}$
H	ho-TEL
I	IN-dia
J	$ m Ju ext{-}li ext{-}ETTE$
K	KEE-low
${f L}$	LEE-ma
$\mathbf{M}$	MIKE
N	No-VEM-ber
O	OS-car
P	pa-PA
Q	Que-BECK
R	ROW-me-oh
$\mathbf{S}$	see-AIR-ah
T	TANG-go
U	YOU-ni-form
V	VIC-tor
W	WHIS-key
X	X-ray
Y	YANK-key
${f Z}$	ZOO-loo

TABLE 6.32 Coordinated Universal Time (UTC) with Conversion for the Various Time Zones within the United States\*

UTC	EDT	EST/CDT	CST/MDT	MST/PDT	PST
0000	2000*	1900*	1800*	1700*	1600*
0100	2100*	2000*	1900*	1800*	1700*
0200	2200*	2100*	2000*	1900*	1800*
0300	2300*	2200*	2100*	2000*	1900*
0400	0000	2300*	2200*	2100*	2000*
0500	0100	0000	2300*	2200*	2100*
0600	0200	0100	0000	2300*	2200*
0700	0300	0200	0100	0000	2300*
0800	0400	0300	0200	0100	0000
0900	0500	0400	0300	0200	0100
1000	0600	0500	0400	0300	0200
1100	0700	0600	0500	0400	0300
1200	0800	0700	0600	0500	0400
1300	0900	0800	0700	0600	0500
1400	1000	0900	0800	0700	0600
1500	1100	1000	0900	0800	0700
1600	1200	1100	1000	0900	0800
1700	1300	1200	1100	1000	0900
1800	1400	1300	1200	1100	1000
1900	1500	1400	1300	1200	1100
2000	1600	1500	1400	1300	1200
2100	1700	1600	1500	1400	1300
2200	1800	1700	1600	1500	1400
2300	1900	1800	1700	1600	1500
2400	2000	1900	1800	1700	1600

<sup>\*</sup>Asterisks indicate previous day from UTC.

# Suggested Additional References

#### **Books and CD-ROMs**

- Basu, D., Dictionary of Pure and Applied Physics (Boca Raton, FL: CRC Press, 2000) Clark, D., Dictionary of Analysis, Calculus, and Differential Equations (Boca Raton, FL: CRC Press, 2000)
- Crowhurst, N. and Gibilisco, S., Mastering Technical Mathematics—2nd Edition (New York, NY: McGraw-Hill, 1999)
- Dorf, R., Electrical Engineering Handbook—2nd Edition (Boca Raton, FL: CRC Press, 1997)
- Lide, D., Handbook of Chemistry and Physics—81st Edition (Boca Raton, FL: CRC Press, 2000)
- Shackelford, J. and Alexander, W., *Materials Science and Engineering Handbook—3rd Edition* (Boca Raton, FL: CRC Press, 2000)
- Van Valkenburg, M., Reference Data for Engineers: Radio, Electronics, Computer and Communications (Indianapolis, IN: Howard W. Sams & Co., 1998)
- Veley, V., The Benchtop Electronics Reference Manual (New York, NY: McGraw-Hill, 1994)
- Weisstein, E., Concise Encyclopedia of Mathematics CD-ROM (Boca Raton, FL: CRC Press, 1999)

#### Web sites

TechTarget.com, Inc., whatis.com (www.whatis.com)
Weisstein, E., Eric Weisstein's Treasure Troves of Science (www.treasure-troves.com)

Absolutely convergent infinite series, 210	AC, 274
Absolute refractive index, 392–393	average, 275
AC amperage, 280	effective, 276
AC amplitude, 274	instantaneous, 274, 276
AC conductance, 278	negative peak, 275
Acceleration:	peak, 275
angular, 367, 368	peak-to-peak, 276
average, 359	positive peak, 275
centripetal, 369–370	Ampere, 265
instantaneous, 360	Angle addition, 105
Acoustic waves:	Anderson bridge, 339
intensity of, 388–389	Angle-angle-angle triangles, 110–111
speed of, in ideal gas, 388	Angle bisection, 103, 104
speed of, versus temperature, 388	Angle notation, 102–103
Actinium, 449	Angle-side-angle triangles, 110
AC voltage, 282	Angle subtraction, 105
Addition:	Angular acceleration:
Boolean, 196-197	definition of, 367
of 1, Boolean, 197	vs torque, 368
of identical quantities, Boolean, 197	Angular frequency, 327, 367
of opposites, Boolean, 197	Angular impulse, 368
property, 34	Angular momentum, 368
vector, 89–90	Angular speed, average, 366–367
Additive identity:	Antenna:
in arithmetic, 21	$\frac{1}{4}$ -wave vertical, 336–337
Boolean, 197	½-wave dipole, 336
Additive inverse, 21, 33	efficiency, 335
Admittance, 278	harmonic, 337–338
Alnico, 460	radiation resistance, 335
Alpha:	resonant unterminated long wire, 338
as function of beta, 311	Antimony, 430–431
definition of, 310	Arccosecant:
Alternate exterior angles, 107	definition of, 144
Alternate interior angles, 106	graph of, 146-147, 148
Alternating current, 273–285	hyperbolic, see hyperbolic arccosecant
Alternating infinite sequence, 205	Arccosine:
Alternating infinite series, 208	definition of, 144
Alumel, 460	graph of, 145, 147
Alumina, 460	hyperbolic, see hyperbolic arccosine
Aluminum, 415–416	Arccotangent:
Aluminum antimonide, 461	definition of, 144
American Wire Gauge, table of, 476, 518	graph of, 148-149
Americium, 452	hyperbolic, see hyperbolic arccotangent
Amplitude:	Archimedes' Principle, 376

Arcsecant:	Bernoulli's Law for fluids, 379
definition of, 144	Beryllia, 461
graph of, 147–148	Beryllium, 412
hyperbolic, see hyperbolic arcsecant	Beryllium oxide, 461
Arcsine:	Beta:
definition of, 144	as function of alpha, 311
graph of, 144, 146	definition of, 310
hyperbolic, see hyperbolic arcsine	Beta distribution, 256–257
Arctangent:	Binary numbers, 8
definition of, 144	Binomial distribution:
graph of, 145–146, 147	expectation of, 254
hyperbolic, see hyperbolic arctangent	standard deviation of, 255
Area thermal expansion, 380	variance of, 254
Argon, 417	Binomial formula, 31
Arithmetic-geometric series, 213	Binomial random variable formula, 254
Arithmetic interpolation, 25	Binomial series, 215
Arithmetic mean, 25	Bipolar transistors, 308–315
Arithmetic series, 212	Birmingham Wire Gauge, table of, 476,
Arsenic, 423	520
Associativity:	Bisection:
of addition, 22	of angle, 103
of addition, Boolean, 198	Bismuth, 446
of disjunction, 202	Bohrium, 457
of multiplication, 23	Boolean algebra, 195–200
of multiplication, Boolean 199	Boron, 412
of vector addition, 93–95	Bounded infinite sequence, 205
of vector-scalar multiplication, 95-96	Bridge circuits:
Astatine, 447	Anderson, 339
Atomic numbers, table of, 475, 486–488	definition of, 339
Atom, mass of, 382	Hay, 339–340
Audibility, threshold of, 389	Maxwell, 340–341
Average:	Owen, 341–342
acceleration, 359	Schering, 341–342
amplitude, 275	Wheatstone, 343
translational kinetic energy, 383	Wien, 343–344
value of function over interval, 240	British Standard Wire Gauge, table of, 476, 519
Balmer series, 408	Broadcast channels:
Bandpass filter:	UHF TV, table of, 477, 536–537
constant-k, 299	VHF TV, table of, 477, 536
definition of, 298–299	Bromine, 423–424
series <i>m</i> -derived, 299–301	210
shunt m-derived, 301	Cadmium, 429
Bandstop filter:	Cadmium borate, 461
constant-k, 302	Cadmium selenide, 461
definition of, 302	Cadmium silicate, 461
series m-derived, 302–304	Cadmium sulfide, 462
shunt <i>m</i> -derived, 304	Cadmium tungstate, 462
Barium, 433	Caesium, 432–433
Barium-strontium oxides, 461	Calcium, 418
Barium-strontium titanate, 461	Calcium phosphate, 462
Barium titanate, 461	Calcium tungstate, 462
Berkelium, 453	Californium, 453–454
Bernoulli differential equation, 248	Capacitive reactance, 277–278

Capacitive susceptance, 279–280	Coaxial cable, characteristic impedance
Carbon, 412–413	of, 328
Carborundum, 467	Cobalt, 420–421
Cardinality, 5	Coincident sets, 5
Cardioid:	Collisions:
equation of, 63–64	and momentum, 366
graph of, 71	elastic, 366
Cartesian plane, 44–59	Common-base circuit, 310
Cartesian three-space, 67, 73	Common-collector circuit, 313
Cartesian vs. polar coordinates, 58–59	Common-drain circuit, 317
Cathode-follower circuit, 321	Common-emitter circuit, 309
Cathode resistance, required external, 323	Common exponential: definition of, 180
Celestial latitude, 65–66	exponential of, 184
Celestial longitude, 65–66	graph of, 181
Centripetal acceleration, 369–370	of ratio, 185
Centripetal force, 369–370	product of, 183
Cerium, 434	product of natural and, 184
Cesium, 432–433	ratio of, 183
Chain rule, 222	ratio of natural to, 185
Characteristic curve, semiconductor	ratio to natural, 184
diode, 308	reciprocal of, 183
Characteristic impedance:	Common logarithm:
of ½-wave matching section, 331	definition of, 174
of coaxial cable, 328	graph of, 175
of two-wire line, 328	in terms of natural logarithm, 176
Charge:	of power, 178
versus current and time, 263–264	of power of 10, 179
Charging, 264	of product, 177
Chemical symbols, table of, 475, 486–488	of ratio, 178
Chi-square distribution, 257–258	of reciprocal, 178
Chlorine, 417	of root, 179
Chromel, 462	Common-source circuit, 316
Chromium, 419-420	Commutativity:
Chromium dioxide, 462	negative, of cross product, 92–93
Circle:	of addition, 22
equation of, in Cartesian coordinates,	of addition, Boolean, 197
53	of conjunction, 203
equation of, in polar coordinates, 59	of disjunction, 202
graph of, in Cartesian coordinates, 53-	of dot product, 91–92
54	of multiplication, 22
graph of, in polar coordinates, 61-62	of multiplication, Boolean, 199
interior area of, 126	of vector addition, 89–90
perimeter of, 126	of vector-scalar multiplication, 90-91
Circular functions, 139–149	Complementary events, 251
as imaginary powers of $e$ , $141-142$	Complex admittances in parallel, 280
basic, 139–140	Complex conjugates, 17
inverse, 144–149	Complex impedances in parallel, 280
right-triangle model of, 141	Complex impedances in series, 278
secondary, 140	Complex numbers, 14–20
Circular identities, 149–161	equality of, 15
Circular sector:	exponential form of, 186
interior area of, 130	magnitudes, 35
perimeter of, 129–130	operations with, 15–16

a 1 (a )	
Complex numbers (Cont.):	of complementary angle, 157
polar form of, 18–20	of double angle, 153–154
Complex vectors, 17–18	of half angle, 154–155
Composite lenses, 399–400	of negative angle, 150
Compton effect, 408	of supplementary angle, 159
Conditionally convergent infinite series,	periodicity of, 151–152
209	Cotangent:
Conditional probability, 252	definition of, 140, 141
Conductance, AC, 278	graph of, 144, 146
Cone, right circular, 131–132	hyperbolic, see hyperbolic cotangent
Conical solid:	of complementary angle, 159
general, 133–134	of negative angle, 151
right circular, 132, 133	of supplementary angle, 161
Conjunction, 200	periodicity of, 153
Constantan, 462	Coulomb, 263
Constants, table of, 474, 485	Coulomb's Law, 264
Continuity, 6	Critical angle, 396
Continuity principle, 377	Cross multiplication, 27
Continuous random variable, 249–250	Cross product, 79, 92–93, 97, 231
Contradiction, 204	Cube, surface area of, 137
Contraposition, 204	Cubical solid, volume of, 137
Convergent infinite sequence, 206	Curium, 452–453
Convergent infinite series, 208–209, 211	Curl, 233
Concave lens, 398–399	Current:
Concave spherical surface, 391–392	carrying capacity, table of, 477, 520
Convex lens, 396–398	demand, 290
Convex spherical surface, 392, 393	standing-wave ratio, 332–333
Coordinates:	vs charge and time, 265
Cartesian plane, 44–59	vs resistance and power, 266
Cartesian three-space, 67, 73	vs resistance, energy, and time, 266
cylindrical, 67–68, 74	vs voltage and complex impedance,
geometric, 72, 76–78	281–282
$\log - \log, 71 - 72, 76$	vs voltage and power, 266
polar plane, 57–64	vs voltage and reactance, 281
semilog, 69–71, 75	vs voltage, frequency, and capacitance,
spherical, 68–69, 74	281
Copper, 421	vs voltage, frequency, and inductance,
Copper oxides, 462–463	281
Copper sulfides, 462–463	vs voltage, energy, and time, 266
Corresponding angles, 107–108	Cylinder:
Cosecant:	general, 135
definition of, 140, 141	right circular, 134
graph of, 143, 145	Cylindrical coordinates, 67–68, 74
hyperbolic, see hyperbolic cosecant	Cylindrical solid:
of complementary angle, 158	general, 136
of negative angle, 150	right circular, 134
of supplementary angle, 160	
periodicity of, 152	Dalton's Law, 382
Cosine:	DC component, 275
definition of, 140, 141	De Broglie wavelength, 407–408
graph of, 142–143	Decimal expansions, 11
hyperbolic, see hyperbolic cosine	Decimal numbers, 7
of angular sum, 155	Declination, 66, 73
of angular difference, 156	Definite integral, 241

Del operator, 231–232	Diopter of lens, 399
De Moivre's Theorem, 20	Direct current, 263–272
De Morgan's Law:	Direction angles, 81, 82
for conjunction, 203	Direction cosines, 81, 83
for disjunction, 202	Discharging, 265
Density, mass, 374	Discontinuity, 6
Denumerable number sets, 6–11	Discrete random variable, 249–250
Derivative:	Discriminant, 37
definition of, 218–219	Disjoint sets, 4–5
higher-order, 220	Disjunction, 201, 202
of constant, 220	Displacement, average acceleration, and
of cross product, 231	time, 359
of difference of two functions, 220	Displacement ratio, 364
of dot product, 231	Displacement, velocity, and time, 358
of down-ramp wave, 227, 229	Distance addition, 105
of function multiplied by a constant,	Distance notation, 102
220–221	Distance subtraction, 105
of function raised to a power, 222	Distribution:
of product of functions, 221	beta, 256–257
of quotient of functions, 221	binomial, 254–255
of sine wave, 227, 228	chi-square, 257–258
of square wave, 230	exponential, 258
of sum of two functions, 220	gamma, 257
of triangular wave, 227, 229	normal, 255–256
of up-ramp wave, 227, 229	uniform, 256
of vector function, 230–231	Distributivity:
partial, 222–223	of del involving cross product, 232
reciprocal, 221	of del involving dot product, 231–232
second, 220	of del involving dot product, 201 202 of del involving scalar functions, 231
table of, 475, 489	of division over addition, 27
Difference:	of cross product over vector addition,
of powers, 30	96–97
powers of, 30	of dot product over vector addition, 96
Differential equation:	of multiplication over addition, 23
Bernoulli, 248	of multiplication over addition,
definition of, 244	Boolean, 199
Euler, 248	of scalar multiplication over scalar
exact, 248–249	addition, 96
homogeneous, 245	of scalar multiplication over vector
linear, first-order, 244–245	addition, 96
linear, homogeneous, second-order,	Divergence, 233
245–246	Divergence Theorem, 243–244
linear, non-homogeneous, second-order,	Divergent infinite sequence, 206–207
246–248	Divergent infinite series, 209, 211
separation of variables, 245	Domain, 6
Differentiation:	Doppler effect, for acoustic waves, 389–
scalar, 218–230	390
vector, 230–233 Diffraction:	Dot product, 79, 91–92, 97, 231
	Down-ramp wave:
through grating, 402–403	derivative of, 227, 229 indefinite integral of, 237, 239
through slit, 402 Diode tube:	<del>-</del>
	Dubnium, 456
<sup>3</sup> / <sub>2</sub> -power law for, 318 perveance, 318	Dynamic base resistance, 308 Dynamic collector resistance, 309
Del vealice, 910	Dynamic conector resistance, and

Dynamic emitter feedback conductance,	vs power and time, 271
309–310	vs voltage, resistance, and time, 272
Dynamic emitter resistance, 309	Entropy gain, 386
Dynamic resistance, 307	Entropy loss, 386
Dynamic stability factor, 311	Equality of vectors, 85–86
Dysprosium, 437–438	Equations:
	basic, in one variable, 36
E11 4 1 200 001	elementary rules, 36
Eddy-current power loss, 290–291	factored, in one variable, 37
Effective amplitude, 276	graphic solutions of pairs of, 56–57
Efficiency:	simple, 35–38
of machine, 364–365	simultaneous, 38–44
of transformer, 289	Equilateral triangle, 111–113
Einsteinium, 454	Equivalence, logical, 201
Elastic collision, 366	Erbium, 438
Elasticity, modulus of, 375–376	Euler differential equation, 248
Elastic kinetic energy, 372	Europium, 436
Elastic potential energy, 371, 372	Exact differential equation, 248–249
Electron tubes, 318–326	Excluded middle, 201
Elimination of cases, 204	Expectation, 253, 254
Electrical unit conversions, table of, 474,	Exponential distribution, 258
480–482	Exponential functions, 180–186
Electrical wavelength, 329–330	see also common exponential
Electromagnetic field:	see also natural exponential
angular frequency, 327 definition of, 326	Exterior angles:
free-space wavelength, 326–327	negative, 121
frequency vs wavelength, 326	of plane polygon, 121
period, 327	positive, 121
Ellipse:	Even-multiple negation:
equation of, in Cartesian coordinates,	Boolean, 196
54	propositional, 201
equation of, in polar coordinates, 60	
graph of, in Cartesian coordinates, 54–	Factored equations in one variable, 37
55	Factorial, 24, 211–212
graph of, in polar coordinates, 63	Fermium, 454
interior area of, 127	Ferrite, 463
perimeter of, 127	Field-effect transistors, 315–318
Ellipsoidal solid, volume of, 136–137	Filament power demand, 324
EM field, see electromagnetic field	Filter:
Emissivity, 384–385	bandpass, 298-301
Energy:	bandstop, 302–304
AC, 284	highpass, 296–298
apparent, 285	lowpass, 294–296
average translational kinetic, 383	First Law of Thermodynamics, 385
kinetic, 363, 372	Flip-flops, table of, 476, 516
of photon, 407	Fluid flow rate, 376–377
potential, 363, 371, 372	Fluid viscosity, 378
reactive, 285	Fluorine, 414
real, 284–285	Flux density, magnetic, 287
relativistic, 406–407	Force:
vs current, resistance, and time, 272	centripetal, 369–370
vs current, voltage, and time, 272	ratio, 364

Hyperbolic arcsecant:	multiplicative, 21
definition of, 165–166, 169	Imaginary numbers, 13–14
graph of, 167–168	Impedance:
Hyperbolic arcsine:	definition of, 276
definition of, 165–166, 169	transformation, 289–290
graph of, 166	Implication, logical, 201
Hyperbolic arctangent:	Impulse:
definition of, 165–166, 169	angular, 368
graph of, 167	linear, 365
Hyperbolic cosecant:	Indefinite integral:
definition of, 161–162	definition of, 234
graph of, 164	of constant, 235
of negative variable, 171	of constant raised to variable power,
Hyperbolic cosine:	237
definition of, 161–162	of down-ramp wave, 237, 238
graph of, 163	of function multiplied by constant, 236
of difference, 174	of reciprocal, 236
of double value, 172	of reciprocal multiplied by constant,
of half value, 172	236
of negative variable, 170–171	of sine wave, 237, 238
of sum, 173	of square wave, 239
Hyperbolic cotangent:	of sum of functions, 236–237
definition of, 161–162	of triangular wave, 239
graph of, 164–165	of up-ramp wave, 237, 238
of negative variable, 171	of variable, 235–236
Hyperbolic secant:	of variable multiplied by constant, 236
definition of, 161–162	of variable raised to integer power, 237
graph of, 164–165	table of, 475, 490–495
of negative variable, 171	Independent events, 251
Hyperbolic sine:	Indium, 429-430
definition of, 161–162	Indium antimonide, 463
graph of, 162	Inductive reactance, 277
of difference, 173	Inductive susceptance, 278–279
of double value, 171–172	Inequalities, 32
of half value, 172	Inertia, moment of, 367–368
of negative variable, 170–171	Infinite sequence:
of sum, 173	alteration of initial terms, 207
Hyperbolic tangent:	alternating, 205
definition of, 161–162	bounded, 205
graph of, 163–164	boundedness and convergence, 207
of difference, 174	convergent, 206
of double value, 172	divergent, 206–207
of half value, 172–173	negative, 205
of negative variable, 171	nondecreasing, 205–206
of sum, 173	nonincreasing, 206
Hyperbolic identities, 169–174	positive, 205
Hysteresis power loss, 291	term-by-term reciprocal, 207
	uniqueness of limit, 206
Ideal Gas Law, 381–382	Infinite series:
Idempotence:	absolutely convergent, 210
of conjunction, 202	alteration of initial terms, 210
of disjunction, 202	alternating, 208
Identity element:	conditionally convergent, 209
additive, 21	convergent, 208–209, 210, 211

divergent, 209, 211	Kirchhoff's Law:
negative, 208	for DC amperage, 266–267
partial sum, 208	for DC voltage, 268–269
positive, 208	Krypton, 424
uniqueness of sum, 209	
Inflection point, 226–227, 228	Lanthanum, 433–434
Input capacitance, of tube, 321	Laplace transforms, table of, 475, 500
Input power sensitivity, for tube, 326	502
Instantaneous:	Laplacian, 233
acceleration, 360	Latitude, 64–65, 72
amplitude vs phase angle, 276	Lawrencium, 455
velocity, 359	LC bridged T null network, 344–345
Integers, 8–10	Lead, 445–446
Integral:	Lead peroxide, 464
definite, 234–235	Lemniscate:
indefinite, 234–239, 475, 490–495	equation of, 61
line, 241–242	graph of, 65
surface, 242–244	Lens:
Integration:	composite, 399–400
by parts, 235	concave, 398–399
constant of, 234	convex, 396–398
linearity, 235	Linear equation:
scalar, 234–240	point-slope form of, 47–49
vector, 240–244	slope-intercept form of, 44–47
International Morse Code, table of, 478,	Linear differential equation, 245–248
549	Linear impulse, 365
Interpolation:	Linearity of integration, 235
arithmetic, 25	Linear momentum:
geometric, 25–26	conservation of, 365–366
Intersection between curves, angle of,	definition of, 365
224–225	relativistic, 406
Inverse:	Linear thermal expansion, 380
additive, 21, 33	Line integral:
circular functions, 144–149	around closed curve, 242
hyperbolic functions, 165–169	definition of, 241
multiplicative, 21–22	direction of, 241–242
Iodine, 431–432	separation of paths, 242
Ionizing-radiation dose, 410	Lithium, 411
Iridium, 442–443	Local maximum, 225–226
Iron, 420	Local minimum, 225–226
Iron oxides, 464	Logarithms, 174–180
Irrational numbers, 12	see also common logarithm
Isosceles triangle, 111–113	see also natural logarithm
Isotropic substance, 381	Logical equivalence, 201
	Logical implication, 201
Joule, 271	Logic gates, table of, 476, 517
	Log-log coordinates, 71–72, 76
Kinetic energy:	Longitude, 64–65, 72
average translational, 383	Long wire antenna, resonant
definition of, 363	unterminated, 338
elastic, 372	Loss:
elastic collisions and, 366	caused by high standing-wave ratio
of rotation, 369	334–335
Kinetic friction, coefficient of, 361–362	in matched lines, 333–334

Loudness, 389	Molybdenum, 426–427
Lowpass filter:	Moment of inertia, 367–368
constant-k, 294	Momentum:
definition of, 294	angular, 368
series $m$ -derived, $294-295$	collisions and, 366
shunt <i>m</i> -derived, 295–296	elastic, 366
Lutetium, 439–440	linear, 365–366
Lyman series, 408–409	Monel, 465
Lyman series, 100 100	Morse code, International, table of, 478,
Maclaurin series, 214	549
Magnesium, 415	Multiplication:
Magnesium fluoride, 464	by zero, in arithmetic, 24
Magnesium silicate, 464	by zero, Boolean, 198
Magnesium tungstate, 464	Boolean, 195–196
Magnetic flux density, 287	of identical quantities, Boolean, 198
Magnetic permeability, 287	of opposites, Boolean, 199
Magnetic unit conversions, table of, 474,	of photon, 407
482	property, 35
Magnetizing force, 287–288	vector-scalar, 86–89, 90–91, 95–96
Magnetomotive force, 287	Multiplicative identity:
Magnet steel, 464	in arithmetic, 21
Magnification:	Boolean, 198
microscopic, 401–402	Multiplicative inverse, 21–22
telescopic, 400–401	Mutually exclusive events, 251
Manganese, 420	Mutual perpendicularity, 108
Manganese dioxide, 464	Mutual perpendicularity, 100
Manganin, 464	Nabla, 231
Mass:	Natural exponential:
density, 374	definition of, 180
increase, relativistic, 406	exponential of, 184
of atom, 382	graph of, 182
of molecule, 382	of imaginary number, 185
Mathematical symbols, general, table of,	of ratio, 185
476, 506–510	product of, 183
Maxwell bridge, 340–341	product of common and, 184
Mean:	ratio of, 183–184
arithmetic, 25	ratio of common to, 184
geometric, 25	ratio to common, 185
Mean free path, 383	reciprocal of, 183
Measurement error. 259–260	Natural logarithm:
Meitnerium, 458	definition of, 176
Mendelevium, 454–455	graph of, 176–177
Mercuric iodide, 465	in terms of common logarithm, 177
Mercuric oxide, 465	of complex number, 179–180
Mercury, 444	of power, 178
Mercury cadmium telluride, 465	of power of $e$ , 179
Microscopic magnification, 401–402	of product, 177–178
Midpoint principle, 102	of ratio, 178
Miscellaneous unit conversions, table of,	of reciprocal, 179
474, 483–484	of root, 179
Modulus of elasticity, 375–376	Natural numbers, 6–7
Modus ponens, 203	Negation:
Modus tollens, 203	Boolean, 195–196
Molecule, mass of, 382	of product. Boolean. 199

of sum, Boolean, 198	rational, 11
propositional, 200–201	real, 12–13
Negative:	
commutativity, 92–93	Odd multiple negations
infinite sequence, 205	Odd-multiple negation:
infinite series, 208	Boolean, 196
peak amplitude, 275	propositional, 201
powers, 29	Octal numbers, 8
Neodymium, 435	Ohm, 269 Ohmic power loss, 290
Neodymium-YAG, 465	Ohm's Law:
Neodymium/yttrium/aluminum/garnet,	for DC amperage, 265–266
465	for DC amperage, 205–200 for DC resistance, 269
Neon, 414	
Neptunium, 451	for DC voltage, 267–268 One-one function, 5
Newton's First Law, 360	One-to-one correspondence, 6
Newton's Second Law, 360	Onto function, 5–6
Newton's Third Law, 361	Operations, precedence of, 31–32
Nichrome, 465	Orthogonal polynomials, table of, 475,
Nickel, 421	499–500
Nickel/cadmium, 465	Osmium, 442
Nickel hydroxide, 465	Output impedance, source follower, 318
Nickel/iron, 466	Owen bridge, 341–342
Nickel oxide, 466	Oxygen, 413
Nickel silver, 466	onjgon, 113
Niobium, 426	
Nitrogen, 413	Palladium, 428
Nobelium, 455	Parabola:
Noise figure, 306	equation of, 49
Nondecreasing infinite sequence, 205–	graphs of, 49–53
206	Parallelepiped, 138
Nondenumerable number sets, 12–20	Parallelogram:
Nondisjoint events, 251–252	definition of, 113–117
Nonincreasing infinite sequence, 106	diagonals of, 114–115
Nonstandard form of vector, 83–85	interior area of, 122–123
Normal distribution, 255–256	perimeter of, 122
Normal to curve at a point, 223–114	Parallel principle, 108
Null networks:	Partial derivative:
definition of, 344	of multivariable function, 222–223
LC bridged T, 344–345	of two-variable function, 222
RC bridged T, 345	Partial sum, 208
RC parallel T, 345–346	Pascal's Principle, 376
Number conversion, table of, 476, 511–516	Paschen series, 409 Peak amplitude, 275
Numbers:	Peak-to-peak amplitude, 276
binary, 8	Pendulum, 374
complex, 14–20	Period:
decimal, 7	definition of, 273
hexadecimal, 8	of electromagnetic field, 327
imaginary, 13–14	of oscillation, 373, 374
integers, 8–10	Permeability:
irrational, 12	definition of, 287
natural, 6–7	table of, 477, 421
octal, 8	Perpendicular bisector, 103–104
prime, 29	Perpendicularity, 103, 104, 108

Perveance:	vs current and voltage, 271
diode tube, 318	vs energy and time, 270
triode tube, 318, 319	Power loss:
Phase, 273	eddy-current, 290–291
Phase angle:	hysteresis, 291
RC, 278	ohmic, 290
RL, 277	total, in inductor or winding, 291–292
vs time and frequency, 273	total, in transformer, 291
vs time and period, 274	Power-of–10 notation, 190–193
Phonetic alphabet, table of, 478, 550	plain-text exponents, 191–192
Phosphorus, 416	rounding, 193–194
Photon:	rules for use, 192–193
energy, 407	significant figures, 194–195
	"times sign," 191
momentum, 407	
Plane polygon:	truncation, 193
sum of exterior angles, 121	Power series, 213
sum of interior angles, 119–120	Powers:
Plate amplification factor, 320	difference of, 30
Plate-cathode voltage, DC, 322	negative, 29
Plate current vs perveance in triode, 319	of difference, 30
Plate efficiency, 325	of negative reals, 34
Plate input power, DC, 325	of positive reals, 34
Plate power dissipation, 325	of signs, 26
Plate resistance:	of sum, 30
DC internal, 319	product of, 30
required external, 323	quotient of, 30
Platinum, 443	rational-number, 29
Platinum/tellurium, 466	sum of, 29
Plutonium, 451–452	Praseodymium, 434
Point-point triangle, 109	Precedence of operations, 31–32
Point-slope form of linear equation, 47–	Prefix multipliers, 473, 478
49	Pressure:
Poiseuille's Law for fluids, 379	definition of, 375
Polar plane, 57–64, 81–83	hydrostatic, 376
Polar vs. Cartesian coordinates, 58–59	Primary circular functions, 139–140
Polonium, 446–447	Prime factors, 29
Positive infinite sequence, 205	Prime meridian, 65
Positive infinite series, 208	Prime numbers, 29
Positive integer roots, 24	Principle of $n$ points, 102
Potassium, 417–418	Prism, rectangular, 137–138
Potassium chloride, 466	Probability:
Potassium cyanide, 466	combinations, 252–253
Potassium hydroxide, 466	complementary events, 251
Potential energy:	conditional, 252
definition of, 363	definition of, 249
elastic, 371, 372	expectation, 253
Power:	independent events, 251
AC, 283	mutually exclusive events, 251
apparent, 284	nondisjoint events, 251–252
on rotating object, 369	permutations, 252
radiated by surface, 385	tree diagrams, 252–253
reactive, 284	variance, 253–254
real, 283–284	with continuous random variable, 249-
vs current and resistance, 271	250

with discrete random variable, 249	Range:
Product:	of function, 6
added to a quantity, Boolean, 200	Rational-number powers, 29
of powers, 30	Rational numbers, 11
of quotients, 28	RC bridged T null network, 345
of signs, 26	RC parallel T null network, 345–346
of sums, 27	Reactance:
quantity added to, 200	capacitive, 277–278
Promethium, 435	inductive, 277
Proof by cases, 203	Real numbers, 12–13
Proper subsets, 4	Reciprocal:
Propositional logic, 200–204	derivatives, 221
Protactinium, 450	of negative reals, 33
Protoactinium, 450	of quotient, 28
Proustite, 467	of positive reals, 33
Pseudorandom numbers, 258–259	of product, 28
Pyramid:	of reciprocal, 27
volume of, 130–131	Rectangle:
Pythagoras, Theorem of, 118–119	definition of, 115–116
Pythagorean Theorem:	interior area of, 124
for hyperbolic cotangent and cosecant,	perimeter of, 124
170	Rectangle diagonals, 116
for hyperbolic secant and tangent, 170	Rectification efficiency, 306–307
for hyperbolic sine and cosine, 170	References, suggested additional, 553
for secant and tangent, 150	Reflection:
for sine and cosine, 149	from concave spherical surface, 391-
for right triangle, 118–119	392
	from convex spherical surface, 392,
Q signals, table of, 477, 538–540	393
Quadratic formula, 37	from flat surface, 390–391
Quadrature, unit imaginary, 27	Reflection coefficient:
Quadrilateral, sum of interior angles,	vs load resistance, 333
119	vs SWR, 333
Quantum numbers:	Refraction:
orbital, 409	through concave lens, 398–399
principal, 409	through convex lens, 396–398
Quarter-wave cavity, 292	Refractive index:
Quarter-wave transmission line, 293	absolute, 392–393
Quotient:	relative, 393–394
of powers, 30	Regular polygon:
of products, 28	interior area of, 125
of quotients, 28	interior area of, around circle, 129
of signs, 26	interior area of, in circle, 128
or signs, 20	perimeter of, 125–126
	perimeter of, around circle, 128–129
Radiation resistance, 335	perimeter of, in circle, 127–128
Radioactive decay, 410	Relative refractive index, 393–394
Radio spectrum, table of, 477, 522	Relativistic:
Radium, 448–449	addition of speeds, 403–404
Radon, 447–448	dilation of time, 404–405
Ramp wave, 216–217	energy, 406–407
Random variable:	linear momentum, 406
continuous, 249–240	mass increase, 406
discrete, 249	spatial contraction, 405–406

Reluctance:	DC internal, 319
definition of, 286	dynamic internal, 320
in parallel, 286–287	required external, 323
in series, 286	Screen voltage, DC, 322–323
of a magnetic core, 286	Seaborgium, 456–457
Resistance:	Secant:
vs current and power, 269	definition of, 140, 141
vs current, energy, and time, 270	graph of, 143, 145
vs voltage and power, 270	hyperbolic, see hyperbolic secant
vs voltage, energy, and time, 270	of complementary angle, 158–159
Resistance parameters:	of negative angle, 151
common base, 311–312	of supplementary angle, 160–161
common collector, 312–313	periodicity of, 153
common emitter, 312	Secondary circular functions, 140
Resistivity, table of, 477, 521	Second derivative, 220
Resonance, 387–388	Second Law of Thermodynamics, 386
Resonant frequency:	Selenium, 423
half-wave cavity, 292–293	Semiconductor diodes, 306–308
half-wave transmission line, 293–294	Semilog coordinates:
LC, 292	<i>x</i> -linear, 69–70, 75
	<i>y</i> -linear, 70–71, 75
quarter-wave cavity, 292	Separation of variables, 245
quarter-wave transmission line, 293 Reynolds number for fluids, 378–379	Sequences, 204–207
RF transmission lines, 327–335	Series, 208–218
Rhenium, 441–442	arithmetic, 212
Rhodium, 428 Rhombus:	arithmetic-geometric, 213 Fourier, 215–219
definition of, 117	geometric, 212–213
interior area of, 123	harmonic, 213
perimeter of, 123	Maclaurin, 214
Rhombus diagonals, 117	power, 213
Right ascension, 66, 73	Taylor, 214
Right-triangle model, of circular	Sets, 3
functions, 141	cardinality, 5
RC phase angle, 278	intersection, 4
RL phase angle, 277	union, 4
Root-mean-square (rms) speed, 383	Shear modulus, 378
Roots, positive integer, 24	Shear rate, 378
Rounding, 193–194	Shear strain, 378
Rubidium, 424	Shear stress, 377
Ruthenium, 427–428	SHM, see simple harmonic motion
Rutherfordium, 456	Side-angle-side triangles, 109–110
C : 40° 40°	Side-side triangles, 109
Samarium, 435–436	Signal output power, from tube, 325
Scalar differentiation, 218–230	Signal-plus-noise-to-noise ratio, 305–306
Scandium, 418	Signal-to-noise ratio, 305
Schematic symbols, table of, 477, 523–535	Significant figures, 194–195 Signs:
Schering bridge, 341–342	power of, 26
Scientific notation, 189–195	product of, 26
Screen amplification factor, 320	quotient of, 26
Screen current, 323	Silica, 467
Screen power, DC, 325	Silicon, 416
Screen resistance:	Silicon carbide, 467

Silicon dioxide, 467	Square:
Silicon oxides, 467	interior area of, 124–125
Silicon steel, 467	perimeter of, 124
Silver, 428–429	Square wave:
Silver solder, 467	definition of, 216
Simple equations, 35–38	derivative of, 230
Simple harmonic motion (SHM):	indefinite integral of, 239
definition of, 371	Standard deviation:
energy in, 372	definition of, 255
instantaneous acceleration in, 373-374	of binomial distribution, 255
instantaneous speed in, 373	Standard form of vector, 83-85
period of oscillation in, 373	Standard International unit conversions,
Simultaneous equations, 38–44	table of, 473, 479–480
$2\times2$ addition method, $40-41$	Standard temperature and pressure
$2 \times 2$ general equations, $42-44$	(STP), 381
$2\times2$ substitution method, $38-40$	Standing-wave ratio (SWR):
existence of solutions, 38	current, 332–333
$n \times n$ sets of linear equations, 41	definition of, 332
Sine:	loss caused by high, 334-335
definition of, 140, 141	reflection coefficient vs, 333
graph of, 142	voltage, 332–333
hyperbolic, see hyperbolic sine	Static forward current transfer ratio, 308
of angular difference, 156	Static friction, coefficient of, 361
of angular sum, 155	Static resistance, 307
of complementary angle, 157	Steel, 468
of double angle, 153	Stokes' Theorem, 243–244
of half angle, 154	STP, see standard temperature and
of negative angle, 150	pressure
of supplementary angle, 159	Strain:
periodicity of, 151	definition of, 375
Sine wave:	shear, 378
derivative of, 227, 228	Stress:
indefinite integral of, 237, 238	definition of, 375
Slope-intercept form of linear equation,	shear, 377
44-47	Strontium, 425
Snell's Law, 394–396	Subscripts, 189
Sodium, 414–415	Subsets, 4
Sodium iodide, 467	Suggested additional references, 553
Sodium silicate, 468	Sulfur, 416–417
Solder data, table of, 477, 522	Sulfur hexafluoride, 468
Source follower, 317	Sulfuric acid, 468
Spatial contraction, relativistic, 405–406	Sum:
Specific gravity:	of powers, 29
for gas, 375	of quotients, 28
for liquid, 374	powers of, 30
for solid, 374	product of, 27
Specific heat capacity, 383–384	Superscripts, 190
Speeds, addition of, relativistic, 403–404	Supply voltage, required DC, for tube,
Sphere, surface area of, 136	321–322
Spherical coordinates, 68–69, 74	Surface integral, 242–244
Spherical solid, surface area of, 136	Susceptance:
Spiral:	capacitive, 279–280
equation of, 63	inductive, 278–279
graph of, 70	SWR, see standing-wave ratio

Tangent:	Toroidal solid, 139
definition of, 140, 141	Torque:
graph of, 143, 144	definition of, 362
hyperbolic, see hyperbolic tangent	vs angular acceleration, 368
of angular difference, 156–157	Torricelli's Law for fluids, 379–380
of angular sum, 156	Torus, 139
of complementary angle, 157–158	Transconductance, of tube, 320
of double angle, 154	Transformer:
of half angle, 155	efficiency, 288–289
of negative angle, 150	impedance transformation, 289-290
of supplementary angle, 160	PS turns ratio, 289
periodicity of, 152	SP turns ratio, 289
to curve at a point, 223	voltage transformation, 289
Tantalum, 440–441	Transitivity:
Tantalum nitride, 468	in algebra, 32–33
Taylor series, 214	of equivalence, 204
Technetium, 427	of implication, 204
Telescopic magnification, 400–401	Transmission lines, RF, 327–335
Tellurium, 431	Trapezoid:
Ten-code signals:	interior area of, 125
in Citizens Radio Service, table of, 478,	perimeter of, 125
541–543	within triangle, 117
in law enforcement, table of, 478, 543-	median of, 117–118
548	Tree diagrams, 252–253
Terbium, 437	Triangle:
Thallium, 445	angle-angle-angle, 110–111
Thallium oxysulfide, 468	angle-side-angle, 110
Theorem of Pythagoras, 118–119	equilateral, 111–113
Thermal expansion:	interior angles, sum of, 118
area, 380	interior area of, 122
linear, 380	isosceles, 111–113
volume, 380–381	perimeter of, 122
Thermal noise power, 305	point-point, 109
Thermal noise voltage, 305	right, 118–119
Thermodynamics:	side-angle-side, 109–110
First Law of, 385	side-side-side, 109
Second Law of, 386	Triangular wave:
Thorium, 449–450	definition of, 217, 218
Thorium oxide, 468	derivative of, 227, 229
Three-leafed rose:	indefinite integral of, 239
equation of, 62	Truncation, 193
graphs of, 66, 67	Tungsten, 441
Three-point principle, 101–102	Turns ratio, 289
Threshold of audibility, 389	TV broadcast channels:
Thulium, 439	UHF, table of, 477, 536–537
Time conversion, table of, 478, 551	VHF, table of, 477, 536
Time dilation, relativistic 404–405	Twin Paradox, 405
Tin, 430	Two-point principle, 101, 102
Tin/lead, 468	Two-wire line, characteristic impedance
Tin oxide, 469	of, 328
Titanium, 419	UHF TV broadcast channels, table of,
Titanium dioxide, 469	477, 536–537

Uniform distribution, 256	velocity, 351
Unit circle, 140	volume, 351
Unit conversions, electrical, table of, 474,	Universal Gravitation, Law of, 361
480-482	Unnilenium, 458
Unit conversions, magnetic, table of, 474,	Unnilhexium, 456–457
482	Unniloctium, 457
Unit conversions, miscellaneous, table of,	Unnilquadium, 456
474, 483–484	Unnilpentium, 456
Unit conversions, Standard	Unnilseptium, 457
International, table of, 473, 479–480	Ununbium, 459
Unit imaginary quadrature, 27	Ununhexium, 460
Units:	Ununnillium, 458
absolute-value impedance, 356	Ununoctium, 460
acceleration, 352	Ununquadium, 459
angular acceleration, 352	Unununium, 458–459
angular velocity, 352	Up-ramp wave:
area, 351	derivative of, 227, 229
capacitance, 355	indefinite integral of, 237, 238
charge-carrier mobility, 357	Uranium, 450–451
complex impedance, 355–356	
conductance, 353–354	Vanadium 410
conductivity, 354	Vanadium, 419
displacement, 349	Variance, 253–254 Vectors:
electric charge quantity, 352	
electric current, 350	addition, associativity of, 93–95 algebra of, 78–97
electric field strength, 356	complex, 17–18
electric susceptibility, 357	cross product of, 79, 92–93, 97
electromagnetic field strength, 357	dot product of, 79, 91–92, 96, 97
electromotive force, 353	equality of, 85–86
energy, 353	in the polar plane, 79–81
force, 352	in the xy-plane, 78–79
frequency, 354–355	in xyz-space, 81–83
inductance, 355	nonstandard form of, 83–85
luminous intensity, 350	standard form of, 83–85
magnetic field intensity, 358	sum of, 79
magnetic flux, 357	Vector-scalar multiplication, 86–89, 90–
magnetic flux density, 357	91, 95–96
magnetic pole strength, 358	Velocity, instantaneous, 359
magnetomotive force, 358	Velocity factor:
mass, 349–350	definition of, 328
material quantity, 350	of transmission lines, table, 329
period, 354	Vertical angles, 106
permittivity, 357	VHF TV broadcast channels, table of,
plane angular measure, 351	477, 536
power, 354	Viscosity, fluid, 378
reactance, 355	Voltage:
resistance, 353	AC, 282
resistivity, 353	amplification, for tube, 324
solid angular measure, 351	gain, for tube, 324
temperature, 350	induced by motion of conductor, 288
time, 350	induced by variable magnetic flux, 288
unit electric charge, 352	standing-wave ratio, 332–333

78–79
81–83
um/garnet, 469 rnet, 469
r, 24
23
169
licate, 469 rconium silicate, 469
lfide, 469
470
, 110
26
. •
mpedance of, 331
318
319
331 antenna, 336–33 itenna, 336 318

#### ABOUT THE AUTHOR

**Stan Gibilisco** is one of McGraw-Hill's most versatile, prolific, and best-selling authors. His clear, friendly, easy-to-read writing style makes his electronics titles accessible to a wide audience, and his background in mathematics and research makes him an ideal handbook editor. He is the author of *The TAB Encyclopedia of Electronics for Technicians and Hobbyists, Teach Yourself Electricity and Electronics*, and *The Illustrated Dictionary of Electronics*.

Booklist named his McGraw-Hill Encyclopedia of Personal Computing one of the "Best References of 1996."