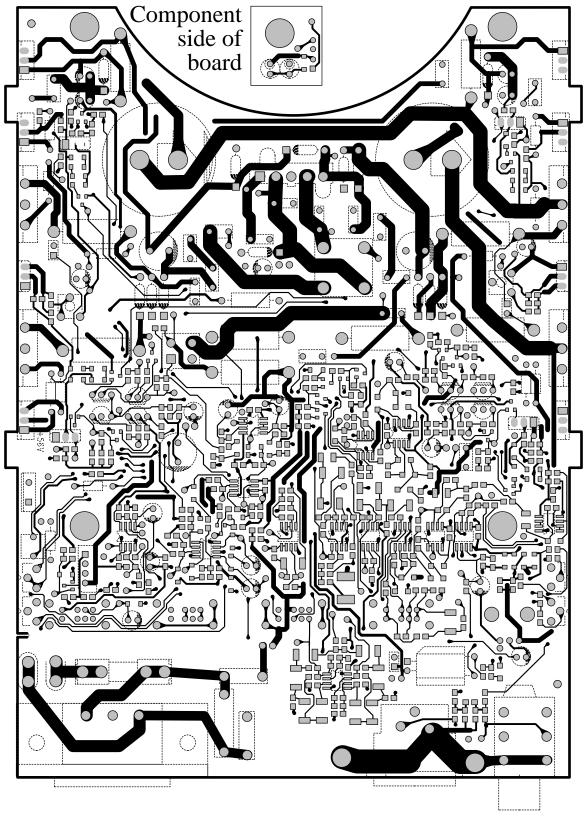


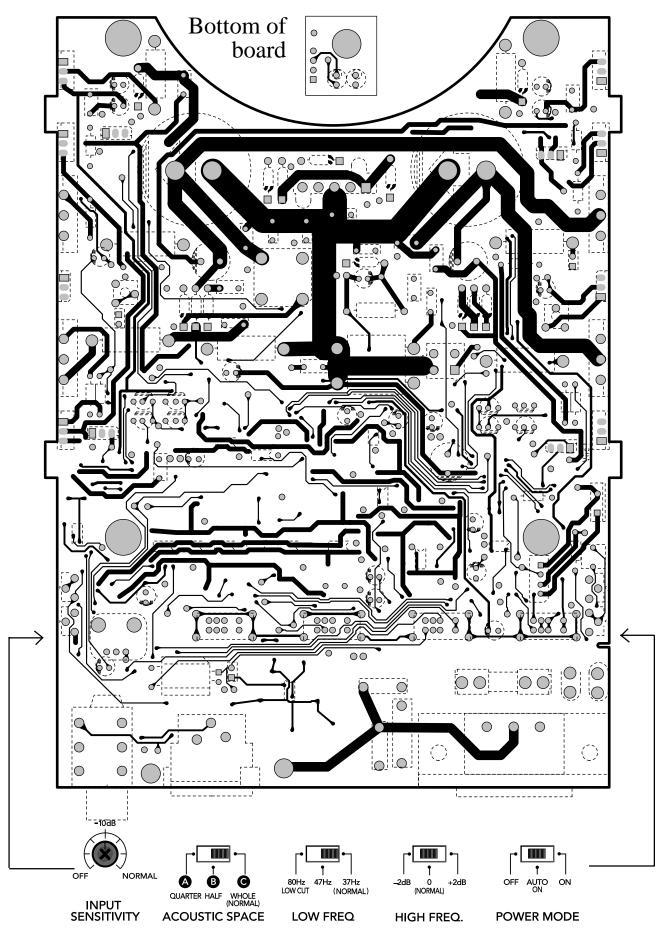
HR824 BOARD REV A

HR824 SERVICE MANUAL MAAGEKTE



MAGENEE. HR824 SERVICE MANUAL

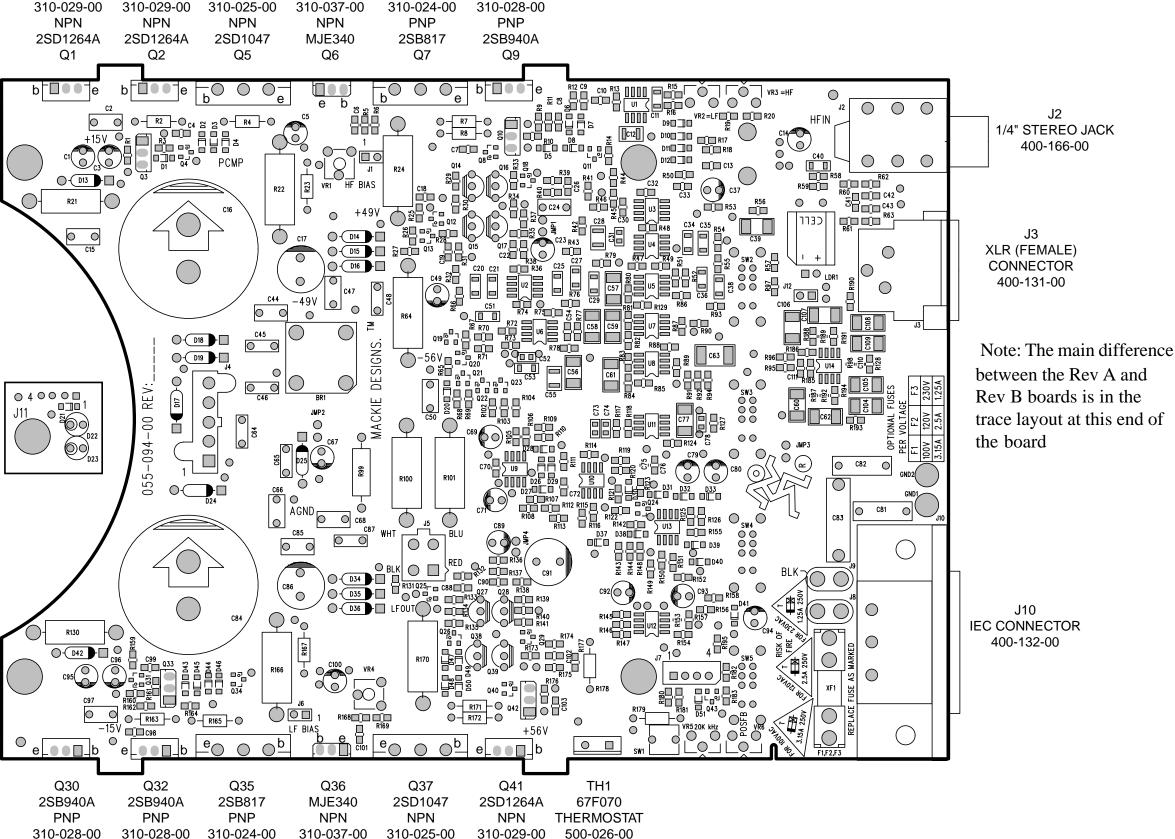




A-4

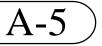
HR824 BOARD REV A

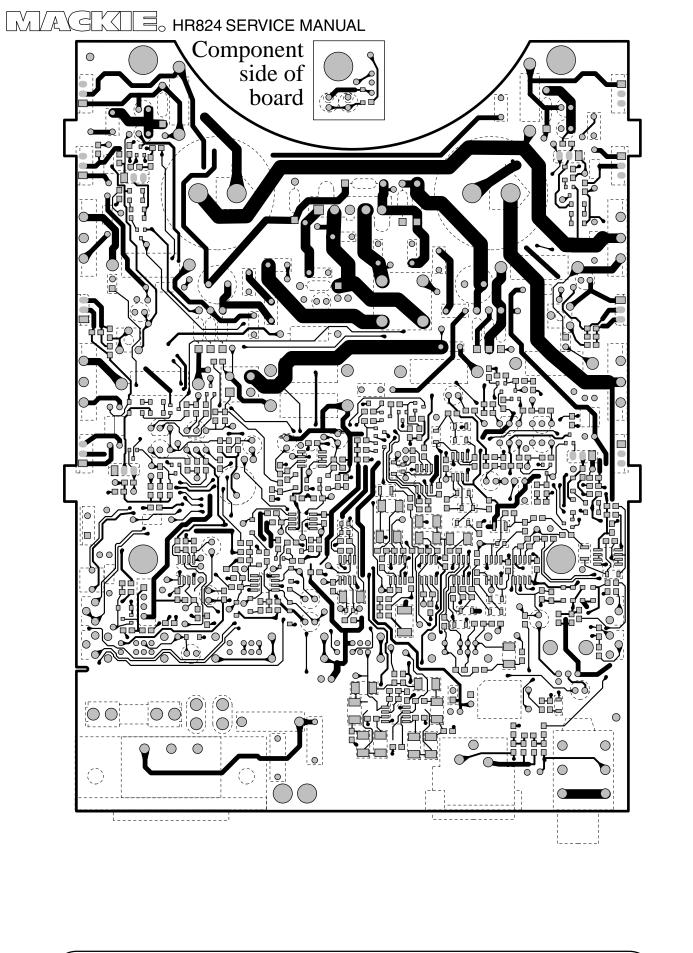
©1998, ©1999 Mackie Designs Inc. All Rights Reserved




HR824 BOARD REV B, Oct 98

HR824 SERVICE MANUAL MARCH



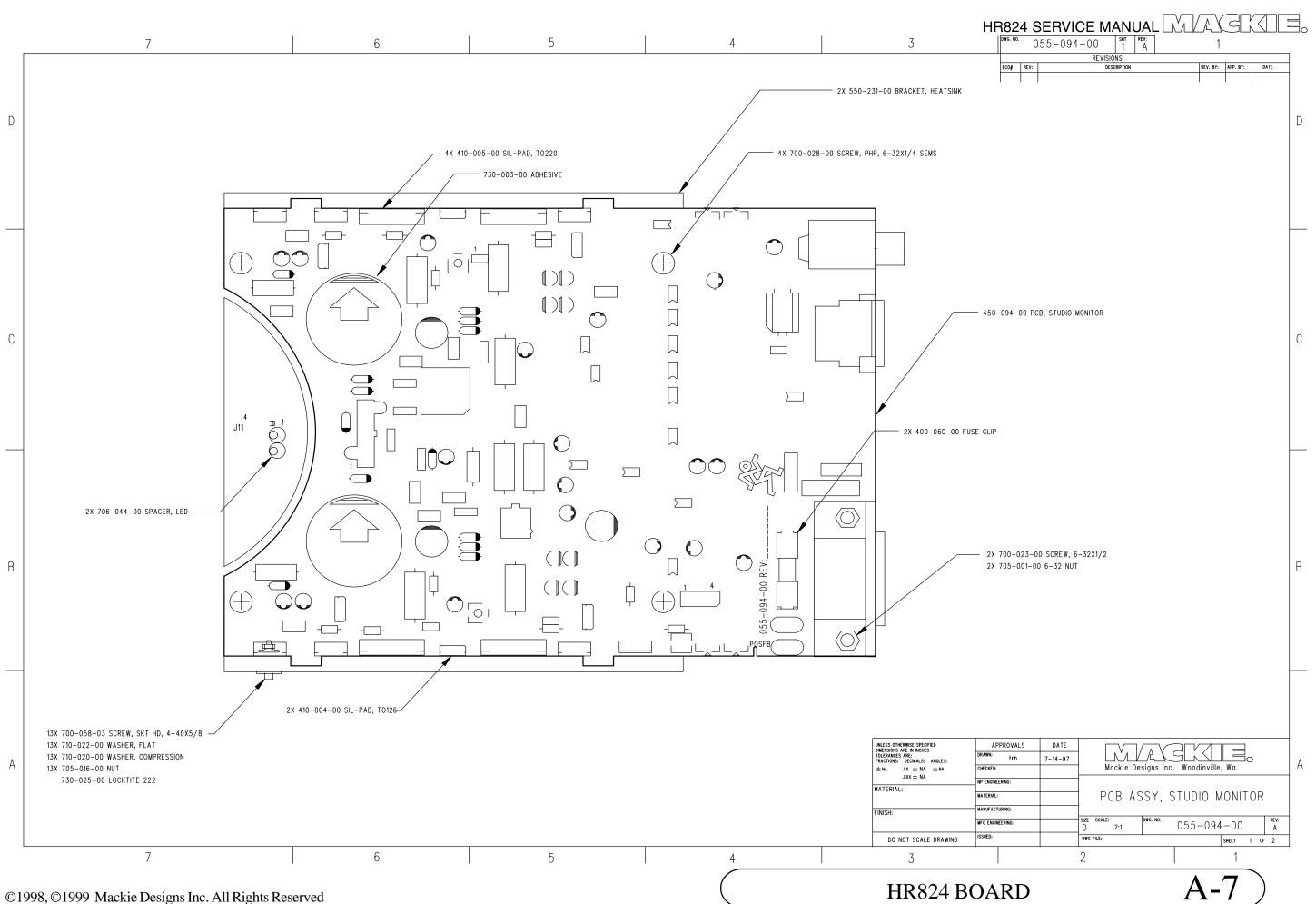


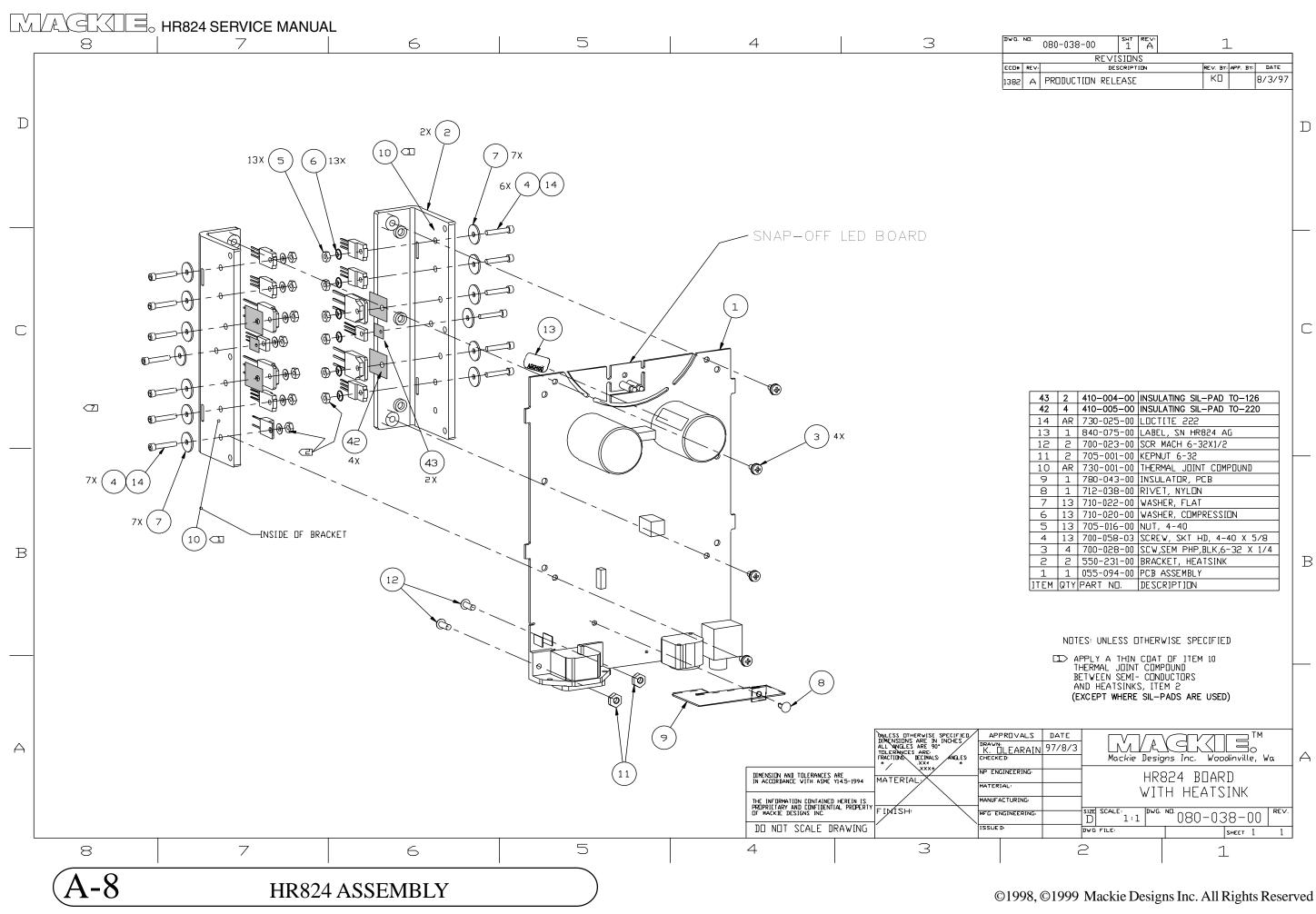


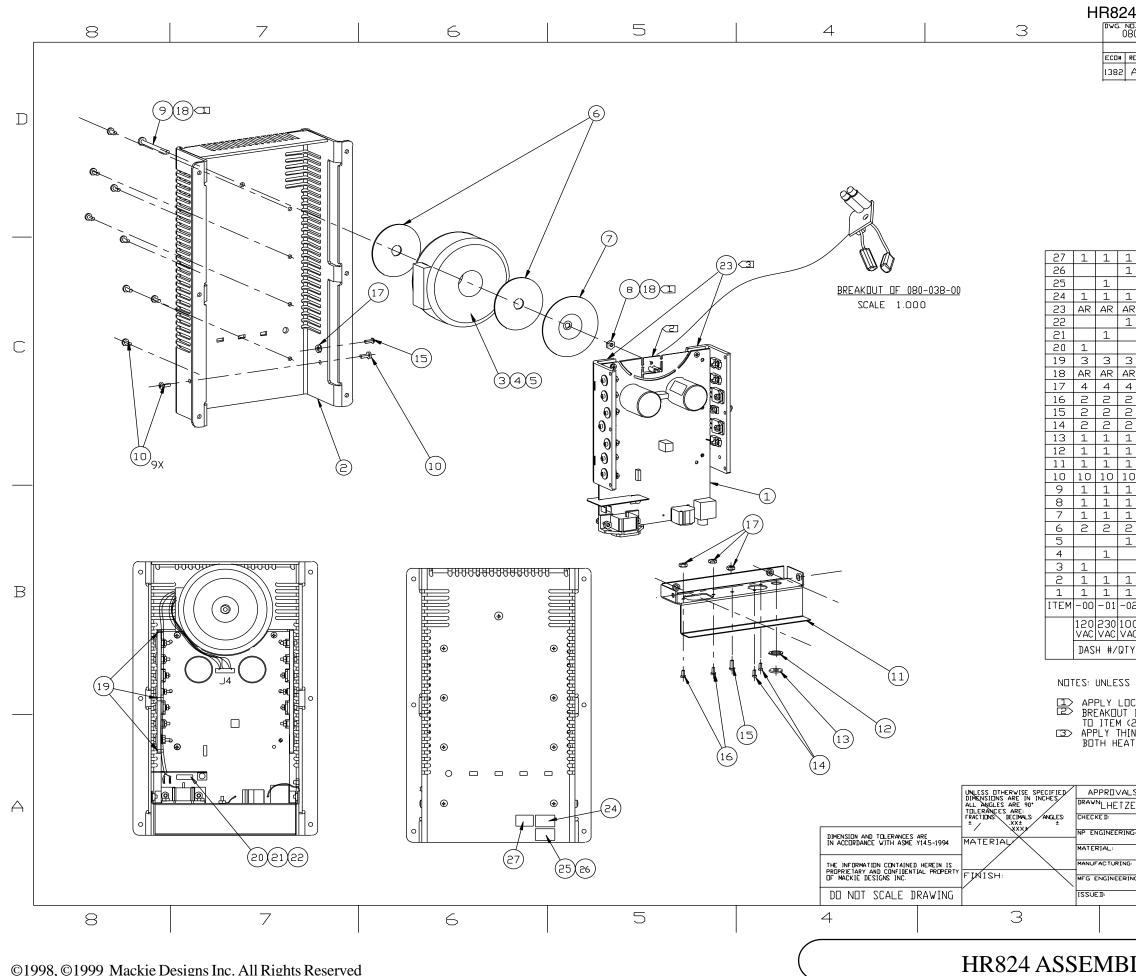


HR824 BOARD REV B Oct 98

©1998, ©1999 Mackie Designs Inc. All Rights Reserved

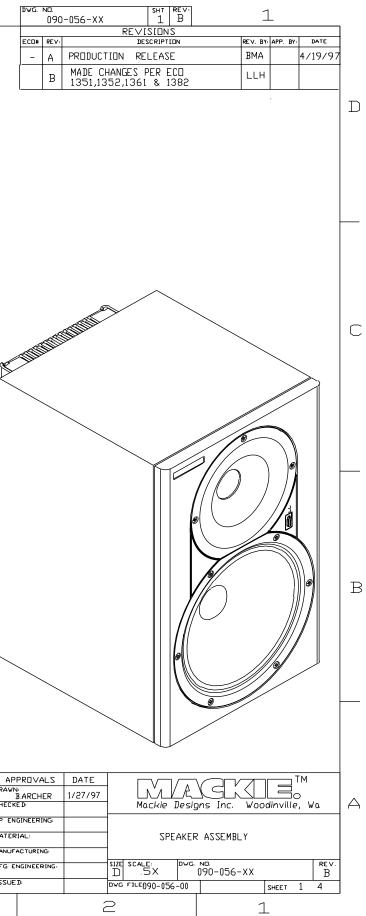




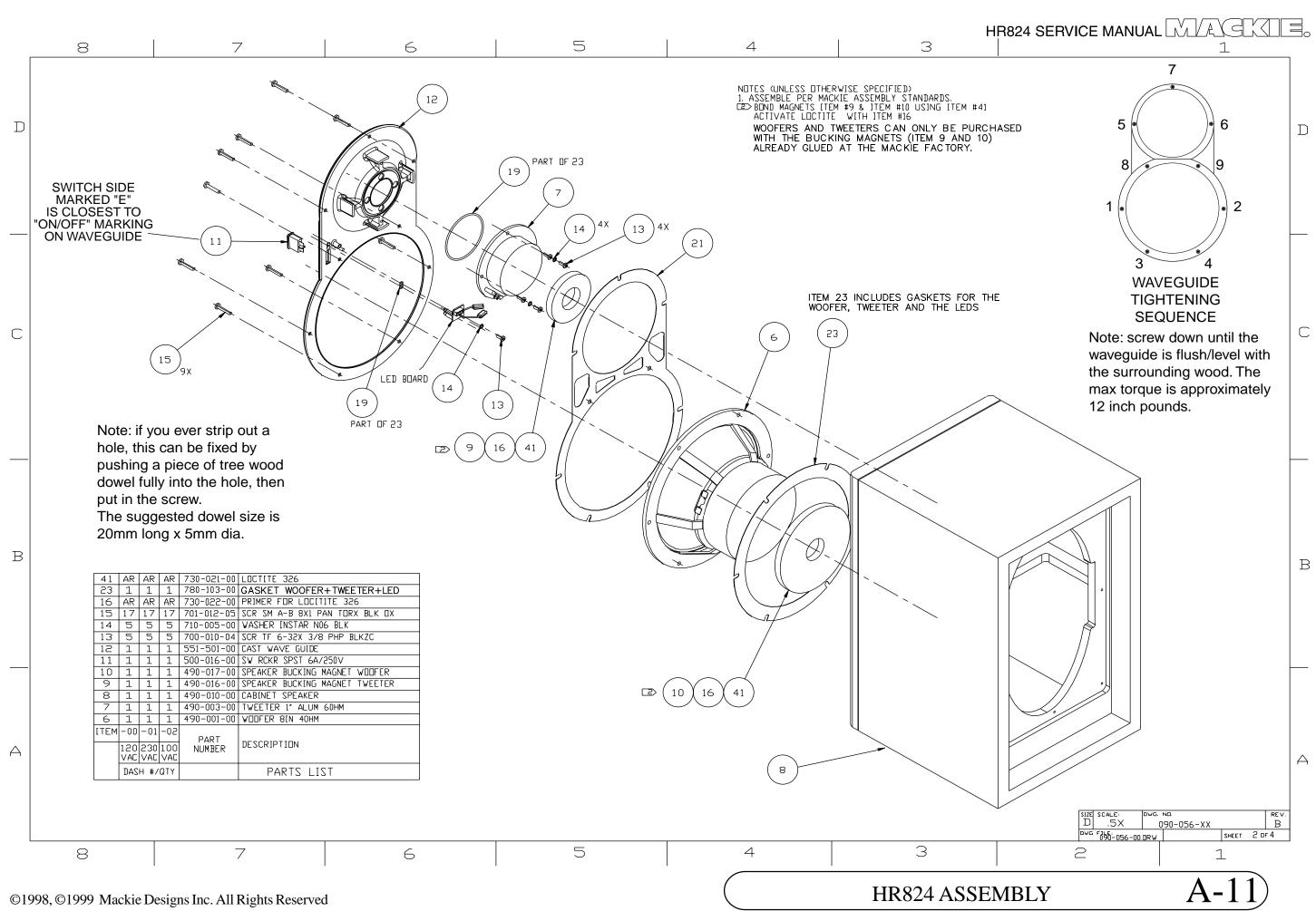


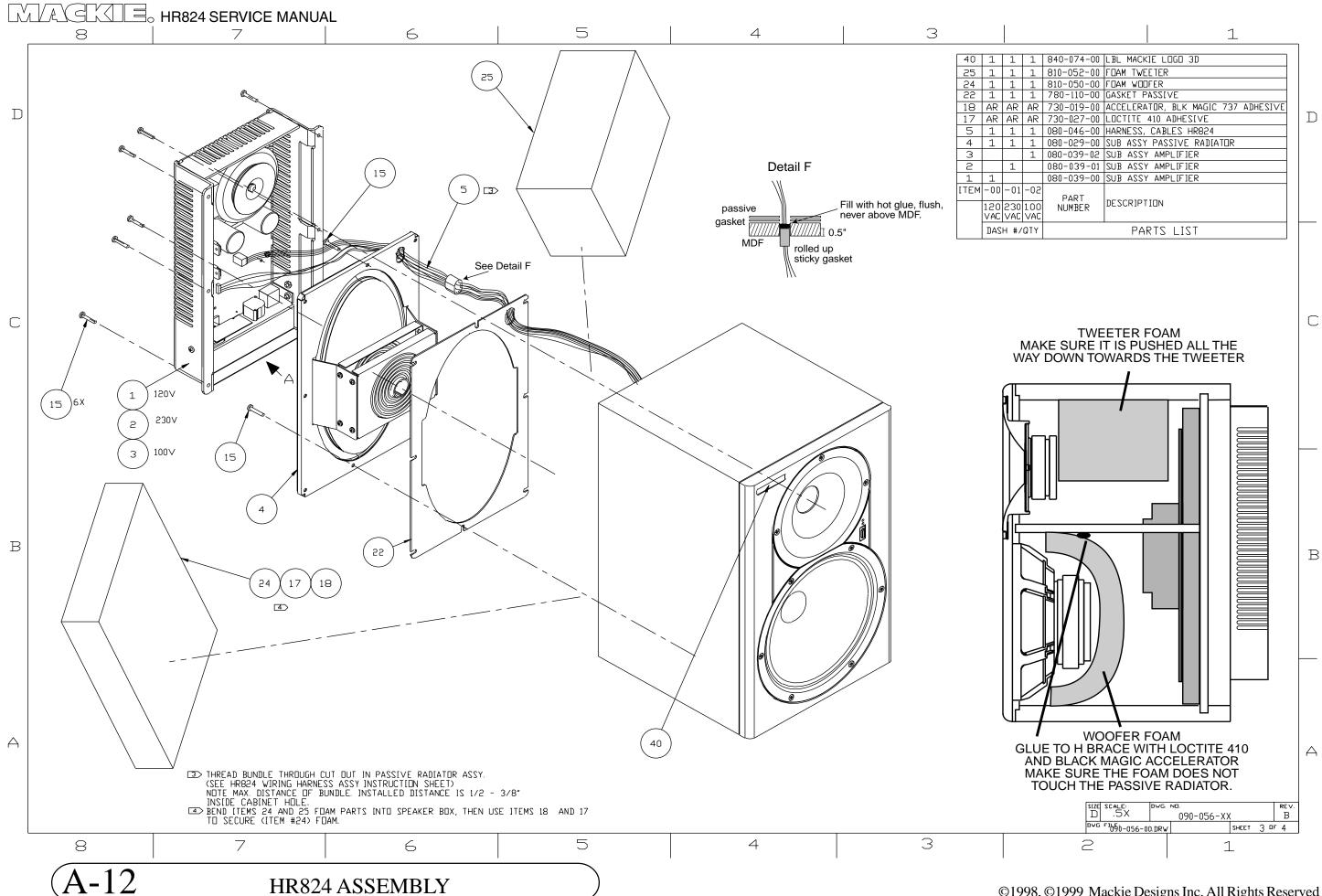
4	SERVIC		MLAY						
10. 80 -	-039-XX	SHT REV: 1 A	1	_					
REV	:	REVISIONS Description	REV. BY:	APP. BY:	DATE				
Α	PRODUCTION	I RELEASE	LLH						
						F			
						D			
	840-075-00	LABEL -SN HR824	AG						
L	840-077-00	LABEL -100∨ 50/	′60HZ 100₩						
,	840-076-00	LABEL -230∨ 50/ LABEL DATE CODE							
R	730-001-00		-						
L	510-026-00								
-	510-025-00					С			
3	740-001-00	TYRAP 3-1/4L							
R 1	730-016-00								
2	700-030-04		8 PHP BLKZ	2					
2	700-031-02								
2 _ L	700-055-00	SCR MCH 4-24X3/ NUT SLOT NCKL (
L	710-019-00								
	550-230-00								
D L	700-005-00 700-052-00								
L	705-011-00	NUT LOCK 10-32							
L 2	550-248-00 780-107-00				(R)				
- L	600-019-02								
_	600-019-01								
L	550-228-00	XFMR HR824 120V SMTL REAR COVER							
L	080-038-00	BOARD W/ HEATS	INK .			В			
20	PART	DESCRIPTION							
00 40	NUMBER								
Y		PARTS L	IST						
	THERWISE SF	PECIFIED							
		TO ITEM (9) ANI							
BDARD (INCLUDING HALF CIRCLE), BEFORE INSTALLING (2), USE LED ON 090-056-XX									
	UDAT DE LIE INKS.	M (26) TO ENTIRE	RTIINW TH						
_S	DATE				M				
ΈL	8/10/97	Mackie Designs	Inc. Vood	C linville	, Wa	А			
IG:	+								
	+	AMPLIFIER	SUBASSY	- HR	324				
3/		SCALE: DWG. NO			RE V.				
ING :		1:2	080-039-	ХХ	A				
	סענ	5 FILE:	:	SHEET	1 1				
	2		1						
			A						
T	Y		A -	9)				
-	/ 1			_	ノ				

			6	5	4	3
D 	1. ASSEME DIND ACTIV THREA (SEE I NDTE INSIDI BEND TD SE SEE P	NLESS DTHERWISE SPECIFIED) BLE PER MACKIE ASSEMBLY STANDARDS. MAGENETS ITEM #9 & ITEM #10 USING ITEM #41 'ATE LDCTITE WITH ITEM #16 D BUNDLE THRDUGH CUT DUT IN PASSIVATE RADIATD HR824 WIRING HARNESS ASSY INSTRUCTION SHEET) MAX. DISTANCE DF BUNDLE. INSTALLED DISTANCE IS E CABINET HDLE. ITEMS 24 AND 25 FDAM PARTS INTO SPEAKER BDX, ECURE (ITEM #24) FDAM. ECURE (ITEM #24) FDAM. ARTS LIST FDR APPROPRIATE FUSE AND TRANSFORME BDARD FRDM 080-038-00 AFTER 080-039-00				
C	$\begin{array}{c ccccccccccccccccccccccccccccccccccc$	730-021-00 L0CTITE 326 840-074-00 LBL MACKIE L0GD 3D 640-002-02 LINECORD (100V) 640-002-01 LINECORD (230V) 640-001-00 LINECORD (120V) 790-002-00 12 X 18 POLY BAG FOR MANUAL 840-035-00 PACK SLIP POCKET- KORG 830-021-00 BIRTH CERTIFICATE 830-017-00 CARD REG, & WARR - HR SERIES 820-063-00 DWNERS MANUAL, ENGLISH, DOMESTIC 810-060-00 INST COLLAR 2 810-059-00 INST COLLAR 810-058-00 INST CORNER 800-068-00 BDX SHIP DUTER	2 2 2 2 2 2 2 2 2 2 2 2 2 2			
B	26 1 1 1 25 1 1 1 1 24 1 1 1 1 23 1 1 1 1 22 1 1 1 1 21 1 1 1 1 20 3 3 3 3 19 4 4 4 4 18 AR AR AR AR 16 AR AR AR AR 15 17 17 17 17 14 5 5 5 5 12 1 1 1 1 11 1 1 1 1 1 10 1 1 1 1 1 1	BOD-067-00 BEX SHIP INNER 790-019-00 PDLY FDAM 28" B10-052-00 FDAM TWEETER B10-050-00 FDAM WDDFER 780-103-00 GASKET WDDFER 780-110-00 GASKET PASSIVE 780-102-00 GASKET WAVE GUIDE 740-001-00 TYRAP 3-1/4L 750-002-00 BUMPDN FLT RND BLK, 14H 730-019-00 ACCELERATOR, BLK MAGIC 737 ADHESIV 730-027-00 LOCTITE 410 ADHESIVE 730-027-00 PRIMER FOR LOCITITE 326 701-012-05 SCR SM A-B 8X1 PAN TORX BLK DX 710-005-00 WASHER INSTAR N06 BLK 700-010-04 SCR TF 6-32X 3/8 PHP BLKZC 551-501-00 CAST WAVE GUIDE 500-016-00 SW RCKR SPST 6A/250V 490-017-00 SPEAKER BUCKING MAGNET WDDFER	NS NS 3 3 3 2 3 2 3 2 3 2 3 2 4 NS ٤ 3 2			
A	$\begin{array}{c ccccccccccccccccccccccccccccccccccc$	490-010-00 CABINET SPEARER BOCKING MADRET FWEETER 490-010-00 CABINET SPEAKER 490-001-00 VEETER 1" ALUM 60HM 00000 490-001-00 VDDFER 8IN 40HM 0000-046-00 HARNESS, CABLES HR824 0000-029-00 SUB ASSY PASSIVE RADIATOR 0000-039-02 SUB ASSY AMPLIFIER 000-039-01 SUB ASSY AMPLIFIER 000-039-00 000-039-00 SUB ASSY AMPLIFIER 000-039-00 000-039-00 000-039-00 000-039-00 000-039-00 000-039-00 000-039-00 000-039-00 000-039-00 000-039-00	2 2 3 3 3 3 3 3 5HEET	5	DIMENSION AND TOLERANCES IN ACCORDANCE WITH ASME THE INFORMATION CONTAINED PROPRIETARY AND CONTINENT OF MACKIE DESIGNS INC. DO NOT SCALE D 4	HEREIN IS IAL PROPERTY FINISH: MFG ENG



©1998, ©1999 Mackie Designs Inc. All Rights Reserved





©1998, ©1999 Mackie Designs Inc. All Rights Reserved

